This Prospectus Supplement together with the short form base shelf prospectus dated July 9, 2020, to which it relates, as amended or supplemented (the "Prospectus"), and each document incorporated by reference in the Prospectus constitutes a public offering of securities only in the jurisdictions where they may be lawfully offered for sale and therein only by persons permitted to sell such securities. No securities commission or similar regulatory authority has in any way passed upon the merits of securities offered hereunder and any representation to the contrary is an offence. The Note Securities to be issued hereunder have not been, and will not be, registered under the United States Securities Act of 1933, as amended and, subject to certain exemptions, may not be offered, sold or delivered, directly or indirectly, in the United States of America to or for the account or benefit of U.S. persons.

Prospectus Supplement July 10, 2020

(to the short form base shelf prospectus dated July 9, 2020)



#### NATIONAL BANK OF CANADA

NBC Auto Callable Note Securities (no direct currency exposure; price return) Program

**NBC** Auto Callable Note Securities (No Barrier)

**NBC** Auto Callable Note Securities (Maturity-Monitored Barrier)

**NBC** Auto Callable Note Securities (Daily-Monitored Barrier)

**NBC** Auto Callable Note Securities (Buffered)

**NBC** Auto Callable Note Securities (Geared Buffer)

NBC Auto Callable Note Securities (Maturity-Monitored Barrier Plus)

(non principal protected note securities)

National Bank of Canada (the "Bank" or "we") may offer and sell NBC Auto Callable note securities (the "Note Securities") from time to time. We describe certain common terms and conditions of the Note Securities in this Prospectus Supplement and the Prospectus, although the applicable Pricing Supplement will identify terms and conditions that are unique to the Note Securities offered under that Pricing Supplement, including any change and addition to the terms described in this Prospectus Supplement.

The Note Securities differ from conventional debt and fixed income investments in that they do not provide Holders with a return or income stream prior to maturity and the repayment of the Principal Amount (as defined below) at maturity is not guaranteed. The Note Securities are non principal protected note securities and Holders may receive an amount that is less than the Principal Amount at maturity. The Note Securities will not pay any interest or other amount prior to maturity. For greater certainty, throughout this Prospectus Supplement, "maturity" includes Maturity Date, Call Date and Special Reimbursement Date.

Payment at maturity of Note Securities will be linked to the performance of equity securities, exchange-traded fund securities, publicly available indices or commodities, as specified in the applicable Pricing Supplement. The Note Securities will have a principal amount of \$100 each (the "Principal Amount"). Investors in the Note Securities will not participate in the appreciation of the underlying securities, indices or commodities and will not be the owners of, or have any rights to or interests in, such underlying securities, indices or commodities. Rather, the investment objective of the Note Securities is to provide Holders (i) if the Note Securities are automatically called by the Bank, which will occur if the Reference Portfolio Return is equal to or higher than the Call Threshold on a Call Valuation Date, with a fixed positive return on the Call Date and an additional variable return if the Reference Portfolio Return is greater than such fixed positive return or (ii) if the Note Securities are not automatically called

by the Bank on a Call Date and the Reference Portfolio Return is equal to or higher than the Call Threshold on the Final Valuation Date, with a fixed positive return on the Maturity Payment Date and an additional variable return to the extent that the Reference Portfolio Return is greater than such fixed positive return. Any additional variable return will be limited to a percentage of the amount by which the Reference Portfolio Return exceeds such fixed positive return, as specified in the applicable Pricing Supplement. This will result in a Holder receiving less than 100% of that excess amount. Moreover, certain types of NBC Auto Callable Note Securities contain barrier and buffer features as described herein.

The Note Securities are redeemable automatically on a Call Date depending on the performance of the Reference Portfolio. In addition, the Note Securities may be redeemed by the Bank pursuant to a Reimbursement Under Special Circumstances. See "Description of the Note Securities – Reimbursement Under Special Circumstances and Payment" in the Prospectus.

The Note Securities constitute direct, unsecured and unsubordinated debt obligations of the Bank ranking *pari passu* with all other present and future unsecured and unsubordinated indebtedness of the Bank. The Note Securities will not constitute deposits that are insured under the *Canada Deposit Insurance Corporation Act* or any other deposit insurance regime designed to ensure the payment of all or a portion of a deposit upon insolvency of the deposit taking institution.

Prospective purchasers should take into account certain risks associated with an investment in the Note Securities, including a loss on their investment in the Note Securities. See "Risk Factors" in this Prospectus Supplement and in the Prospectus.

The Note Securities are not suitable for all investors. See "Suitability of the Note Securities for Investors" for a description of the circumstances in which an investment in the Note Securities may be suitable.

Unless otherwise indicated in the applicable Pricing Supplement, the Note Securities offered pursuant to any particular Pricing Supplement shall constitute a separate series of Note Securities.

The Note Securities will not be listed on any securities exchange or quotation system. National Bank Financial Inc. intends to maintain, under normal market conditions, a daily secondary market for the Note Securities. National Bank Financial Inc. may stop maintaining a market for the Note Securities at any time without any prior notice to Holders. There can be no assurance that a secondary market will develop or, if one develops, that it will be liquid. Moreover, Holders selling their Note Securities prior to maturity may be subject to certain fees. See "Secondary Market for the Note Securities".

#### TABLE OF CONTENTS

DOCUMENTS INCORPORATED BY REFERENCE	
CHANGE TO CAPITAL OF THE BANK	1
ABOUT THIS PROSPECTUS SUPPLEMENT	1
DEFINITIONS	1
INVESTMENT STRATEGY SUPPORTING A PURCHASE OF THE NOTE SECURITIES	
SUITABILITY OF THE NOTE SECURITIES FOR INVESTORS	8
DESCRIPTION OF THE NOTE SECURITIES	11
FUNDSERV	116
FEES AND EXPENSES	116
SECONDARY MARKET FOR THE NOTE SECURITIES	117
PLAN OF DISTRIBUTION	118
RISK FACTORS	118
CERTAIN CANADIAN FEDERAL INCOME TAX CONSIDERATIONS	123

#### DOCUMENTS INCORPORATED BY REFERENCE

This Prospectus Supplement is deemed to be incorporated by reference into the Prospectus solely for the purpose of our NBC Auto Callable Note Securities Program and the Note Securities issued hereunder. Other documents are also incorporated or deemed to be incorporated by reference into the Prospectus and reference should be made to the Prospectus for further details.

#### CHANGE TO THE CAPITAL OF THE BANK

There have been no changes to the capital stock and those loans considered to be the capital of the Bank since the date of the most recently filed interim financial statements, except as may be disclosed in the documents incorporated or deemed to be incorporated by reference herein.

## ABOUT THIS PROSPECTUS SUPPLEMENT

This Prospectus Supplement supplements the short form base shelf prospectus dated July 9, 2020 relating to \$5,000,000,000 Medium Term Notes of the Bank. Holders should carefully read this Prospectus Supplement along with the accompanying Prospectus and Pricing Supplement to fully understand the information relating to the terms of the Note Securities and other considerations that are important to Holders. All three documents contain information that Holders should consider when making their investment decision. The information contained in this Prospectus Supplement and the accompanying Prospectus and Pricing Supplement is current only as of the date of each. If the terms described in this Prospectus Supplement differ from or are inconsistent with those described in the Pricing Supplement differ from or are inconsistent with those described in the Prospectus, the terms described in the Pricing Supplement will prevail.

#### **DEFINITIONS**

In addition to the terms defined in the Prospectus, unless the context otherwise requires, terms not otherwise defined in this Prospectus Supplement will have the meaning ascribed thereto hereunder:

"Actualized NAV" has the meaning ascribed thereto under "Description of the Note Securities – Reimbursement Under Special Circumstances and Payment" in the Prospectus.

<sup>&</sup>quot;Act" means the *Income Tax Act* (Canada).

"Barrier" means the threshold, expressed as a percentage, specified in the applicable Pricing Supplement.

"Barrier Measurement Period" shall be the period from and including the Issuance Date to and including the Final Valuation Date, or as otherwise specified in the applicable Pricing Supplement.

"Buffer" means a percentage equivalent to the absolute value of the Barrier.

"Business Day" means any day, other than a Saturday or a Sunday or a day on which commercial banks in either Montreal or Toronto are required or authorized by law to remain closed. Unless otherwise mentioned, if any day on which an action is required to be taken specified in the applicable Pricing Supplement, this Prospectus Supplement or the Prospectus in respect of Note Securities falls on a day which is not a Business Day, such action will be postponed to the following Business Day.

"Calculation Agent" means the Bank.

"Calculation Expert" has the meaning ascribed to it under "Description of the Note Securities – Calculation Expert" in the Prospectus.

"Call Date" means one or more dates on which the Note Securities may be automatically called for redemption by the Bank as specified in the applicable Pricing Supplement.

"Call Threshold" means the threshold, expressed as a percentage, specified in the applicable Pricing Supplement. The Call Threshold may be positive or negative.

"Call Valuation Date" means the date specified in the applicable Pricing Supplement, subject to postponement in certain circumstances as described in the Prospectus. If such day is not a Trading Day for all Reference Assets included in the Reference Portfolio, it will be postponed to the next Trading Day which is a Trading Day for all Reference Assets, subject to a postponement of a maximum of five Business Days. If on the fifth Business Day following the date originally scheduled as the Call Valuation Date, such date is not a Trading Day for all Reference Assets, then despite this situation, such fifth Business Day will constitute the Call Valuation Date and the Closing Level of each Reference Asset as of such date (as per the definition of Closing Level) will be used, subject to further postponement in certain circumstances as described in the Prospectus. For greater certainty, it is possible that the Call Valuation Date is postponed for up to five Business Days and that on such fifth Business Day a Market Disruption Event or other circumstance described in the Prospectus brings a further postponement of the Call Valuation Date with respect to one or more Reference Assets affected by the Market Disruption Event or other circumstance for up to an additional five Business Days.

"CDS" means CDS Clearing and Depository Services Inc.

"Closing Level" shall be, on any day, the closing price, the closing level or the official net asset value, as applicable, and reported and/or published by the applicable Price Source as specified in the applicable Pricing Supplement. If there is no closing price, no closing level or no official net asset value, as applicable, reported or published on that day, then the Closing Level will be the closing price, the closing level or the official net asset value, as applicable, on the immediately preceding day on which such closing price, closing level or official net asset value is reported or published by the applicable Price Source (except if this occurs on the Issuance Date, on a Coupon Payment Valuation Date, on a Call Valuation Date or on the Final Valuation Date, in which case the closing price, the closing level or the official net asset value, as applicable, on the immediately following day on which such closing price, closing level or official net asset value is reported or published by the applicable Price Source will be used, subject to adjustments in certain circumstances as described in the Prospectus including the provisions under "Description of the Note Securities – Extraordinary Events affecting Fund Linked Note Securities – Market Disruption Event" or "Description of the Note Securities – Extraordinary Events affecting Index Linked Note Securities – Market Disruption Event" or "Description of the Note Securities – Extraordinary Events affecting Commodity Linked Note Securities – Market Disruption Event", as applicable).

- "Coupon Payments" means coupon payments, the details of which will be specified in the applicable Pricing Supplement.
- "Coupon Payment Date" means the date specified in the applicable Pricing Supplement for the payment of the applicable Coupon Payment and which shall be no later than the Maturity Payment Date. To the extent that the Coupon Payment Valuation Date is postponed as provided herein if it is not a Trading Day for all Reference Assets in the Reference Portfolio and/or due to a Market Disruption Event, the payment of the applicable Coupon Payment will be postponed by an equivalent number of Business Days.
- "Coupon Payment Threshold" means the threshold, expressed as a percentage, specified in the applicable Pricing Supplement.
- "Coupon Payment Valuation Date" means the date specified as such in the applicable Pricing Supplement, subject to postponement in certain circumstances as described in the Prospectus. If such day is not a Trading Day for all Reference Assets included in the Reference Portfolio, it will be postponed to the next Trading Day which is a Trading Day for all Reference Assets, subject to a postponement of a maximum of five Business Days. If on the fifth Business Day following the date originally scheduled as the Coupon Payment Valuation Date, such date is not a Trading Day for all Reference Assets, then despite this situation, such fifth Business Day will constitute the Coupon Payment Valuation Date and the Closing Level of each Reference Asset as of such date (as per the definition of Closing Level) will be used, subject to further postponement in certain circumstances as described in the Prospectus. For greater certainty, it is possible that the Coupon Payment Valuation Date is postponed for up to five Business Days and that on such fifth Business Day a Market Disruption Event or other circumstance described in the Prospectus brings a further postponement of the Coupon Payment Valuation Date with respect to one or more Reference Assets affected by the Market Disruption Event or other circumstance for up to an additional five Business Days.
- "DBRS" means DBRS Limited.
- "**Dealer Agreement**" means the dealer agreement between the Bank and the Dealers, among others, dated July 9, 2020 as the same may be amended and supplemented from time to time.
- "Dealers" means National Bank Financial Inc. and the Independent Dealers named in the applicable Pricing Supplement.
- **"Downside Participation Factor"** means the participation rate, as specified in the applicable Pricing Supplement. The Downside Participation Factor will be greater than 100%.
- "Events of Default" has the meaning ascribed thereto under "Description of the Note Securities Events of Default" in the Prospectus.
- "Exchange" means, in the applicable case, the primary exchange or trading system on which the Reference Asset is listed from time to time, as determined by the Calculation Agent.
- "Final Level" shall be the Closing Level on the Call Valuation Date and the Final Valuation Date.
- "Final Valuation Date" means the date specified as such in the applicable Pricing Supplement, subject to postponement in certain circumstances as described in the Prospectus. If such day is not a Trading Day for all Reference Assets included in the Reference Portfolio, it will be postponed to the next Trading Day which is a Trading Day for all Reference Assets, subject to a postponement of a maximum of five Business Days. If on the fifth Business Day following the date originally scheduled as the Final Valuation Date, such date is not a Trading Day for all Reference Assets, then despite this situation, such fifth Business Day will constitute the Final Valuation Date and the Closing Level of each Reference Asset as of such date (as per the definition of Closing Level) will be used, subject to further postponement in certain circumstances as described in the Prospectus. For greater certainty, it is possible that the Final Valuation Date is postponed for up to five Business Days and that on such fifth Business Day a Market Disruption Event or other circumstance described in the Prospectus brings a further postponement of the

Final Valuation Date with respect to one or more Reference Assets affected by the Market Disruption Event or other circumstance for up to an additional five Business Days.

"First Delivery Date" means the first date by which the commodity for a Futures Contract can be delivered in order for the terms of the Futures Contract to be fulfilled.

"First Nearby Futures Contract" means the Futures Contract with the closest settlement date.

"First Notice Day" means the first day on which notices of intent to deliver the commodity in order for the terms of the Futures Contract to be fulfilled are authorized.

"Fitch" means Fitch Ratings, Inc.

"Fixed Return" means the positive return assigned on a given Call Valuation Date and the Final Valuation Date as specified in the applicable Pricing Supplement.

"Fundserv" means the facility maintained and operated by Fundserv Inc. for electronic communication with participating companies, including the receiving of orders, order match, contracting, registrations, settlement of orders, transmission of confirmation of purchases, and the redemption of investments or instruments.

"Futures Contract" means an exchange-traded futures contract which provides for the future purchase and sale of a specified type and quantity of a commodity at a Settlement Price for a specified settlement month in which the commodity is to be delivered by the seller.

"Global Note" has the meaning ascribed thereto under "Description of the Note Securities – Form, Registration and Transfer of Note Securities" in the Prospectus.

"Global Note Securities" has the meaning ascribed thereto under "Description of the Note Securities – Form, Registration and Transfer of Note Securities" in the Prospectus.

"Holder" means an owner of record or beneficial owner of a Note Security.

"Independent Dealers" means the independent dealers identified in the applicable Pricing Supplement.

"Initial Level" shall be the Closing Level on the Issuance Date, or as otherwise specified in the applicable Pricing Supplement.

"Issuance Date" means the date of closing of an offering of Note Securities as set forth in the applicable Pricing Supplement. If such day is not a Trading Day for all Reference Assets included in the Reference Portfolio, it will be postponed to the next Trading Day which is a Trading Day for all Reference Assets, subject to a postponement of a maximum of five Business Days. If on the fifth Business Day following the date originally scheduled as the Issuance Date, such date is not a Trading Day for all Reference Assets, then despite this situation, such fifth Business Day will constitute the Issuance Date and the Closing Level of each Reference Asset as of such date (as per the definition of Closing Level) will be used, subject to further postponement in certain circumstances as described in the Prospectus. For greater certainty, it is possible that the Issuance Date is postponed for up to five Business Days and that on such fifth Business Day a Market Disruption Event or other circumstance described in the Prospectus brings a further postponement of the Issuance Date with respect to one or more Reference Assets affected by the Market Disruption Event or other circumstance for up to an additional five Business Days.

"Market Disruption Event" has the meaning ascribed thereto under "Description of the Note Securities – Extraordinary Events affecting Equity Linked Note Securities – Market Disruption Event" or "Description of the Note Securities – Extraordinary Events affecting Index Linked Note Securities – Market Disruption Event" or "Description of the Note Securities – Extraordinary Events affecting Fund Linked Note Securities – Market Disruption Event" or "Description of the Note Securities – Extraordinary Events affecting Commodity Linked Note Securities – Market Disruption Event", as applicable, in the Prospectus.

- "Maturity Date" means the date specified as such in the applicable Pricing Supplement.
- "Maturity Payment Date" means the Call Date (if the Note Securities are automatically called for redemption by the Bank on a Call Date) or the Maturity Date, as the case may be, unless otherwise provided in the applicable Pricing Supplement, provided that if such date is not a Business Day, then the Maturity Payment Date will be the immediately following Business Day. To the extent that the Call Valuation Date (if the Note Securities are automatically called for redemption by the Bank on a Call Date) or the Final Valuation Date, as the case may be, is postponed as provided herein if it is not a Trading Day for all Reference Assets in the Reference Portfolio and/or due to a Market Disruption Event, the payment of the Maturity Redemption Payment will be postponed by an equivalent number of Business Days.
- "Maturity Redemption Payment" means the amount per Note Security to which Holders are entitled on a Call Date (if the Note Securities are automatically called for redemption by the Bank on a Call Date) or on the Maturity Date based on the performance of the Reference Portfolio and calculated as described under "Description of the Note Securities Maturity Redemption Payment". For greater certainty, references to Maturity Redemption Payment do not include any Coupon Payment that may be payable on a Maturity Payment Date.
- "Moody's" means Moody's Investors Service, Inc.
- "Participation Factor" means the participation rate in the excess Reference Portfolio Return above the Variable Return Threshold that will be used to calculate the Variable Return, which shall be an amount greater than or equal to 5%, as specified in the applicable Pricing Supplement.
- "**Price Source**" means the Exchange, or any other price source as specified in the applicable Pricing Supplement. If such price source is discontinued or otherwise unavailable, the Price Source shall be any other price source deemed reliable and appropriate by the Calculation Agent acting in good faith.
- "Pricing Supplement" means the relevant pricing supplement to this Prospectus Supplement and the Prospectus.
- "Prospectus" means the short form base shelf prospectus of the Bank dated July 9, 2020.
- "Prospectus Supplement" means this prospectus supplement.
- "Reference Assets" means the equity securities, exchange-traded fund securities, indices or commodities contained in the Reference Portfolio as specified in the applicable Pricing Supplement, and "Reference Asset" means each of the Reference Assets.
- "Reference Asset Return" means for each Reference Asset contained in the Reference Portfolio and on any day, a number, expressed as a percentage, calculated as follows:

Investors should understand that the Reference Asset Return is a price return and will not take into account dividends and/or distributions paid by the issuers or constituents of the Reference Assets.

- "Reference Asset Weight" means the weight of each Reference Asset contained in the Reference Portfolio as specified in the applicable Pricing Supplement.
- "Reference Portfolio" means a notional portfolio composed of Reference Assets as specified in the applicable Pricing Supplement.
- "Reference Portfolio Return" means on any day, the weighted average return of the Reference Assets calculated as the sum of the Weighted Reference Asset Return of each of the Reference Assets comprising the Reference Portfolio.

- "Reimbursement Under Special Circumstances" has the meaning ascribed thereto under "Description of the Note Securities Reimbursement Under Special Circumstances and Payment" in the Prospectus.
- "S&P" means Standard & Poor's Ratings Services, a division of The McGraw-Hill Companies, Inc.
- "Second Nearby Futures Contract" means the Futures Contract with the second closest settlement date.
- "Settlement Price" means the agreed upon price at which to purchase and sell a specified type and quantity of a commodity.
- "Special Reimbursement Date" has the meaning ascribed thereto under "Description of the Note Securities Reimbursement Under Special Circumstances and Payment" in the Prospectus.
- "**Terms and Conditions**" has the meaning ascribed thereto under "Description of the Note Securities Form, Registration and Transfer of Note Securities" in the Prospectus.
- "Trading Day" means for each Reference Asset, a day on which the Closing Level is scheduled to be calculated and reported or published for that day. The occurrence of a Market Disruption Event does not, by that reason alone, qualify a day as a non-Trading Day.
- "Uncertificated Note Securities" has the meaning ascribed thereto under "Description of the Note Securities Form, Registration and Transfer of Note Securities" in the Prospectus.
- "Variable Return" means on a given Call Valuation Date and the Final Valuation Date, a percentage calculated as follows:
  - (i) where the Reference Portfolio Return is less than or equal to the Variable Return Threshold applicable to the given Call Valuation Date or the Final Valuation Date as specified in the applicable Pricing Supplement, the Variable Return will be equal to 0%; or
  - (ii) where the Reference Portfolio Return is greater than the Variable Return Threshold applicable to the given Call Valuation Date or the Final Valuation Date as specified in the applicable Pricing Supplement, the Variable Return will be equal to the product of (i) the Participation Factor and (ii) the amount by which the Reference Portfolio Return exceeds the Variable Return Threshold.
- "Variable Return Threshold" means the threshold, expressed as a percentage, equal to or lower than the Fixed Return, which will be used in calculating the Variable Return, as specified in the applicable Pricing Supplement.
- "Weighted Reference Asset Return" means for each Reference Asset contained in the Reference Portfolio and on any day, the product of (i) the Reference Asset Return and (ii) the Reference Asset Weight.
- "\$" means the relevant currency indicated in the applicable Pricing Supplement.

#### INVESTMENT STRATEGY SUPPORTING A PURCHASE OF THE NOTE SECURITIES

#### **NBC** Auto Callable Note Securities (No Barrier)

You should consider a purchase of the Note Securities of this type rather than alternative investments (including a direct purchase of the Reference Assets or exposure to them) if you expect that:

- (i) the Reference Portfolio Return will be equal to or higher than the Call Threshold on at least one Call Valuation Date or on the Final Valuation Date; and
- (ii) the first time the Reference Portfolio Return is equal to or higher than the Call Threshold on any Call Valuation Date or the Final Valuation Date, the Reference Portfolio Return will not be higher than the Fixed Return applicable to the given Call Valuation Date or Final Valuation Date, as the case may be.

If your expectations of the Reference Portfolio Return differ from these, you should consider alternative investments rather than an investment in the Note Securities of this type.

## **NBC** Auto Callable Note Securities (Maturity-Monitored Barrier)

You should consider a purchase of the Note Securities of this type rather than alternative investments (including a direct purchase of the Reference Assets or exposure to them) if you expect that:

- (i) the Reference Portfolio Return will be equal to or higher than the Call Threshold on at least one Call Valuation Date or on the Final Valuation Date; and
- (ii) the first time the Reference Portfolio Return is equal to or higher than the Call Threshold on any Call Valuation Date or the Final Valuation Date, the Reference Portfolio Return will not be higher than the Fixed Return applicable to the given Call Valuation Date or Final Valuation Date, as the case may be; or
- (iii) if the Reference Portfolio Return is lower than the Call Threshold on every Call Valuation Date and on the Final Valuation Date, the Reference Portfolio Return will be equal to or higher than the Barrier on the Final Valuation Date.

If your expectations of the Reference Portfolio Return differ from these, you should consider alternative investments rather than an investment in the Note Securities of this type.

### **NBC** Auto Callable Note Securities (Daily-Monitored Barrier)

You should consider a purchase of the Note Securities of this type rather than alternative investments (including a direct purchase of the Reference Assets or exposure to them) if you expect that:

- (i) the Reference Portfolio Return will be equal to or higher than the Call Threshold on at least one Call Valuation Date or on the Final Valuation Date; and
- (ii) the first time the Reference Portfolio Return is equal to or higher than the Call Threshold on any Call Valuation Date or the Final Valuation Date, the Reference Portfolio Return will not be higher than the Fixed Return applicable to the given Call Valuation Date or Final Valuation Date, as the case may be; or
- (iii) if the Reference Portfolio Return is lower than the Call Threshold on every Call Valuation Date and on the Final Valuation Date, the Reference Portfolio Return will be equal to or higher than the

Barrier on all days during the Barrier Measurement Period. For greater certainty, on any day, the Reference Asset Returns are calculated using the Closing Level.

If your expectations of the Reference Portfolio Return differ from these, you should consider alternative investments rather than an investment in the Note Securities of this type.

### **NBC** Auto Callable Note Securities (Buffered)

You should consider a purchase of the Note Securities of this type rather than alternative investments (including a direct purchase of the Reference Assets or exposure to them) if you expect that:

- (i) the Reference Portfolio Return will be equal to or higher than the Call Threshold on at least one Call Valuation Date or on the Final Valuation Date; and
- (ii) the first time the Reference Portfolio Return is equal to or higher than the Call Threshold on any Call Valuation Date or the Final Valuation Date, the Reference Portfolio Return will not be higher than the Fixed Return applicable to the given Call Valuation Date or Final Valuation Date, as the case may be; or
- (iii) if the Reference Portfolio Return is lower than the Call Threshold on every Call Valuation Date and on the Final Valuation Date, the Reference Portfolio Return will be equal to or higher than the Barrier on the Final Valuation Date.

If your expectations of the Reference Portfolio Return differ from these, you should consider alternative investments rather than an investment in the Note Securities of this type.

### **NBC** Auto Callable Note Securities (Geared Buffer)

You should consider a purchase of the Note Securities of this type rather than alternative investments (including a direct purchase of the Reference Assets or exposure to them) if you expect that:

- (i) the Reference Portfolio Return will be equal to or higher than the Call Threshold on at least one Call Valuation Date or on the Final Valuation Date; and
- (ii) the first time the Reference Portfolio Return is equal to or higher than the Call Threshold on any Call Valuation Date or the Final Valuation Date, the Reference Portfolio Return will not be higher than the Fixed Return applicable to the given Call Valuation Date or Final Valuation Date, as the case may be; or
- (iii) if the Reference Portfolio Return is lower than the Call Threshold on every Call Valuation Date and on the Final Valuation Date, the Reference Portfolio Return will be equal to or higher than the Barrier on the Final Valuation Date.

If your expectations of the Reference Portfolio Return differ from these, you should consider alternative investments rather than an investment in the Note Securities of this type.

#### **NBC** Auto Callable Note Securities (Maturity-Monitored Barrier Plus)

You should consider a purchase of the Note Securities of this type rather than alternative investments (including a direct purchase of the Reference Assets or exposure to them) if you expect that:

- (i) the Reference Portfolio Return will be equal to or higher than the Coupon Payment Threshold on the Coupon Payment Valuation Dates; and
- (ii) the Reference Portfolio Return will be equal to or higher than the Call Threshold on at least one Call Valuation Date or on the Final Valuation Date; and
- (iii) the first time the Reference Portfolio Return is equal to or higher than the Call Threshold on any Call Valuation Date or the Final Valuation Date, the Reference Portfolio Return will not be higher than the Fixed Return applicable to the given Call Valuation Date or Final Valuation Date, as the case may be; or
- (iv) if the Reference Portfolio Return is lower than the Call Threshold on every Call Valuation Date and on the Final Valuation Date, the Reference Portfolio Return will be equal to or higher than the Barrier on the Final Valuation Date.

If your expectations of the Reference Portfolio Return differ from these, you should consider alternative investments rather than an investment in the Note Securities of this type.

# SUITABILITY OF THE NOTE SECURITIES FOR INVESTORS

### **NBC** Auto Callable Note Securities (No Barrier)

The Note Securities of this type are not suitable for all investors. In determining whether the Note Securities are a suitable investment for you please consider that:

- (i) the Note Securities provide no protection for your original principal investment and if the Reference Portfolio Return is lower than the Call Threshold on every Call Valuation Date and on the Final Valuation Date and is negative on the Final Valuation Date, you will receive an amount which is less than your original principal investment on the Maturity Payment Date;
- (ii) your Note Securities will be redeemed automatically prior to the Maturity Date if on any Call Valuation Date the Reference Portfolio Return is equal to or higher than the Call Threshold;
- (iii) any positive Reference Portfolio Return in excess of the Variable Return Threshold on either a Call Valuation Date or the Final Valuation Date will be multiplied by a Participation Factor which will result in a Holder receiving less than 100% of that excess amount, as the case may be;
- (iv) your investment strategy should be consistent with the investment features of the Note Securities;
- (v) your investment time horizon should correspond with the term of the Note Securities; and
- (vi) your investment will be subject to the risk factors summarized in the section "Risk Factors" in this Prospectus Supplement, the Prospectus and the applicable Pricing Supplement.

### **NBC** Auto Callable Note Securities (Maturity-Monitored Barrier)

The Note Securities of this type are not suitable for all investors. In determining whether the Note Securities are a suitable investment for you please consider that:

- (i) the Note Securities provide no protection for your original principal investment and if the Reference Portfolio Return is lower than the Call Threshold on every Call Valuation Date and is lower than the Barrier on the Final Valuation Date, you will receive an amount which is less than your original principal investment on the Maturity Payment Date;
- (ii) your Note Securities will be redeemed automatically prior to the Maturity Date if on any Call Valuation Date the Reference Portfolio Return is equal to or higher than the Call Threshold;
- (iii) any positive Reference Portfolio Return in excess of the Variable Return Threshold on either a Call Valuation Date or the Final Valuation Date will be multiplied by a Participation Factor which will result in a Holder receiving less than 100% of that excess amount, as the case may be;
- (iv) your investment strategy should be consistent with the investment features of the Note Securities;
- (v) your investment time horizon should correspond with the term of the Note Securities; and
- (vi) your investment will be subject to the risk factors summarized in the section "Risk Factors" in this Prospectus Supplement, the Prospectus and the applicable Pricing Supplement.

## **NBC** Auto Callable Note Securities (Daily-Monitored Barrier)

The Note Securities of this type are not suitable for all investors. In determining whether the Note Securities are a suitable investment for you please consider that:

- (i) the Note Securities provide no protection for your original principal investment and if the Reference Portfolio Return is lower than the Call Threshold on every Call Valuation Date and on the Final Valuation Date, is negative on the Final Valuation Date and the Reference Portfolio Return falls below the Barrier on any day during the Barrier Measurement Period, you will receive an amount which is less than your original principal investment on the Maturity Payment Date;
- (ii) your Note Securities will be redeemed automatically prior to the Maturity Date if on any Call Valuation Date the Reference Portfolio Return is equal to or higher than the Call Threshold;
- (iii) any positive Reference Portfolio Return in excess of the Variable Return Threshold on either a Call Valuation Date or the Final Valuation Date will be multiplied by a Participation Factor which will result in a Holder receiving less than 100% of that excess amount, as the case may be;
- (iv) your investment strategy should be consistent with the investment features of the Note Securities;
- (v) your investment time horizon should correspond with the term of the Note Securities; and
- (vi) your investment will be subject to the risk factors summarized in the section "Risk Factors" in this Prospectus Supplement, the Prospectus and the applicable Pricing Supplement.

### **NBC** Auto Callable Note Securities (Buffered)

The Note Securities of this type are not suitable for all investors. In determining whether the Note Securities are a suitable investment for you please consider that:

- (i) the Note Securities provide limited protection for your original principal investment and if the Reference Portfolio Return is lower than the Call Threshold on every Call Valuation Date and is lower than the Barrier on the Final Valuation Date, you will receive an amount which is less than your original principal investment on the Maturity Payment Date even considering the Buffer;
- (ii) your Note Securities will be redeemed automatically prior to the Maturity Date if on any Call Valuation Date the Reference Portfolio Return is equal to or higher than the Call Threshold;
- (iii) any positive Reference Portfolio Return in excess of the Variable Return Threshold on either a Call Valuation Date or the Final Valuation Date will be multiplied by a Participation Factor which will result in a Holder receiving less than 100% of that excess amount, as the case may be;
- (iv) your investment strategy should be consistent with the investment features of the Note Securities;
- (v) your investment time horizon should correspond with the term of the Note Securities; and
- (vi) your investment will be subject to the risk factors summarized in the section "Risk Factors" in this Prospectus Supplement, the Prospectus and the applicable Pricing Supplement.

### **NBC** Auto Callable Note Securities (Geared Buffer)

The Note Securities of this type are not suitable for all investors. In determining whether the Note Securities are a suitable investment for you please consider that:

- (i) the Note Securities provide limited protection for your original principal investment and if the Reference Portfolio Return is lower than the Call Threshold on every Call Valuation Date and is lower than the Barrier on the Final Valuation Date, you will receive an amount which is less than your original principal investment on the Maturity Payment Date;
- (ii) in a scenario where the Reference Portfolio Return is lower than the Barrier on the Final Valuation Date, the impact of the negative Reference Portfolio Return after application of the Buffer will be amplified by the Downside Participation Factor;
- (iii) your Note Securities will be redeemed automatically prior to the Maturity Date if on any Call Valuation Date the Reference Portfolio Return is equal to or higher than the Call Threshold;
- (iv) any positive Reference Portfolio Return in excess of the Variable Return Threshold on either a Call Valuation Date or the Final Valuation Date will be multiplied by a Participation Factor which will result in a Holder receiving less than 100% of that excess amount, as the case may be;
- (v) your investment strategy should be consistent with the investment features of the Note Securities;
- (vi) your investment time horizon should correspond with the term of the Note Securities; and
- (vii) your investment will be subject to the risk factors summarized in the section "Risk Factors" in this Prospectus Supplement, the Prospectus and the applicable Pricing Supplement.

### **NBC** Auto Callable Note Securities (Maturity-Monitored Barrier Plus)

The Note Securities of this type are not suitable for all investors. In determining whether the Note Securities are a suitable investment for you please consider that:

- (i) the Note Securities provide no guaranteed Coupon Payments and if the Reference Portfolio Return is lower than the Coupon Payment Threshold on a Coupon Payment Valuation Date, you will receive no Coupon Payment on the related Coupon Payment Date, and you will receive no Coupon Payments over the term of the Note Securities if this occurs on all Coupon Payment Valuation Dates;
- (ii) the Note Securities provide no protection for your original principal investment and if (i) the Reference Portfolio Return is lower than the Call Threshold on every Call Valuation Date and is lower than the Barrier on the Final Valuation Date, and (ii) the sum of the resulting Maturity Redemption Payment and the aggregate Coupon Payments paid during the term of the Note Securities is less than the Principal Amount, you will receive an amount which is less than your original principal investment over the term of the Note Securities;
- (iii) your Note Securities will be redeemed automatically prior to the Maturity Date if on any Call Valuation Date the Reference Portfolio Return is equal to or higher than the Call Threshold;
- (iv) any positive Reference Portfolio Return in excess of the Variable Return Threshold on either a Call Valuation Date or the Final Valuation Date will be multiplied by a Participation Factor which will result in a Holder receiving less than 100% of that excess amount, as the case may be;
- (v) your investment strategy should be consistent with the investment features of the Note Securities;
- (vi) your investment time horizon should correspond with the term of the Note Securities; and
- (vii) your investment will be subject to the risk factors summarized in the section "Risk Factors" in this Prospectus Supplement, the Prospectus and the applicable Pricing Supplement.

## DESCRIPTION OF THE NOTE SECURITIES

The following is a summary of the material attributes and characteristics of the Note Securities not otherwise specified in the Prospectus or the applicable Pricing Supplement, and is entirely qualified by and subject to the Global Note or the Terms and Conditions, as the case may be, for the Note Securities, which contains the full text of such attributes and characteristics. The applicable Pricing Supplement in relation to any particular offering of Note Securities may specify other terms and conditions which will, to the extent so specified or to the extent inconsistent with the following conditions, replace or modify the following conditions for the purposes of such Note Securities.

## **Types of Note Securities Offered**

There are six types of NBC Auto Callable Note Securities that may be offered hereunder:

- (i) NBC Auto Callable Note Securities (No Barrier);
- (ii) NBC Auto Callable Note Securities (Maturity-Monitored Barrier);
- (iii) NBC Auto Callable Note Securities (Daily-Monitored Barrier);
- (iv) NBC Auto Callable Note Securities (Buffered);
- (v) NBC Auto Callable Note Securities (Geared Buffer); and

(vi) NBC Auto Callable Note Securities (Maturity-Monitored Barrier Plus).

The relevant type of Note Securities offered will be specified in the applicable Pricing Supplement. A description of the Maturity Redemption Payment under each type of NBC Auto Callable Note Securities is contained below under "Description of the Note Securities – Maturity Redemption Payment".

#### Reference Portfolio

Payments at maturity of Note Securities will be linked to the performance of the Reference Portfolio which shall be composed of one or more Reference Assets. The exact composition of the Reference Portfolio will be specified in the applicable Pricing Supplement.

#### **Reference Assets**

The Reference Assets shall be equity securities, exchange-traded fund securities, in all cases listed and traded on a stock exchange or trading system, publicly available indices or commodities. The exact Reference Assets contained in the Reference Portfolio will be specified in the applicable Pricing Supplement.

Investors should understand that the Reference Asset Return is a price return and will not take into account dividends and/or distributions paid by the issuers or constituents of the Reference Assets.

The Reference Portfolio may be composed of several types of asset classes, being equity securities, exchange-traded fund securities, indices and commodities. As such, equity securities will constitute Reference Shares for the purpose of the Prospectus; securities of the exchange-traded funds will constitute Reference Units and exchange-traded funds will constitute Reference Funds for the purpose of the Prospectus; indices will constitute Reference Indices for the purpose of the Prospectus; and commodities will constitute Reference Commodities for the purpose of the Prospectus.

Moreover, the Note Securities will be subject to the adjustment provisions under "Description of the Note Securities – Extraordinary Events affecting Equity Linked Note Securities" with respect to the Reference Assets in the form of Reference Shares and the risk factors applicable to Equity Linked Note Securities described in the Prospectus will be relevant to the Note Securities. In addition, the Note Securities will be subject to the adjustment provisions under "Description of the Note Securities – Extraordinary Events affecting Fund Linked Note Securities" with respect to the Reference Assets in the form of Reference Units and the risk factors applicable to Fund Linked Note Securities described in the Prospectus will be relevant to the Note Securities. Furthermore, the Note Securities will be subject to the adjustment provisions under "Description of the Note Securities – Extraordinary Events affecting Index Linked Note Securities" with respect to the Reference Assets in the form of Reference Indices and the risk factors applicable to Index Linked Note Securities described in the Prospectus will be relevant to the Note Securities – Extraordinary Events affecting Commodity Linked Note Securities" with respect to Reference Assets in the form of Reference Commodities and the risk factors applicable to Commodity Linked Note Securities described in the Prospectus will be relevant to such Note Securities.

# **No Interest or Payment Prior to Maturity**

Except with respect to the NBC Auto Callable Note Securities (Maturity-Monitored Barrier Plus), the Note Securities will not pay any interest or any other amount prior to maturity. See "Description of the Note Securities – Reimbursement Under Special Circumstances and Payment" in the Prospectus.

## **Coupon Payments**

During the term of the NBC Auto Callable Note Securities (Maturity-Monitored Barrier Plus), Holders will be entitled to receive Coupon Payments in the amounts and on the dates specified in the applicable Pricing Supplement provided the Reference Portfolio Return is equal to or higher than the Coupon Payment Threshold on the applicable Coupon Payment Valuation Date.

### **Maturity Redemption Payment**

On the Maturity Payment Date, Holders will be entitled to receive a Maturity Redemption Payment that will depend on the performance of the Reference Portfolio over the term of the Note Securities.

NBC Auto Callable Note Securities (No Barrier)

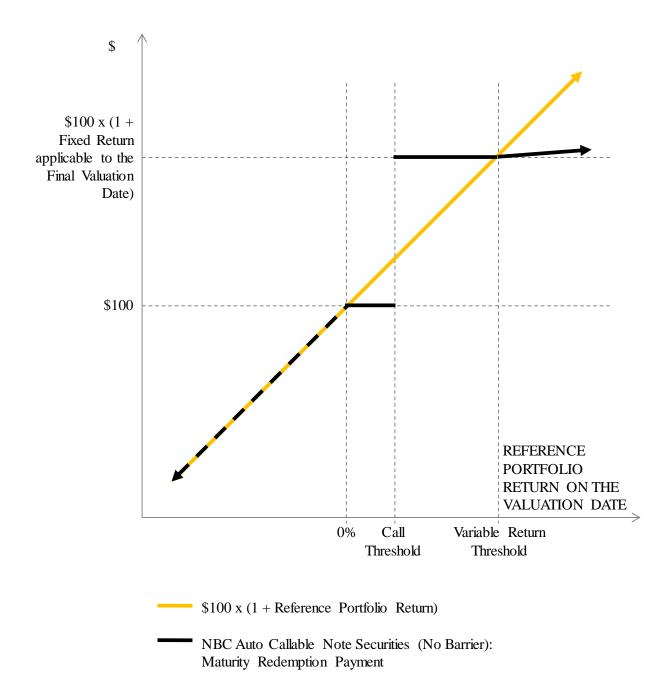
The Maturity Redemption Payment per Note Security for NBC Auto Callable Note Securities (No Barrier) will be as follows:

- (i) if the Reference Portfolio Return is equal to or higher than the Call Threshold on a Call Valuation Date, the Note Securities will be automatically called on the applicable Call Date and the Maturity Redemption Payment will be equal to \$100 x [1 + Fixed Return applicable to the given Call Valuation Date + Variable Return]; or
- (ii) if the Note Securities are not automatically called and the Reference Portfolio Return is equal to or higher than the Call Threshold on the Final Valuation Date, the Maturity Redemption Payment will be equal to \$100 x [1 + Fixed Return applicable to the Final Valuation Date + Variable Return]; or
- (iii) if the Note Securities are not automatically called and the Reference Portfolio Return is lower than the Call Threshold but is positive on the Final Valuation Date, the Maturity Redemption Payment will be equal to \$100; or
- (iv) if the Note Securities are not automatically called and the Reference Portfolio Return is lower than the Call Threshold and is nil or negative on the Final Valuation Date, the Maturity Redemption Payment will be equal to \$100 x [1 + Reference Portfolio Return].

Investors should understand from the foregoing that they will be entitled to a single payment under the Note Securities on either the Maturity Date or a Call Date. If the Note Securities are automatically called, the investment in the Note Securities will terminate as of the applicable Call Date and as such, Holders will receive the Maturity Redemption Payment applicable to such Call Date and not the Maturity Redemption Payment that they would have otherwise been entitled to on a subsequent Call Date or on the Maturity Date if the Note Securities had not been called.

Notwithstanding the foregoing, the Maturity Redemption Payment will be subject to a minimum of 1% of the Principal Amount.

The Maturity Redemption Payment will be calculated using the formula set out above in this section. The following graph is based on the assumption the Note Securities have not been called on a Call Date and illustrates how the Maturity Redemption Payment is affected by the Reference Portfolio Return on the Final Valuation Date. This graph illustrates the relationship between the Reference Portfolio Return, the Call Threshold, a hypothetical Variable Return Threshold, a hypothetical Participation Factor and the Maturity Redemption Payment. The Participation Factor, as specified in the applicable Pricing Supplement, will impact the slope of the Maturity Redemption Payment when the Reference Portfolio Return is higher than the Variable Return Threshold on the Final Valuation Date. This graph must be read with the features specified in the relevant Pricing Supplement. There can be no assurance that the Final Level for any Reference Asset will be higher than its Initial Level and there can be no assurance that the Reference Portfolio Return will be positive or equal to or higher than the Call Threshold on the Final Valuation Date.



See below under "Description of the Note Securities - Examples - NBC Auto Callable Note Securities (No Barrier)" for examples of how the Maturity Redemption Payment will be calculated.

NBC Auto Callable Note Securities (Maturity-Monitored Barrier)

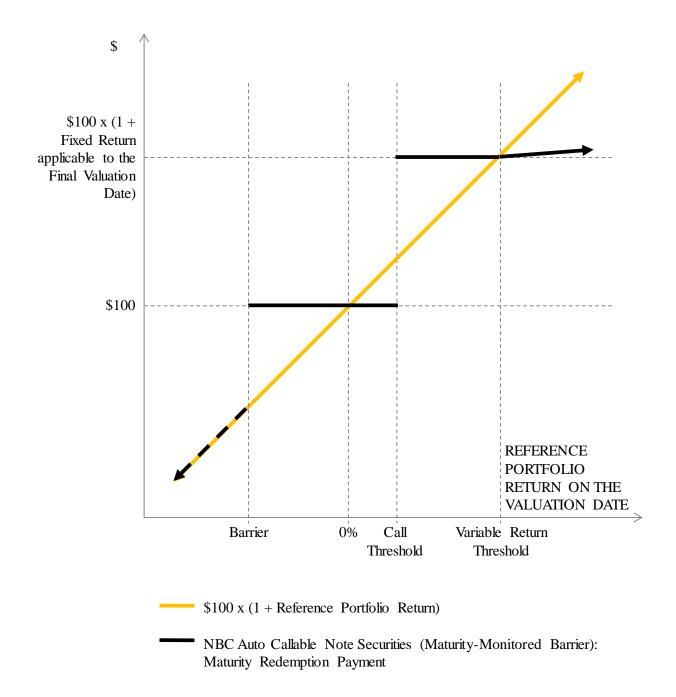
The Maturity Redemption Payment per Note Security for NBC Auto Callable Note Securities (Maturity-Monitored Barrier) will be as follows:

- (i) if the Reference Portfolio Return is equal to or higher than the Call Threshold on a Call Valuation Date, the Note Securities will be automatically called on the applicable Call Date and the Maturity Redemption Payment will be equal to \$100 x [1 + Fixed Return applicable to the given Call Valuation Date + Variable Return]; or
- (ii) if the Note Securities are not automatically called and the Reference Portfolio Return is equal to or higher than the Call Threshold on the Final Valuation Date, the Maturity Redemption Payment will be equal to \$100 x [1 + Fixed Return applicable to the Final Valuation Date + Variable Return]; or
- (iii) if the Note Securities are not automatically called and the Reference Portfolio Return is lower than the Call Threshold but equal to or higher than the Barrier on the Final Valuation Date, the Maturity Redemption Payment will be equal to \$100; or
- (iv) if the Note Securities are not automatically called and the Reference Portfolio Return is lower than the Call Threshold and is lower than the Barrier on the Final Valuation Date, the Maturity Redemption Payment will be equal to \$100 x [1 + Reference Portfolio Return].

Investors should understand from the foregoing that they will be entitled to a single payment under the Note Securities on either the Maturity Date or a Call Date. If the Note Securities are automatically called, the investment in the Note Securities will terminate as of the applicable Call Date and as such, Holders will receive the Maturity Redemption Payment applicable to such Call Date and not the Maturity Redemption Payment that they would have otherwise been entitled to on a subsequent Call Date or on the Maturity Date if the Note Securities had not been called.

Notwithstanding the foregoing, the Maturity Redemption Payment will be subject to a minimum of 1% of the Principal Amount.

The Maturity Redemption Payment will be calculated using the formula set out above in this section. The following graph is based on the assumption the Note Securities have not been called on a Call Date and illustrates how the Maturity Redemption Payment is affected by the Reference Portfolio Return on the Final Valuation Date. This graph illustrates the relationship between the Reference Portfolio Return, the Call Threshold, the Barrier, a hypothetical Variable Return Threshold, a hypothetical Participation Factor and the Maturity Redemption Payment. The Participation Factor, as specified in the applicable Pricing Supplement, will impact the slope of the Maturity Redemption Payment when the Reference Portfolio Return is higher than the Variable Return Threshold on the Final Valuation Date. This graph must be read with the features specified in the relevant Pricing Supplement. There can be no assurance that the Final Level for any Reference Asset will be higher than its Initial Level and there can be no assurance that the Reference Portfolio Return will be equal to or higher than the Call Threshold or equal to or higher than the Barrier on the Final Valuation Date.



See below under "Description of the Note Securities – Examples – NBC Auto Callable Note Securities (Maturity-Monitored Barrier)" for examples of how the Maturity Redemption Payment will be calculated.

NBC Auto Callable Note Securities (Daily-Monitored Barrier)

The Maturity Redemption Payment per Note Security for NBC Auto Callable Note Securities (Daily-Monitored Barrier) will be as follows:

- (i) if the Reference Portfolio Return is equal to or higher than the Call Threshold on a Call Valuation Date, the Note Securities will be automatically called on the applicable Call Date and the Maturity Redemption Payment will be equal to \$100 x [1 + Fixed Return applicable to the given Call Valuation Date + Variable Return]; or
- (ii) if the Note Securities are not automatically called and the Reference Portfolio Return is equal to or higher than the Call Threshold on the Final Valuation Date, the Maturity Redemption Payment will be equal to \$100 x [1 + Fixed Return applicable to the Final Valuation Date + Variable Return]; or
- (iii) if the Note Securities are not automatically called and the Reference Portfolio Return is lower than the Call Threshold but is positive on the Final Valuation Date, the Maturity Redemption Payment will be equal to \$100; or,
- (iv) if the Note Securities are not automatically called and the Reference Portfolio Return is lower than the Call Threshold and is nil or negative on the Final Valuation Date and the Reference Portfolio Return never falls below the Barrier on any day during the Barrier Measurement Period, the Maturity Redemption Payment will be equal to \$100; or
- (v) if the Note Securities are not automatically called and the Reference Portfolio Return is lower than the Call Threshold and is nil or negative on the Final Valuation Date and the Reference Portfolio Return falls below the Barrier on any day during the Barrier Measurement Period, the Maturity Redemption Payment will be equal to \$100 x [1 + Reference Portfolio Return].

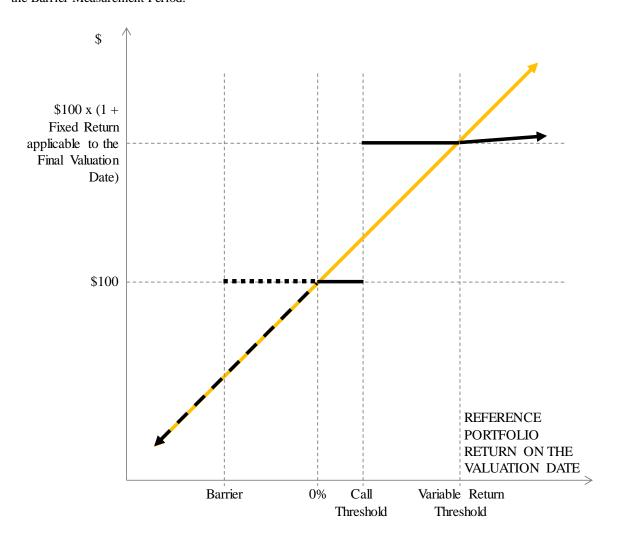
For greater certainty, for the purposes of determining if the Reference Portfolio Return has fallen below the Barrier on any day, the Reference Asset Returns used to calculate the Reference Portfolio Return are calculated using the Closing Level of the Reference Assets.

Investors should understand from the foregoing that they will be entitled to a single payment under the Note Securities on either the Maturity Date or a Call Date. If the Note Securities are automatically called, the investment in the Note Securities will terminate as of the applicable Call Date and as such, Holders will receive the Maturity Redemption Payment applicable to such Call Date and not the Maturity Redemption Payment that they would have otherwise been entitled to on a subsequent Call Date or on the Maturity Date if the Note Securities had not been called.

Notwithstanding the foregoing, the Maturity Redemption Payment will be subject to a minimum of 1% of the Principal Amount.

The Maturity Redemption Payment will be calculated using the formula set out above in this section. The following graph is based on the assumption the Note Securities have not been called on a Call Date and illustrates how the Maturity Redemption Payment is affected by the Reference Portfolio Return on the Final Valuation Date and during the Barrier Measurement Period. This graph illustrates the relationship between the Reference Portfolio Return, the Call Threshold, a hypothetical Variable Return Threshold, a hypothetical Participation Factor, the Maturity Redemption Payment and whether or not the Reference Portfolio Return falls below the Barrier on any day during the Barrier Measurement Period. The Participation Factor, as specified in the applicable Pricing Supplement, will impact the slope of the Maturity Redemption Payment when the Reference Portfolio Return is higher than the Variable Return Threshold on the Final Valuation Date. This graph must be read with the features specified in the relevant Pricing Supplement. There can be no assurance that the Final Level for any Reference Asset will be higher than its Initial Level and there can be no assurance that the Reference Portfolio Return will be positive or equal to or

higher than the Call Threshold on the Final Valuation Date or that it will not fall below the Barrier on any day during the Barrier Measurement Period.



- \$100 x (1 + Reference Portfolio Return)
- NBC Auto Callable Note Securities (Daily-Monitored Barrier):
  Maturity Redemption Payment
- NBC Auto Callable Note Securities (Daily-Monitored Barrier):
  Maturity Redemption Payment, Barrier not breached on any day during the Barrier Measurement Period
- NBC Auto Callable Note Securities (Daily-Monitored Barrier):
   Maturity Redemption Payment, Barrier breached on any day during the Barrier Measurement Period

See below under "Description of the Note Securities – Examples – NBC Auto Callable Note Securities (Daily-Monitored Barrier)" for examples of how the Maturity Redemption Payment will be calculated.

#### NBCAuto Callable Note Securities (Buffered)

The Maturity Redemption Payment per Note Security for NBC Auto Callable Note Securities (Buffered) will be as follows:

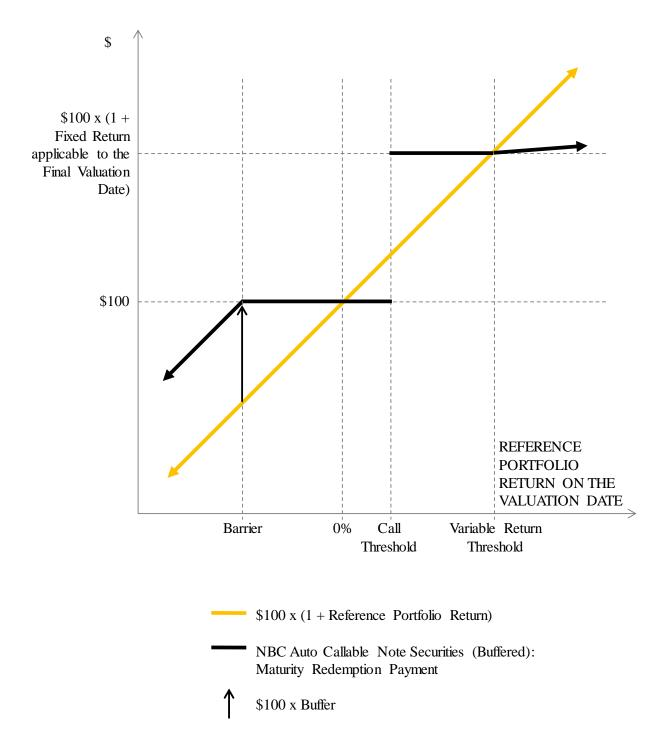
- (i) if the Reference Portfolio Return is equal to or higher than the Call Threshold on a Call Valuation Date, the Note Securities will be automatically called on the applicable Call Date and the Maturity Redemption Payment will be equal to \$100 x [1 + Fixed Return applicable to the given Call Valuation Date + Variable Return]; or
- (ii) if the Note Securities are not automatically called and the Reference Portfolio Return is equal to or higher than the Call Threshold on the Final Valuation Date, the Maturity Redemption Payment will be equal to \$100 x [1 + Fixed Return applicable to the Final Valuation Date + Variable Return]; or
- (iii) if the Note Securities are not automatically called and the Reference Portfolio Return is lower than the Call Threshold but equal to or higher than the Barrier on the Final Valuation Date, the Maturity Redemption Payment will be equal to \$100; or
- (iv) if the Note Securities are not automatically called and the Reference Portfolio Return is lower than the Call Threshold and is lower than the Barrier on the Final Valuation Date, the Maturity Redemption Payment will be equal to \$100 x [1 + Reference Portfolio Return + Buffer].

Investors should understand from the foregoing that they will be entitled to a single payment under the Note Securities on either the Maturity Date or a Call Date. If the Note Securities are automatically called, the investment in the Note Securities will terminate as of the applicable Call Date and as such, Holders will receive the Maturity Redemption Payment applicable to such Call Date and not the Maturity Redemption Payment that they would have otherwise been entitled to on a subsequent Call Date or on the Maturity Date if the Note Securities had not been called.

Notwithstanding the foregoing, the Maturity Redemption Payment will be subject to a minimum of 1% of the Principal Amount even if the Buffer is less than 1%.

The Maturity Redemption Payment will be calculated using the formula set out above in this section. The following graph is based on the assumption the Note Securities have not been called on a Call Date and illustrates how the Maturity Redemption Payment is affected by the Reference Portfolio Return on the Final Valuation Date. This graph illustrates the relationship between the Reference Portfolio Return, the Call Threshold, the Barrier, the Buffer, a hypothetical Variable Return Threshold, a hypothetical Participation Factor and the Maturity Redemption Payment. The Participation Factor, as specified in the applicable Pricing Supplement, will impact the slope of the Maturity Redemption Payment when the Reference Portfolio Return is higher than the Variable Return Threshold on the Final Valuation Date. This graph must be read with the features specified in the relevant Pricing Supplement. There can be no assurance that the Final Level for any Reference Asset will be higher than its Initial Level and there can be no assurance that the Reference Portfolio Return will be equal to or higher than the Call Threshold or equal to or higher than the Barrier on the Final Valuation Date.

For greater certainty, the Barrier for NBC Auto Callable Note Securities (Buffered) is a maturity-monitored Barrier.



See below under "Description of the Note Securities – Examples – NBC Auto Callable Note Securities (Buffered)" for examples of how the Maturity Redemption Payment will be calculated.

NBC Auto Callable Note Securities (Geared Buffer)

The Maturity Redemption Payment per Note Security for NBC Auto Callable Note Securities (Geared Buffer) will be as follows:

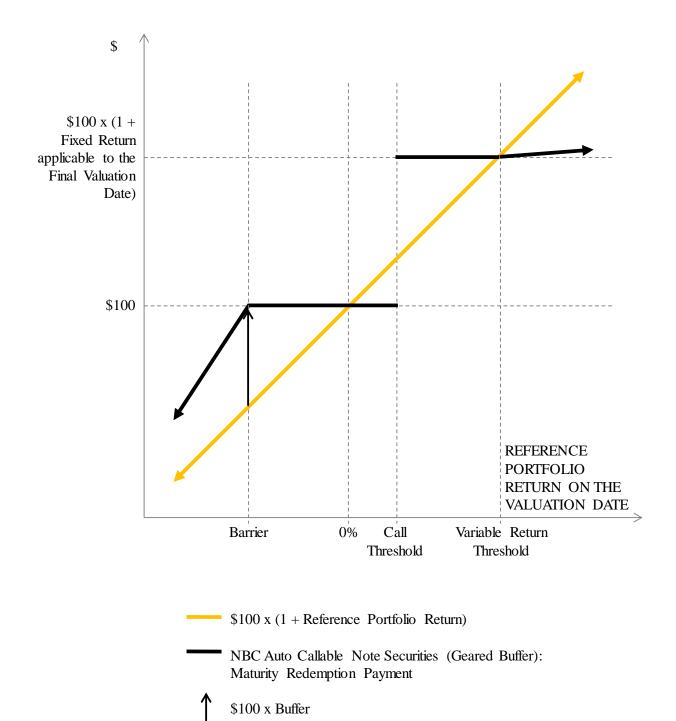
- (i) if the Reference Portfolio Return is equal to or higher than the Call Threshold on a Call Valuation Date, the Note Securities will be automatically called on the applicable Call Date and the Maturity Redemption Payment will be equal to \$100 x [1 + Fixed Return applicable to the given Call Valuation Date + Variable Return]; or
- (ii) if the Note Securities are not automatically called and the Reference Portfolio Return is equal to or higher than the Call Threshold on the Final Valuation Date, the Maturity Redemption Payment will be equal to \$100 x [1 + Fixed Return applicable to the Final Valuation Date + Variable Return]; or
- (iii) if the Note Securities are not automatically called and the Reference Portfolio Return is lower than the Call Threshold but equal to or higher than the Barrier on the Final Valuation Date, the Maturity Redemption Payment will be equal to \$100; or
- (iv) if the Note Securities are not automatically called and the Reference Portfolio Return is lower than the Call Threshold and is lower than the Barrier on the Final Valuation Date, the Maturity Redemption Payment will be equal to \$100 x [1 + (Reference Portfolio Return + Buffer) x Downside Participation Factor].

Investors should understand from the foregoing that they will be entitled to a single payment under the Note Securities on either the Maturity Date or a Call Date. If the Note Securities are automatically called, the investment in the Note Securities will terminate as of the applicable Call Date and as such, Holders will receive the Maturity Redemption Payment applicable to such Call Date and not the Maturity Redemption Payment that they would have otherwise been entitled to on a subsequent Call Date or on the Maturity Date if the Note Securities had not been called.

Notwithstanding the foregoing, the Maturity Redemption Payment will be subject to a minimum of 1% of the Principal Amount.

The Maturity Redemption Payment will be calculated using the formula set out above in this section. The following graph is based on the assumption the Note Securities have not been called on a Call Date and illustrates how the Maturity Redemption Payment is affected by the Reference Portfolio Return on the Final Valuation Date. This graph illustrates the relationship between the Reference Portfolio Return, the Call Threshold, the Barrier, the Buffer, a hypothetical Downside Participation Factor, a hypothetical Variable Return Threshold, a hypothetical Participation Factor and the Maturity Redemption Payment. The Participation Factor, as specified in the applicable Pricing Supplement, will impact the slope of the Maturity Redemption Payment when the Reference Portfolio Return is higher than the Variable Pricing Supplement, will impact the slope of the Maturity Redemption Payment when the Reference Portfolio Return is lower than the Barrier on the Final Valuation Date. This graph must be read with the features specified in the relevant Pricing Supplement. There can be no assurance that the Final Level for any Reference Asset will be higher than its Initial Level and there can be no assurance that the Reference Portfolio Return will be equal to or higher than the Call Threshold or equal to or higher than the Barrier on the Final Valuation Date.

For greater certainty, the Barrier for NBC Auto Callable Note Securities (Geared Buffer) is a maturity-monitored Barrier.



See below under "Description of the Note Securities – Examples – NBC Auto Callable Note Securities (Geared Buffer)" for examples of how the Maturity Redemption Payment will be calculated.

NBC Auto Callable Note Securities (Maturity-Monitored Barrier Plus)

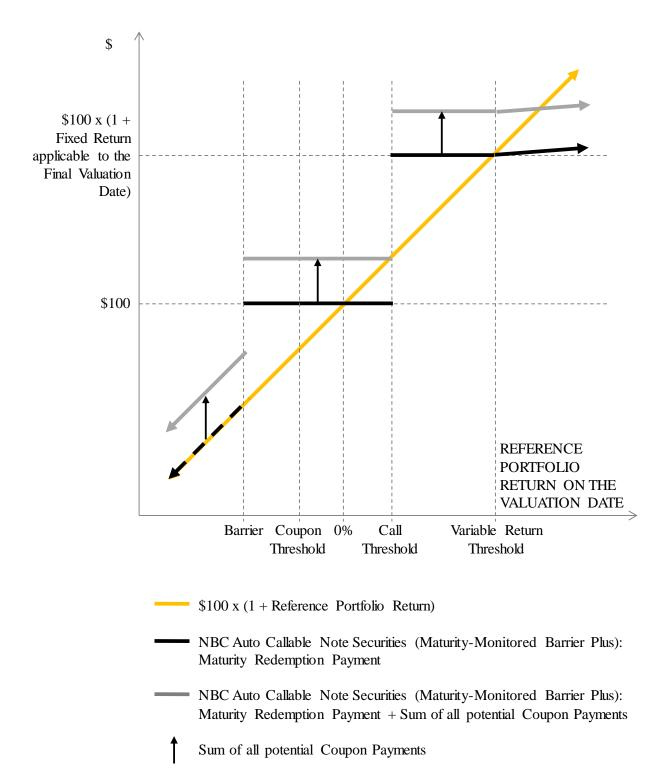
The Maturity Redemption Payment per Note Security for NBC Auto Callable Note Securities (Maturity-Monitored Barrier Plus) will be as follows:

- (i) if the Reference Portfolio Return is equal to or higher than the Call Threshold on a Call Valuation Date, the Note Securities will be automatically called on the applicable Call Date and the Maturity Redemption Payment will be equal to \$100 x [1 + Fixed Return applicable to the given Call Valuation Date + Variable Return]; or
- (ii) if the Note Securities are not automatically called and the Reference Portfolio Return is equal to or higher than the Call Threshold on the Final Valuation Date, the Maturity Redemption Payment will be equal to  $100 \times 100 \times 100$
- (iii) if the Note Securities are not automatically called and the Reference Portfolio Return is lower than the Call Threshold but equal to or higher than the Barrier on the Final Valuation Date, the Maturity Redemption Payment will be equal to \$100; or
- (iv) if the Note Securities are not automatically called and the Reference Portfolio Return is lower than the Call Threshold and is lower than the Barrier on the Final Valuation Date, the Maturity Redemption Payment will be equal to \$100 x [1 + Reference Portfolio Return].

Except for the Coupon Payments during the term of the Note Securities, investors should understand from the foregoing that they will be entitled to a single payment under the Note Securities on either the Maturity Date or a Call Date. If the Note Securities are automatically called, the investment in the Note Securities will terminate as of the applicable Call Date and as such, Holders will receive the Maturity Redemption Payment applicable to such Call Date and not the Maturity Redemption Payment that they would have otherwise been entitled to on a subsequent Call Date or on the Maturity Date if the Note Securities had not been called.

Notwithstanding the foregoing, the Maturity Redemption Payment will be subject to a minimum of 1% of the Principal Amount.

The Maturity Redemption Payment will be calculated using the formula set out above in this section. The following graph is based on the assumption the Note Securities have not been called on a Call Date and illustrates how the Maturity Redemption Payment is affected by the Reference Portfolio Return on the Final Valuation Date. This graph illustrates the relationship between the Reference Portfolio Return, the Call Threshold, the Barrier, a hypothetical Variable Return Threshold, a hypothetical Participation Factor, the Maturity Redemption Payment and a hypothetical sum of all potential Coupon Payments paid over the term of the Note Securities. The Participation Factor, as specified in the applicable Pricing Supplement, will impact the slope of the Maturity Redemption Payment when the Reference Portfolio Return is higher than the Variable Return Threshold on the Final Valuation Date. This graph must be read with the features specified in the relevant Pricing Supplement. There can be no assurance that the Final Level for any Reference Asset will be higher than its Initial Level and there can be no assurance that the Reference Portfolio Return will be equal to or higher than the Call Threshold or equal to or higher than the Barrier on the Final Valuation Date.



See below under "Description of the Note Securities – Examples – NBC Auto Callable Note Securities (Maturity-Monitored Barrier Plus)" for examples of how the Maturity Redemption Payment will be calculated.

# **Examples**

The following are hypothetical examples that illustrate how the Maturity Redemption Payment shall be calculated under different scenarios. These examples are included for illustration purposes only. The amounts, the time periods between each Call Date, and all other variables used in the following examples are hypothetical and are not forecasts or projections of the price performance of the Reference Assets, the Reference Portfolio or the performance of the Note Securities. No assurance can be given that the results shown in these examples will be achieved.

All of the examples assume a three-year term and a Call Date at each anniversary of the Issuance Date (for a total of two Call Dates) prior to the Maturity Date and are based on a Reference Portfolio composed of the following Reference Assets:

	Initial Level	Reference Asset Weight
Reference Asset 1	\$100.00	50%
Reference Asset 2	\$100.00	25%
Reference Asset 3	\$100.00	25%

# NBC Auto Callable Note Securities (No Barrier)

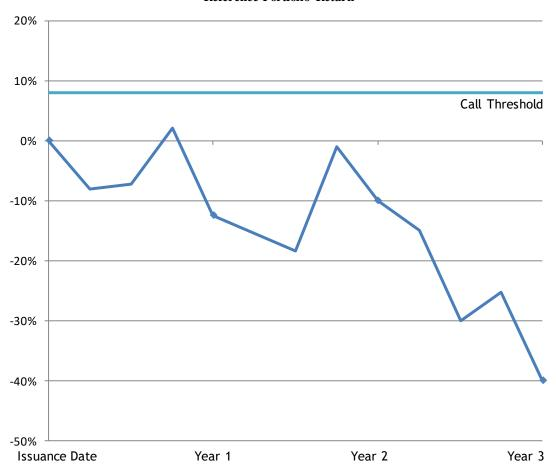
Each of the following hypothetical examples illustrates how the Maturity Redemption Payment is calculated using a Call Threshold of 8%, a Fixed Return of 12% on the Call Valuation Date (Year 1), a Fixed Return of 24% on the Call Valuation Date (Year 2), a Fixed Return of 36% on the Final Valuation Date (Year 3), a Variable Return Threshold equal to the applicable Fixed Return and a Participation Factor of 10%. These features are solely hypothetical.

**Example 1**: The Note Securities are not automatically called and on the Final Valuation Date (Year 3), the Reference Portfolio Return is lower than the Call Threshold and is negative.

Weighted

Date         Asset         Level         Asset Return         Asset Return         Portfolio Return         Fixed Return           Call Valuation Date (Year I)         1 \$80.00         -20.00%         -10.00%         -12.50%         12.00%           Call Valuation Date (Year I)         2 \$90.00         -10.00%         -2.50%         -12.50%         12.00%           Call Valuation Date (Year 2)         2 \$70.00         -30.00%         -7.50%         -10.00%         24.00%           Final Valuation Date (Year 3)         3 \$90.00         -10.00%         -2.50%         -10.00%         -40.00%         36.00%           Final Valuation Date (Year 3)         2 \$60.00         -40.00%         -10.00%         -40.00%         36.00%           The Reference Portfolio Return is equal to or above the Call Threshold on at least one Call Valuation Date or on the Final Valuation Date or Final Valuation Date         No         No           Fixed Return applicable to the given Call Valuation Date or Final Valuation Date or Final Valuation Date         N/A         N/A           Reference Portfolio Return is greater than the Variable Return         N/A           Variable Return         N/A           Waturity Redemption Payment         Sl00 x[1 + Reference Portfolio Return]         \$100 x[1 + Reference Portfolio Return]		Reference	Closing	Reference	Reference	Reference	
Call Valuation   Date (Year 1)   2   \$90.00   -10.00%   -2.50%   -12.50%   12.00%	Date		U				Fixed Return
Date (Year 1)		1	\$80.00	-20.00%	-10.00%		
Since   Sinc		2	\$90.00	-10.00%	-2.50%	-12.50%	12.00%
Call Valuation	Date (Year 1)	3	\$100.00	0.00%	0.00%		
Date (Year 2)	G 1177.1	1	\$100.00	0.00%	0.00%		
Second   S		2	\$70.00	-30.00%	-7.50%	-10.00%	24.00%
Final Valuation Date (Year 3)  2 \$60.00 -40.00% -10.00% -40.00% -40.00% 36.00%  The Reference Portfolio Return is equal to or above the Call Threshold on at least one Call Valuation Date or on the Final Valuation Date  Reference Portfolio Return on the Final Valuation Date (Year 3)  Fixed Return applicable to the given Call Valuation Date or Final Valuation Date  Reference Portfolio Return is greater than the Variable Return Threshold  No  Reference Portfolio Return is below the Call Threshold but is positive (Yes/No)  Maturity Redemption Payment  Si00x[1+Reference Portfolio Return] Si00x[1+40.00%] S60.00 Note Securities Return -40.00%	Date (Teal 2)	3	\$90.00	-10.00%	-2.50%		
Date (Year 3) 2 \$60.00 -40.00% -10.00% -40.00% 36.00%  The Reference Portfolio Return is equal to or above the Call Threshold on at least one Call Valuation Date or on the Final Valuation Date  Reference Portfolio Return on the Final Valuation Date or Final Valuation Date  Reference Portfolio Return is greater than the Variable Return Threshold  Reference Portfolio Return is greater than the Variable Return Threshold  No  Reference Portfolio Return is below the Call Threshold but is positive (Yes/No)  No  Sinox [1 + Reference Portfolio Return]  \$100 x [1 + 40.00%]  \$60.00  Note Securities Return -40.00%	Ein al Walantina	1	\$65.00	-35.00%	-17.50%		
The Reference Portfolio Return is equal to or above the Call Threshold on at least one Call Valuation Date or on the Final Valuation Date  Reference Portfolio Return on the Final Valuation Date (Year 3) Fixed Return applicable to the given Call Valuation Date or Final Valuation Date  Reference Portfolio Return is greater than the Variable Return Threshold  N/A  Reference Portfolio Return is below the Call Threshold but is positive (Yes/No)  No  Sl00 x[1 + Reference Portfolio Return] Sl00 x[1 - 40.00%] Securities Return  Note Securities Return -40.00%		2	\$60.00	-40.00%	-10.00%	-40.00%	36.00%
Threshold on at least one Call Valuation Date or on the Final Valuation Date  Reference Portfolio Return on the Final Valuation Date (Year 3)  Fixed Return applicable to the given Call Valuation Date or Final Valuation Date  Reference Portfolio Return is greater than the Variable Return Threshold  Variable Return  N/A  Reference Portfolio Return is below the Call Threshold but is positive (Yes/No)  Maturity Redemption Payment  No  \$100 x [1 + Reference Portfolio Return]  \$100 x [1 - 40.00%]  \$60.00  Note Securities Return  -40.00%	Date (Tear 3)	3	\$50.00	-50.00%	-12.50%		
Fixed Return applicable to the given Call Valuation Date or Final Valuation Date  Reference Portfolio Return is greater than the Variable Return N/A  Variable Return  N/A  Reference Portfolio Return is below the Call Threshold but is positive (Yes/No)  Maturity Redemption Payment  Maturity Redemption Payment  S100 x [1 + Reference Portfolio Return]  \$100 x [1 - 40.00%]  \$60.00  Note Securities Return  -40.00%	Threshold on a Valuation Date	nt least one C	Call Valuati	on Date or on th	e Final		
Reference Portfolio Return is greater than the Variable Return Threshold  Variable Return  N/A  Reference Portfolio Return is below the Call Threshold but is positive (Yes/No)  Maturity Redemption Payment  Sinox [1 + Reference Portfolio Return]  \$100 x [1 + 40.00%]  \$60.00  Note Securities Return  -40.00%						-40.00%	
Threshold  Variable Return  Reference Portfolio Return is below the Call Threshold but is positive (Yes/No)  No  S100 x [1 + Reference Portfolio Return]  S100 x [1 - 40.00%]  \$60.00  Note Securities Return  -40.00%					N/A		
Reference Portfolio Return is below the Call Threshold but is positive (Yes/No)     No       Maturity Redemption Payment $$100 \times [1 + \text{Reference Portfolio Return}]$$ Mode Securities Return $$100 \times [1 - 40.00\%]$$ 1     \$100 \times [1 - 40.00\%]\$       1     \$100 \times [1 - 40.00\%]\$       1     \$100 \times [1 - 40.00\%]\$	_				N/A		
	Variable Return				N/A		
Return					No		
\$100 x[1 - 40.00%]   \$60.00     Note Securities Return   -40.00%				<u> </u>			
Note Securities Return -40.00%	Maturity Redemption Payment				\$100 x [1 - 40.00%]		
						\$60.	00
Annualized Compounded Return -15.66%	Note Securities	s Return				-40.0	0%
	Annualized Compounded Return				-15.60	5%	

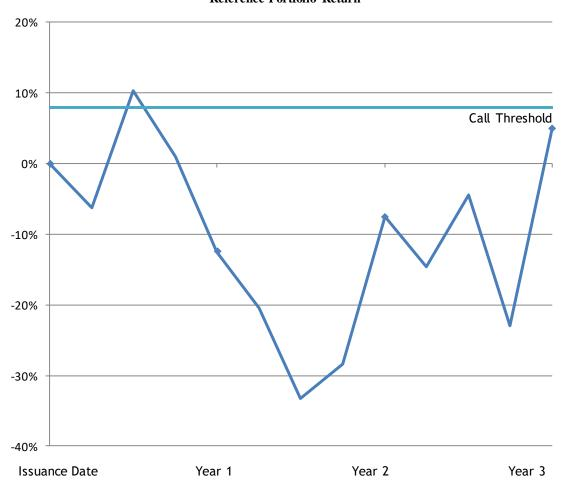
# Reference Portfolio Return



**Example 2:** The Note Securities are not automatically called and on the Final Valuation Date (Year 3), the Reference Portfolio Return is lower than the Call Threshold but is positive.

Reference					Weighted		
Call Valuation   1   \$80.00   -20.00%   -10.00%   -12.50%   12.00%     Date (Year 1)   2   \$90.00   -10.00%   -2.50%   -12.50%   12.00%     Call Valuation   1   \$90.00   -10.00%   -5.00%   -5.00%     Call Valuation   2   \$100.00   0.00%   0.00%   -7.50%   24.00%     Date (Year 2)   2   \$100.00   0.00%   0.00%   -7.50%   24.00%     Final Valuation   1   \$110.00   10.00%   5.00%     Final Valuation   2   \$100.00   0.00%   0.00%   5.00%     Final Valuation   2   \$100.00   0.00%   0.00%   5.00%     The Reference Portfolio Return is equal to or above the Call Threshold on at least one Call Valuation Date or on the Final Valuation Date     Reference Portfolio Return on the Final Valuation Date (Year 3)   5.00%     Fixed Return applicable to the given Call Valuation Date or Final Valuation Date     Reference Portfolio Return is greater than the Variable Return   N/A     Reference Portfolio Return is below the Call Threshold but is positive (Yes/No)   Yes			_				
Call Valuation   2   \$90.00   -10.00%   -2.50%   -12.50%   12.00%	Date	Asset		Asset Return	Asset Return	Portfolio Return	Return
Date (Year 1)	Call Valuation	1	\$80.00	-20.00%	-10.00%		
Call Valuation		2	\$90.00	-10.00%	-2.50%	-12.50%	12.00%
Call Valuation Date (Year 2) 2 \$100.00 0.00% 0.00% -7.50% 24.00%    Substituting the content of		3	\$100.00	0.00%	0.00%		
Date (Year 2) 2 \$100.00 0.00% 0.00% -7.50% 24.00%   3 \$90.00 -10.00% -2.50%    Final Valuation	Call Valuation	1	\$90.00	-10.00%	-5.00%		
Final Valuation Date (Year 3)  The Reference Portfolio Return is equal to or above the Call Threshold on at least one Call Valuation Date or on the Final Valuation Date  Reference Portfolio Return on the Final Valuation Date or Final Valuation Date  Reference Portfolio Return is greater than the Variable Return Threshold  Variable Return  N/A  Reference Portfolio Return is below the Call Threshold but is positive (Yes/No)  Maturity Redemption Payment  S100.00  Note Securities Return  0.00%		2	\$100.00	0.00%	0.00%	-7.50%	24.00%
Final Valuation Date (Year 3)  2 \$100.00 0.00% 0.00% 5.00% 36.00%  The Reference Portfolio Return is equal to or above the Call Threshold on at least one Call Valuation Date or on the Final Valuation Date  Reference Portfolio Return on the Final Valuation Date (Year 3)  Fixed Return applicable to the given Call Valuation Date or Final Valuation Date  Reference Portfolio Return is greater than the Variable Return Threshold  N/A  Reference Portfolio Return is below the Call Threshold but is positive (Yes/No)  Reference Portfolio Return is below the Call Threshold but is positive (Yes/No)  N/A  Reference Portfolio Return is below the Call Threshold but is positive (Yes/No)  N/A  N/A  N/A  N/A	. ,	3	\$90.00	-10.00%	-2.50%		
Date (Year 3)  2 \$100.00 0.00% 0.00% 5.00% 36.00%  The Reference Portfolio Return is equal to or above the Call Threshold on at least one Call Valuation Date or on the Final Valuation Date  Reference Portfolio Return on the Final Valuation Date (Year 3) Fixed Return applicable to the given Call Valuation Date or Final Valuation Date  Reference Portfolio Return is greater than the Variable Return Threshold  N/A  Reference Portfolio Return is below the Call Threshold but is positive (Yes/No)  Maturity Redemption Payment  \$100.00  Note Securities Return  0.00%	Final Valuation	1	\$110.00	10.00%	5.00%		
The Reference Portfolio Return is equal to or above the Call Threshold on at least one Call Valuation Date or on the Final Valuation Date  Reference Portfolio Return on the Final Valuation Date (Year 3)  Fixed Return applicable to the given Call Valuation Date or Final Valuation Date  Reference Portfolio Return is greater than the Variable Return Threshold  N/A  Variable Return  N/A  Reference Portfolio Return is below the Call Threshold but is positive (Yes/No)  Maturity Redemption Payment  \$100.00  Note Securities Return  0.00%		2	\$100.00	0.00%	0.00%	5.00%	36.00%
Threshold on at least one Call Valuation Date or on the Final Valuation Date  Reference Portfolio Return on the Final Valuation Date (Year 3) 5.00%  Fixed Return applicable to the given Call Valuation Date or Final Valuation Date  Reference Portfolio Return is greater than the Variable Return N/A  Threshold  Variable Return  N/A  Reference Portfolio Return is below the Call Threshold but is positive (Yes/No)  Maturity Redemption Payment  \$100.00  Note Securities Return  0.00%		3	\$100.00	0.00%	0.00%		
Fixed Return applicable to the given Call Valuation Date or Final Valuation Date  Reference Portfolio Return is greater than the Variable Return Threshold  Variable Return  N/A  Variable Return  N/A  Reference Portfolio Return is below the Call Threshold but is positive (Yes/No)  Maturity Redemption Payment  \$100.00  Note Securities Return  0.00%	Threshold on	at least one C				No	
Fixed Return applicable to the given Call Valuation Date or Final Valuation Date  Reference Portfolio Return is greater than the Variable Return Threshold  Variable Return  N/A  Variable Return  N/A  Reference Portfolio Return is below the Call Threshold but is positive (Yes/No)  Maturity Redemption Payment  \$100.00  Note Securities Return  0.00%	Reference Por	rtfolio Returr	on the Fin	al Valuation Da	te (Year 3)	5.00%	
Threshold  Variable Return  Reference Portfolio Return is below the Call Threshold but is positive (Yes/No)  Maturity Redemption Payment  \$100.00  Note Securities Return  0.00%	Fixed Return applicable to the given Call Valuation Date or Final					N/A	
Reference Portfolio Return is below the Call Threshold but is positive (Yes/No)  Maturity Redemption Payment  \$100.00  Note Securities Return  0.00%	S				N/A		
Maturity Redemption Payment \$100.00  Note Securities Return 0.00%	Variable Return					N/A	
Note Securities Return 0.00%						Yes	
	Maturity Red	Maturity Redemption Payment					1
Annualized Compounded Return 0.00%	Note Securitie	es Return				0.00%	
	Annualized Compounded Return				0.00%		

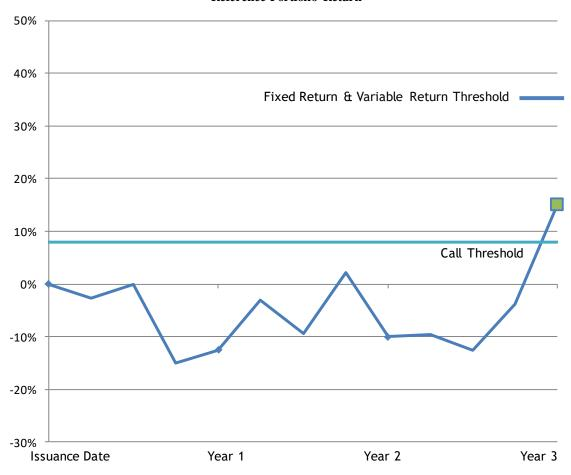
# Reference Portfolio Return



Example 3: The Note Securities are not automatically called and on the Final Valuation Date (Year 3), the Reference Portfolio Return is higher than the Call Threshold but lower than the Variable Return Threshold.

	D . C	Class's a	D. C	Weighted Reference	D.C	
Date	Reference Asset	Closing Level	Reference Asset Return		Reference Portfolio Return	Fixed Return
	1	\$80.00	-20.00%	-10.00%		
Call Valuation	2	\$90.00	-10.00%	-2.50%	-12.50%	12.00%
Date (Year 1)	3	\$100.00	0.00%	0.00%		
a	1	\$100.00	0.00%	0.00%		
Call Valuation Date (Year 2)	2	\$70.00	-30.00%	-7.50%	-10.00%	24.00%
Date (Teal 2)	3	\$90.00	-10.00%	-2.50%		
Ein-1 W-1ti	1	\$130.00	30.00%	15.00%		
Final Valuation Date (Year 3)	2	\$90.00	-10.00%	-2.50%	15.00%	36.00%
	3	\$110.00	10.00%	2.50%		
	at least one C		al to or above the on Date or on th		Yes, on the Final Valuation Date (Year 3).	
Reference Por	tfolio Returi	n on the Fin	al Valuation Da	ite (Year 3)	15.00%	
Fixed Return applicable to the given Call Valuation Date or Final Valuation Date				36.00%		
Reference Portfolio Return is greater than the Variable Return Threshold				No		
Variable Return				0%		
Reference Portfolio Return is below the Call Threshold but is positive (Yes/No)  N/A					Λ	
					\$100 x [1 + Fixed R Retu	
Maturity Redemption Payment			\$100 x [1 + 36.00% + 0.00%]			
					\$136.	00
Note Securitie	s Return				36.00	)%
Annualized Compounded Return			10.79%			

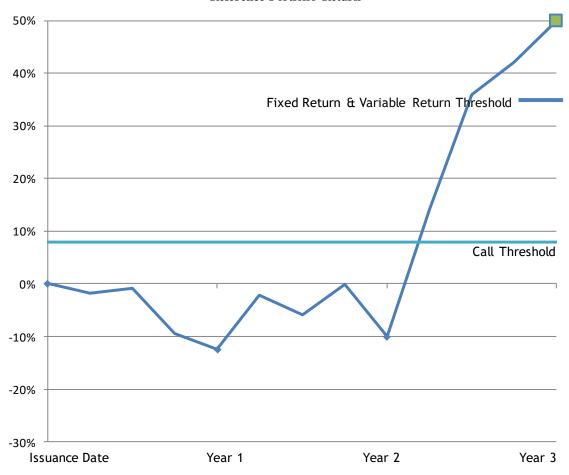
# Reference Portfolio Return



**Example 4:** The Note Securities are not automatically called and on the Final Valuation Date (Year 3), the Reference Portfolio Return is higher than the Call Threshold and the Variable Return Threshold.

Date	Reference Asset	Closing Level	Reference Asset Return	Weighted Reference Asset Return	Reference Portfolio Return	Fixed Return
Call Valuation	1	\$80.00	-20.00%	-10.00%		
Date (Year 1)	2	\$90.00	-10.00%	-2.50%	-12.50%	12.00%
	3	\$100.00	0.00%	0.00%		
Call Valuation	1	\$100.00	0.00%	0.00%		
Date (Year 2)	2	\$70.00	-30.00%	-7.50%	-10.00%	24.00%
	3	\$90.00	-10.00%	-2.50%		
Final Valuation	1	\$160.00	60.00%	30.00%		
Date (Year 3)	2	\$130.00	30.00%	7.50%	50.00%	36.00%
	3	\$150.00	50.00%	12.50%		
The Reference Portfolio Return is equal to or above the Call Threshold on at least one Call Valuation Date or on the Final Valuation Date					Yes, on the Final Valuation Date (Year 3).	
Reference Portfolio Return on the Final Valuation Date (Year 3)			te (Year 3)	50.00%		
Fixed Return applicable to the given Call Valuation Date or Final Valuation Date			36.00%			
Reference Port	tfolio Returi	ı is greater	than the Varial	ole Return	Yes	S
Variable Return		Participation Factor x [Reference Portfolio Return -Variable Return Threshold] 10% x [50.00% - 36.00%]				
				1.40%		
Reference Portpositive (Yes/N		ı is below th	e Call Thresho	ld but is	N/A	A
Maturity Redemption Payment			\$100 x [1 + Fixed Return + Variable Return]			
			$100 \times [1 + 36.00\% + 1.40\%]$			
					\$137	.40
Note Securities	s Return				37.40	)%
Annualized Co	mpounded R	eturn			11.17	7%

# Reference Portfolio Return

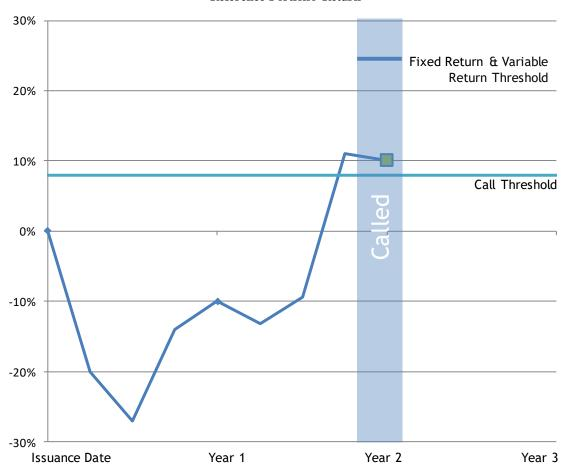


**Example 5:** The Reference Portfolio Return is higher than the Call Threshold on the Call Valuation Date (Year 2) and the Note Securities are automatically called but the Reference Portfolio Return is lower than the Variable Return Threshold.

				Weighted		
	Reference	Closing	Reference	Reference	Reference	
Date	Asset	Level	Asset Return	Asset Return	Portfolio Return	Fixed Return
C II V 1 · ·	1	\$90.00	-10.00%	-5.00%		
Call Valuation Date (Year 1)	2	\$90.00	-10.00%	-2.50%	-10.00%	12.00%
Date (Teal 1)	3	\$90.00	-10.00%	-2.50%		
C-11 V-1	1	\$120.00	20.00%	10.00%		
Call Valuation Date (Year 2)	2	\$110.00	10.00%	2.50%	10.00%	24.00%
Date (Tear 2)	3	\$90.00	-10.00%	-2.50%		

Final Valuation Date (Year 3)

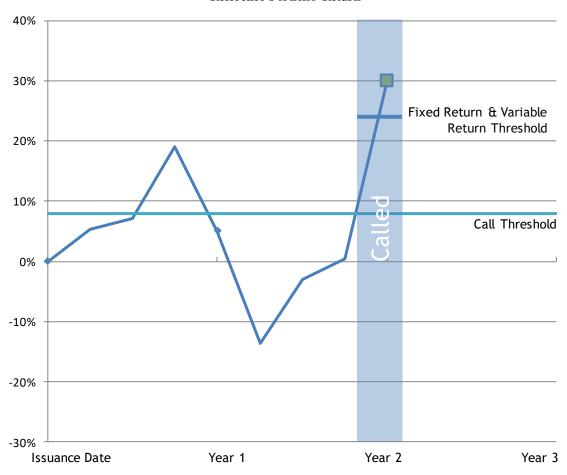
The Reference Portfolio Return is equal to or above the Call Threshold on at least one Call Valuation Date or on the Final Valuation Date	Yes, on Call Valuation Date (Year 2). The Note Securities are called automatically.
Reference Portfolio Return on Call Valuation Date (Year 2)	10.00%
Fixed Return applicable to the given Call Valuation Date or Final Valuation Date	24.00%
Reference Portfolio Return is greater than the Variable Return Threshold	No
Variable Return	0%
Reference Portfolio Return is below the Call Threshold but is positive (Yes/No)	N/A
	\$100 x [1 + Fixed Return + Variable Return]
Maturity Redemption Payment	\$100 x [1 + 24.00% + 0.00%]
	\$124.00
Note Securities Return	24.00%
Annualized Compounded Return	11.36%



<u>Example 6</u>: The Reference Portfolio Return is higher than the Call Threshold on the Call Valuation Date (Year 2), the Note Securities are automatically called and the Reference Portfolio Return is higher than the Variable Return Threshold.

Date	Reference Asset	Closing Level	Reference Asset Return	Weighted Reference Asset Return	Reference Portfolio Return	Fixed Return
Call Valuation	1	\$110.00	10.00%	5.00%		
Date (Year 1)	2	\$110.00	10.00%	2.50%	5.00%	12.00%
Date (Tear 1)	3	\$90.00	-10.00%	-2.50%		
Call Valuation Date (Year 2)	1	\$140.00	40.00%	20.00%		
	2	\$130.00	30.00%	7.50%	30.00%	24.00%
Date (Tear 2)	3	\$110.00	10.00%	2.50%		
Final Valuation Date (Year 3)						
	at least one C		al to or above the		Yes, on Call Valuati The Note Securi automat	ties are called

The Reference Portfolio Return is equal to or above the Call Threshold on at least one Call Valuation Date or on the Final Valuation Date	Yes, on Call Valuation Date (Year 2). The Note Securities are called automatically.
Reference Portfolio Return on Call Valuation Date (Year 2)	30.00%
Fixed Return applicable to the given Call Valuation Date or Final Valuation Date	24.00%
Reference Portfolio Return is greater than the Variable Return Threshold	Yes
Variable Return	Participation Factor x [Reference Portfolio Return -Variable Return Threshold]
varianc Ketti ii	10% x [30.00% - 24.00%]
	0.60%
Reference Portfolio Return is below the Call Threshold but is positive (Yes/No)	N/A
	\$100 x [1 + Fixed Return + Variable Return]
Maturity Redemption Payment	\$100 x [1 + 24.00% + 0.60%]
	\$124.60
Note Securities Return	24.60%
Annualized Compounded Return	11.62%



<u>Example 7</u>: The Reference Portfolio Return is higher than the Call Threshold on the Call Valuation Date (Year 1), the Note Securities are automatically called and the Reference Portfolio Return is higher than the Variable Return Threshold.

Reference

Reference

Asset

Date

Closing

Level

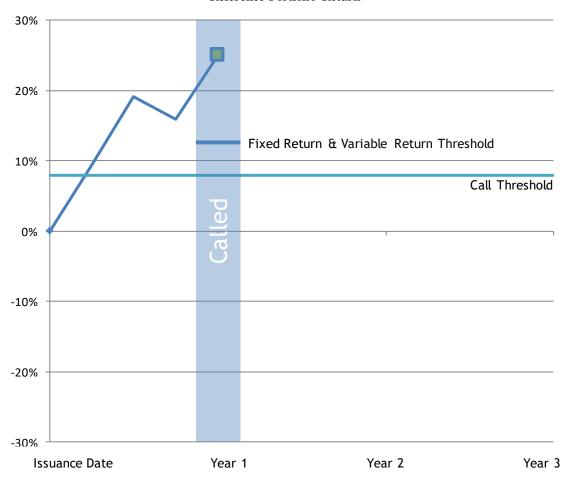
Weighted

Reference

Reference

**Fixed Return** 

	1	\$115.00	15.00%	7.50%				
Call Valuation Date (Year 1)	2	\$130.00	30.00%	7.50%	25.00%	12.00%		
Date (Teal 1)	3	\$140.00	40.00%	10.00%				
Call Valuation Date (Year 2)								
Final Valuation Date (Year 3)								
The Reference Port Threshold on at lea Valuation Date		Yes, on Call Valuation Date (Year 1). The Note Securities are called automatically.						
Reference Portfolio	Return	1)	25.00%					
Fixed Return applic Valuation Date	Fixed Return applicable to the given Call Valuation Date or Final Valuation Date					12.00%		
Reference Portfolio Threshold	Reference Portfolio Return is greater than the Variable Return Threshold					Yes		
Variable Return					Portfolio Return	etor x [Reference -Variable Return shold]		
variable Retain					10% x [25.00% - 12.00%]			
					1.3	0%		
Reference Portfolio positive (Yes/No)	Return	ut is	N/A					
						Return + Variable urn]		
Maturity Redemption	on Paymo		\$100 x [1 + 12.	.00% + 1.30%]				
					\$11	3.30		
			Note Securities Return					
Note Securities Re	turn				13.3	30%		

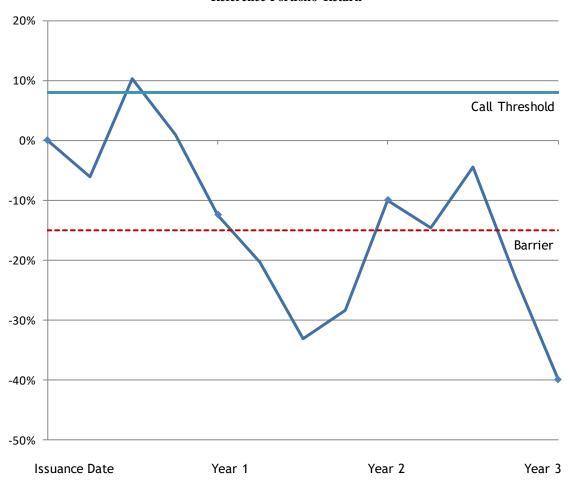


NBC Auto Callable Note Securities (Maturity-Monitored Barrier)

Each of the following hypothetical examples illustrates how the Maturity Redemption Payment is calculated using a Call Threshold of 8%, a Fixed Return of 12% on the Call Valuation Date (Year 1), a Fixed Return of 24% on the Call Valuation Date (Year 2), a Fixed Return of 36% on the Final Valuation Date (Year 3), a Variable Return Threshold equal to the applicable Fixed Return, a Participation Factor of 10% and a Barrier of -15%. These features are solely hypothetical.

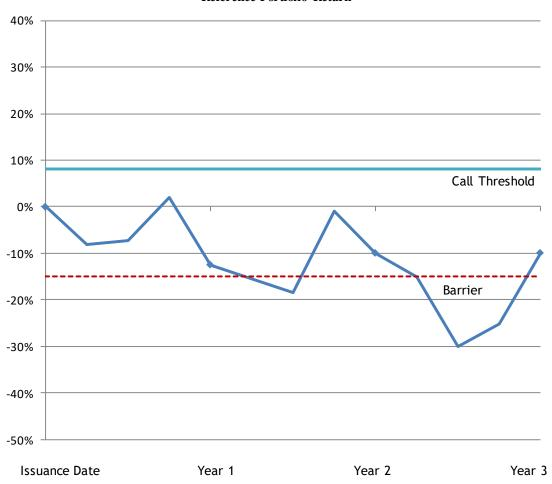
**Example 1:** The Note Securities are not automatically called and on the Final Valuation Date (Year 3), the Reference Portfolio Return is lower than the Call Threshold and the Barrier.

_	Reference	Closing	Reference	Weighted Reference	Reference	
Date	Asset	Level	Asset Return	Asset Return	Portfolio Return	Fixed Return
Call Valuation	1	\$80.00	-20.00%	-10.00%	10.70	1.000
Date (Year 1)	2	\$90.00	-10.00%	-2.50%	-12.50%	12.00%
	3	\$100.00	0.00%	0.00%		
Call Valuation	1	\$100.00	0.00%	0.00%	10.00	• • • • • • •
Date (Year 2)	2	\$70.00	-30.00%	-7.50%	-10.00%	24.00%
	3	\$90.00	-10.00%	-2.50%		
Final Valuation	1	\$65.00	-35.00%	-17.50%		
Date (Year 3)	2	\$60.00	-40.00%	-10.00%	-40.00%	36.00%
	3	\$50.00	-50.00%	-12.50%		
Threshold on a Valuation Date Reference Por Fixed Return a Valuation Date Reference Por Threshold  Variable Return	e tfolio Returi applicable to t e e tfolio Returi	No -40.00% N/A N/A N/A				
Barrier breach	hed (Yes/No)		Yes	S		
Maturity Rede	mntion Pove	\$100 x [1 + Refer Retu				
Maturity Keue	mpuon r ayn	<u></u>			\$100 x [1 -	40.00%]
					\$60.	00
Note Securitie	es Return				-40.0	0%
Annualized Co	ompounded R	eturn			-15.60	5%



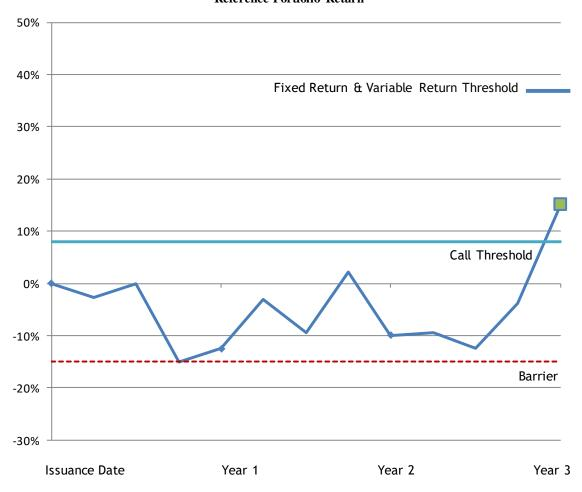
 $\underline{\textbf{Example 2}}$ : The Note Securities are not automatically called and on the Final Valuation Date (Year 3), the Reference Portfolio Return is lower than the Call Threshold but equal to or higher than the Barrier.

Date	Reference Asset	Closing Level	Reference Asset Return	Weighted Reference Asset Return	Reference Portfolio Return	Fixed Return
	1	\$80.00	-20.00%	-10.00%		
Call Valuation Date (Year 1)	2	\$90.00	-10.00%	-2.50%	-12.50%	12.00%
	3	\$100.00	0.00%	0.00%		
Call Valuation	1	\$100.00	0.00%	0.00%		
Date (Year 2)	2	\$70.00	-30.00%	-7.50%	-10.00%	24.00%
	3	\$90.00	-10.00%	-2.50%		
Final Valuation	1	\$90.00	-10.00%	-5.00%		
Date (Year 3)	2	\$90.00	-10.00%	-2.50%	-10.00%	36.00%
	3	\$90.00	-10.00%	-2.50%		
The Reference Threshold on a Valuation Date Reference Por Fixed Return a Valuation Date Reference Por Threshold  Variable Return	at least one C e tfolio Return applicable to t e tfolio Return	No -10.00 N/A N/A	)% A			
Barrier breach	hed (Yes/No)	No				
Maturity Rede	mption Payn	\$100.	00			
Note Securitie	s Return				0.00	%
Annualized Co	mpounded R	eturn			0.00	%



<u>Example 3</u>: The Note Securities are not automatically called and on the Final Valuation Date (Year 3), the Reference Portfolio Return is higher than the Call Threshold but lower than the Variable Return Threshold.

Date	Reference Asset	Closing Level	Reference Asset Return	Weighted Reference Asset Return	Reference Portfolio Return	Fixed Return
Call Walantin	1	\$80.00	-20.00%	-10.00%		
Call Valuation Date (Year 1)	2	\$90.00	-10.00%	-2.50%	-12.50%	12.00%
	3	\$100.00	0.00%	0.00%		
Call Valuation	1	\$100.00	0.00%	0.00%		
Date (Year 2)	2	\$70.00	-30.00%	-7.50%	-10.00%	24.00%
	3	\$90.00	-10.00%	-2.50%		
Final Valuation	1	\$130.00	30.00%	15.00%		
Date (Year 3)	2	\$90.00	-10.00%	-2.50%	15.00%	36.00%
	3	\$110.00	10.00%	2.50%		
The Reference Threshold on a Valuation Date Reference Por Fixed Return a Valuation Date Reference Por Threshold  Variable Return	at least one C e tfolio Return applicable to e tfolio Return	e Final te (Year 3) ate or Final	Yes, on the Final Valuation Date (Year 3).  15.00%  36.00%			
Barrier breacl		0% N/A				
Motunity Dada	mntion Do		\$100 x [1 + Fixed R Return			
Maturity Rede	mption Payn	lent			\$100 x [1 + 36.0	0% + 0.00%]
					\$136.	00
Note Securitie	s Return				36.00	9%
Annualized Co	ompounded R	eturn			10.79	%

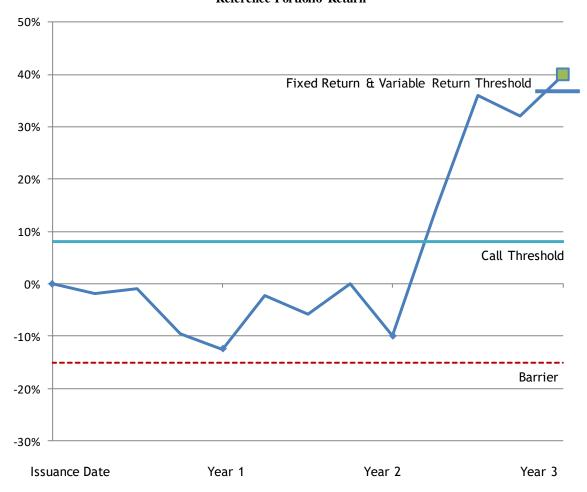


**Example 4:** The Note Securities are not automatically called and on the Final Valuation Date (Year 3), the Reference Portfolio Return is higher than the Call Threshold and the Variable Return Threshold.

Date	Reference Asset	Closing Level	Reference Asset Return	Weighted Reference Asset Return	Reference Portfolio Return	Fixed Return	
	1	\$80.00	-20.00%	-10.00%			
Call Valuation Date (Year 1)	2	\$90.00	-10.00%	-2.50%	-12.50%	12.00%	
Date (Teal 1)	3	\$100.00	0.00%	0.00%			
C II V 1	1	\$100.00	0.00%	0.00%			
Call Valuation Date (Year 2)	2	\$70.00	-30.00%	-7.50%	-10.00%	24.00%	
Date (Tear 2)	3	\$90.00	-10.00%	-2.50%			
E. 1271 C.	1	\$160.00	60.00%	30.00%			
Final Valuation Date (Year 3)	2	\$130.00	30.00%	7.50%	40.00%	36.00%	
Date (Tear 3)	3	\$110.00	10.00%	2.50%			
The Reference Threshold on Valuation Date Reference Poi	at least one ( e	e Final	Yes, on the Final Valuation Date (Year 3).				
Fixed Return a		the given Ca	all Valuation Da	te or Final	36.00%		
Reference Por	rtfolio Returi	ı is greater	than the Varial	ole Return	Yes	S	
					Participation Factor x [Reference		
					Portfolio Return - Variable Return		
Variable Retu	rn				Threshold] 10% x [40.00% - 36.00%]		
					0.40%		
					0.40	,,,	
Barrier breac	hed (Yes/No)	N/A	<u> </u>				
	(()						
					\$100 x [1 + Fixed R	eturn + Variable	
Mada de Bala					Retu		
Maturity Rede	empuon Payn 	ient			\$100 x [1 + 36.0	0% + 0.40%]	
					\$136.	.40	
Note Securitie	es Return				36.40	)%	

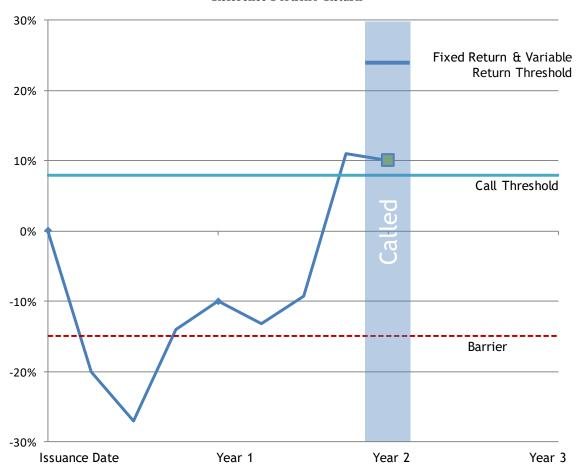
10.90%

Annualized Compounded Return



<u>Example 5</u>: The Reference Portfolio Return is higher than the Call Threshold on the Call Valuation Date (Year 2) and the Note Securities are automatically called but the Reference Portfolio Return is lower than the Variable Return Threshold.

Date	Reference Asset	Closing Level	Reference Asset Return	Weighted Reference Asset Return	Reference Portfolio Return	Fixed Return
C-11 V-14:	1	\$90.00	-10.00%	-5.00%		
Call Valuation Date (Year 1)	2	\$90.00	-10.00%	-2.50%	-10.00%	12.00%
	3	\$90.00	-10.00%	-2.50%		
Call Valuation	1	\$120.00	20.00%	10.00%		
Date (Year 2)	2	\$110.00	10.00%	2.50%	10.00%	24.00%
	3	\$90.00	-10.00%	-2.50%		
Final Valuation Date (Year 3)						
The Reference Threshold on a Valuation Date	at least one C	Yes, on Call Valuation Date (Year 2). The Note Securities are called automatically.				
Reference Por	tfolio Returr	10.00	%			
Fixed Return a Valuation Date		the given Ca	all Valuation Da	te or Final	24.00%	
Reference Por Threshold	tfolio Returr	ı is greater	than the Varial	ole Return	No	
Variable Retu	rn	0%				
Barrier breac	hed (Yes/No)	N/A	Λ			
M. C. T. D.		\$100 x [1 + Fixed R Retu				
Maturity Rede	mption Paym	lent			\$100 x [1 + 24.0	0% + 0.00%]
					\$124.	00
Note Securitie	s Return				24.00	0%
Annualized Co	ompounded R	eturn			11.36	5%



<u>Example 6</u>: The Reference Portfolio Return is higher than the Call Threshold on the Call Valuation Date (Year 2), the Note Securities are automatically called and the Reference Portfolio Return is higher than the Variable Return Threshold.

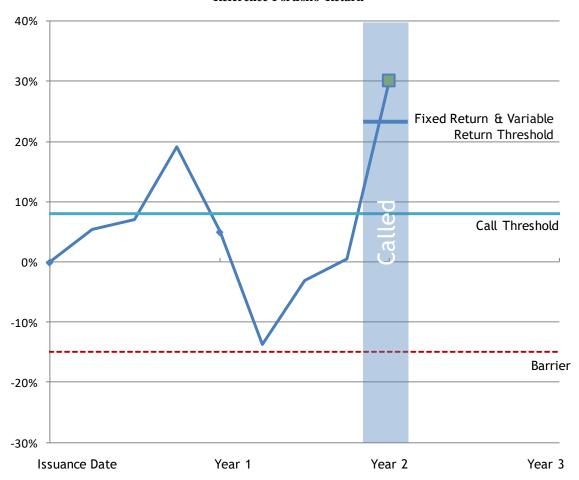
Date	Reference Asset	Closing Level	Reference Asset Return	Weighted Reference Asset Return	Reference Portfolio Return	Fixed Return
C-11 V-14:	1	\$110.00	10.00%	5.00%		
Call Valuation Date (Year 1)	2	\$110.00	10.00%	2.50%	5.00%	12.00%
Date (Teal 1)	3	\$90.00	-10.00%	-2.50%		
~ " · · · ·	1	\$140.00	40.00%	20.00%		
Call Valuation Date (Year 2)	2	\$130.00	30.00%	7.50%	30.00%	24.00%
Date (Tear 2)	3	\$110.00	10.00%	2.50%		
Final Valuation Date (Year 3)						

The Reference Portfolio Return is equal to or above the Call Threshold on at least one Call Valuation Date or on the Final Valuation Date	Yes, on Call Valuation Date (Year 2). The Note Securities are called automatically.
Reference Portfolio Return on Call Valuation Date (Year 2)	30.00%
Fixed Return applicable to the given Call Valuation Date or Final Valuation Date	24.00%

Reference Portfolio Return is greater than the Variable Return Threshold	Yes
	Participation Factor x [Reference
	Portfolio Return - Variable Return
Variable Return	Threshold]
	10% x [30.00% - 24.00%]
	0.60%

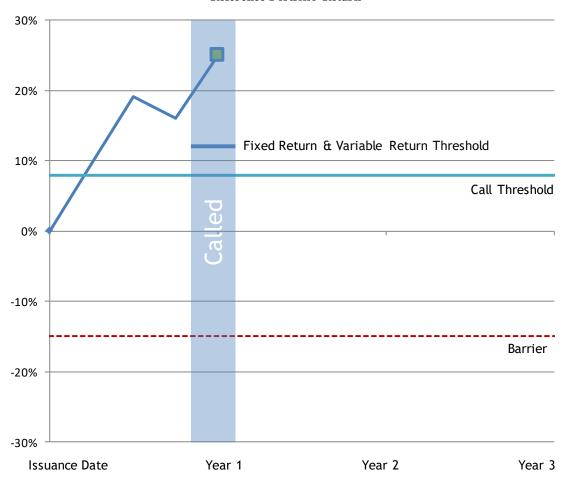
Barrier breached (Yes/No) N/A	Barrier breached (Yes/No)	N/A
-------------------------------	---------------------------	-----

Motovity Dedougation Dogwood	\$100 x [1 + Fixed Return + Variable Return]
Maturity Redemption Payment	\$100 x [1 + 24.00% + 0.60%]
	\$124.60
Note Securities Return	24.60%
Annualized Compounded Return	11.62%



<u>Example 7</u>: The Reference Portfolio Return is higher than the Call Threshold on the Call Valuation Date (Year 1), the Note Securities are automatically called and the Reference Portfolio Return is higher than the Variable Return Threshold.

Date	Reference Asset	Closing Level	Reference Asset Return	Weighted Reference Asset Return	Reference Portfolio Return	Fixed Return	
C 11 X/ 1 - 4:	1	\$115.00	15.00%	7.50%			
Call Valuation Date (Year 1)	2	\$130.00	30.00%	7.50%	25.00%	12.00%	
Date (Tear 1)	3	\$140.00	40.00%	10.00%			
Call Valuation Date (Year 2)							
Date (Teal 2)							
Final Valuation Date (Year 3)							
	at least one C		al to or above th on Date or on th		Yes, on Call Valuati The Note Securi automat	ities are called	
Reference Por	rtfolio Returi	n on Call Va	luation Date (Y	ear 1)	25.00%		
Fixed Return Valuation Dat		the given Ca	all Valuation Da	te or Final	12.00%		
Reference Por	rtfolio Returi	ı is greater	than the Varial	ole Return	Yes	S	
Variable Retu	ırn				Participation Fact Portfolio Return - Thresh	Variable Return nold	
					10% x [25.00% - 12.00%]		
					1.50	• •	
Barrier breac	hed (Yes/No)				N/A	A	
				\$100 x [1 + Fixed R Retu			
Maturity Red	emption Payn	nent			\$100 x [1 + 12.0	00% + 1.30%]	
					\$113	.30	
Note Securition	es Return				13.30	)%	
Annualized C	ompounded R	eturn			13.30	)%	

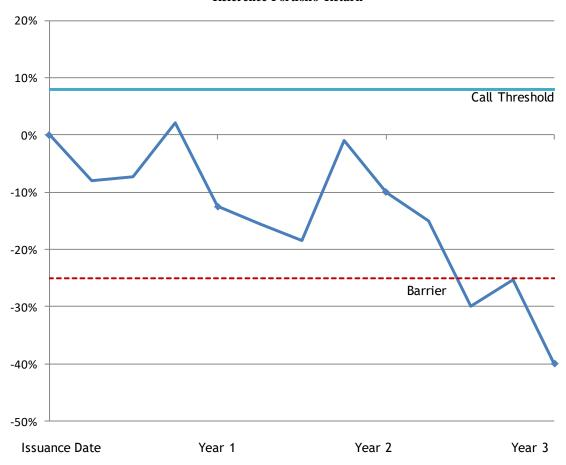


NBC Auto Callable Note Securities (Daily-Monitored Barrier)

Each of the following hypothetical examples illustrates how the Maturity Redemption Payment is calculated using a Call Threshold of 8%, Fixed Return of 12% on the Call Valuation Date (Year 1), a Fixed Return of 24% on the Call Valuation Date (Year 2), a Fixed Return of 36% on the Final Valuation Date (Year 3), a Variable Return Threshold equal to the applicable Fixed Return, a Participation Factor of 10% and a Barrier of -25%. These features are solely hypothetical.

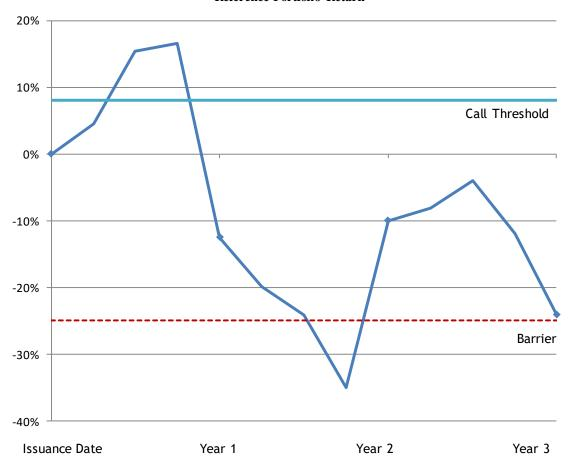
Example 1: The Note Securities are not automatically called and the Reference Portfolio Return is lower than the Call Threshold and is negative on the Final Valuation Date (Year 3) and the Reference Portfolio Return falls below the Barrier on any day during the Barrier Measurement Period.

Date	Reference Asset	Closing Level	Reference Asset Return	Weighted Reference Asset Return	Reference Portfolio Return	Fixed Return
C IIV I - :	1	\$80.00	-20.00%	-10.00%		
Call Valuation Date (Year 1)	2	\$90.00	-10.00%	-2.50%	-12.50%	12.00%
Date (Teal 1)	3	\$100.00	0.00%	0.00%		
Call Valuation	1	\$100.00	0.00%	0.00%		
Date (Year 2)	2	\$70.00	-30.00%	-7.50%	-10.00%	24.00%
- Date (16th 2)	3	\$90.00	-10.00%	-2.50%		
Final Valuation	1	\$65.00	-35.00%	-17.50%		
Date (Year 3)	2	\$60.00	-40.00%	-10.00%	-40.00%	36.00%
	3	\$50.00	-50.00%	-12.50%		
Threshold on a	at least one C e	Call Valuatio	al to or above the on Date or on the	e Final	No	
			al Valuation Da	` ′	-40.00%	
Valuation Date		the given Ca	all Valuation Da	ate or Final	N/A	
	·					
Reference Por Threshold	rtfolio Returi	ı is greater	than the Varia	ble Return	N/A	Λ
Variable Retu	rn	N/ <i>E</i>	Δ			
Reference Por positive (Yes/N		ı is below th	e Call Thresho	ld but is	No	
Barrier breac Period (Yes/N		surement	Yes	;		
				_		
Maturity Rede	emntion Pass	\$100 x [1 + Refer Retur				
	anparon 1 ayır				\$100 x [1 -	40.00%]
					\$60.0	00
Note Securitie					-40.00	0%
Annualized Co	ompounded R		-15.66	5%		



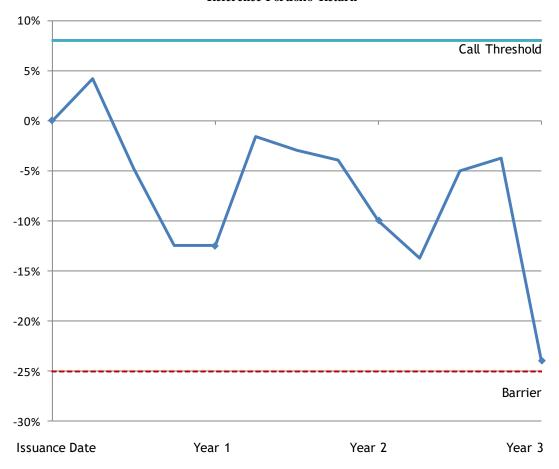
**Example 2:** The Note Securities are not automatically called and the Reference Portfolio Return is lower than the Call Threshold and is negative on the Final Valuation Date (Year 3) and the Reference Portfolio Return falls below the Barrier on any day during the Barrier Measurement Period.

Date	Reference Asset	Closing Level	Reference Asset Return	Weighted Reference Asset Return	Reference Portfolio Return	Fixed Return
Call Valuation	1	\$80.00	-20.00%	-10.00%		
Date (Year 1)	2	\$90.00	-10.00%	-2.50%	-12.50%	12.00%
	3	\$100.00	0.00%	0.00%		
Call Valuation	1	\$100.00	0.00%	0.00%		
Date (Year 2)	2	\$70.00	-30.00%	-7.50%	-10.00%	24.00%
` ′	3	\$90.00	-10.00%	-2.50%		
Final Valuation	1	\$77.00	-23.00%	-11.50%		
Date (Year 3)	2	\$65.00	-35.00%	-8.75%	-24.00%	36.00%
	3	\$85.00	-15.00%	-3.75%		
	at least one C		al to or above th on Date or on th		No	
			al Valuation Da		-24.0	0%
Fixed Return a Valuation Date		the given Ca	all Valuation Da	ate or Final	N/A	
Reference Por Threshold	tfolio Returi	ı is greater	than the Varia	ole Return	N/A	
Variable Retui	rn				N/2	A
Reference Por positive (Yes/N		ı is below th	e Call Thresho	ld but is	No	)
Barrier breach Period (Yes/No		surement	Yes	S		
				\$100 x [1 + Reference Portfolio Return]		
Maturity Redemption Payment					\$100 x [1 -	24.00%]
			\$76.00			
Note Securitie	s Return				-24.0	0%
Annualized Co	mpounded R	eturn			-8.74	%



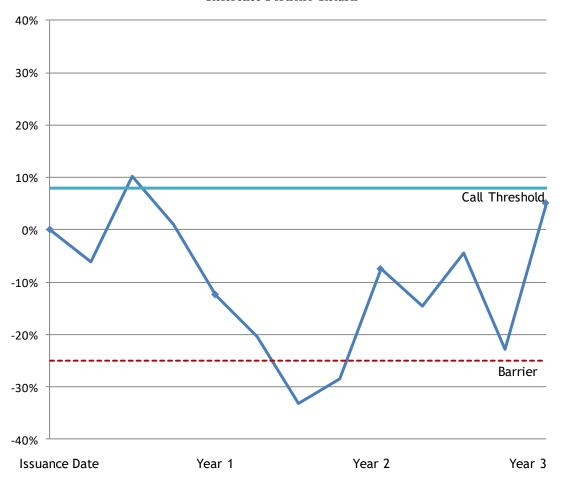
**Example 3:** The Note Securities are not automatically called and the Reference Portfolio Return is lower than the Call Threshold and is negative on the Final Valuation Date (Year 3) and the Reference Portfolio Return never falls below the Barrier on any day during the Barrier Measurement Period.

Date	Reference Asset	Closing Level	Reference Asset Return	Weighted Reference Asset Return	Reference Portfolio Return	Fixed Return
C II V 1 · ·	1	\$80.00	-20.00%	-10.00%		
Call Valuation Date (Year 1)	2	\$90.00	-10.00%	-2.50%	-12.50%	12.00%
Dute (Teal 1)	3	\$100.00	0.00%	0.00%		
Call Valuation	1	\$100.00	0.00%	0.00%		
Date (Year 2)	2	\$70.00	-30.00%	-7.50%	-10.00%	24.00%
	3	\$90.00	-10.00%	-2.50%		
Final Valuation	1	\$77.00	-23.00%	-11.50%		
Date (Year 3)	2	\$65.00	-35.00%	-8.75%	-24.00%	36.00%
	3	\$85.00	-15.00%	-3.75%		
The Reference Threshold on a Valuation Date	at least one C	No				
			al Valuation Da		-24.00%	
Fixed Return a Valuation Date		the given Ca	all Valuation Da	ate or Final	N/A	
Reference Por Threshold	tfolio Returi	ı is greater	than the Varial	ble Return	N/A	
Variable Retu	rn				N/A	Δ
Reference Por positive (Yes/N		ı is below th	e Call Thresho	old but is	No	
Barrier bread Period (Yes/No		No				
Maturity Rede	mption Payn	\$100.	00			
Note Securitie	es Return				0.00	%
Annualized Co	mpounded R	eturn			0.00	



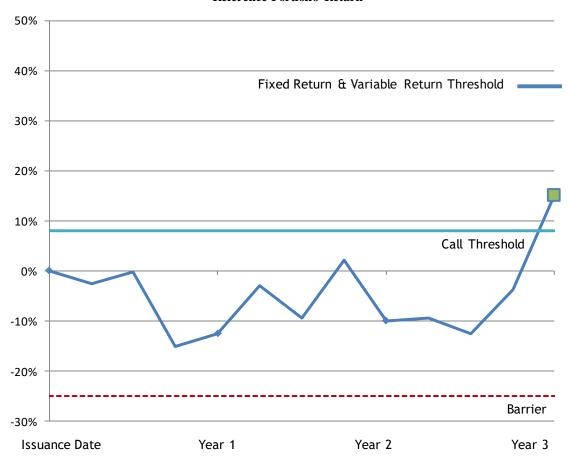
**Example 4:** The Note Securities are not automatically called and on the Final Valuation Date (Year 3), the Reference Portfolio Return is lower than the Call Threshold but is positive. The Maturity Redemption Payment will not be impacted by the fact that the Reference Portfolio Return falls below the Barrier on any day during the Barrier Measurement Period.

Date	Reference Asset	Closing Level	Reference Asset Return	Weighted Reference Asset Return	Reference Portfolio Return	Fixed Return		
	1	\$80.00	-20.00%	-10.00%				
Call Valuation Date (Year 1)	2	\$90.00	-10.00%	-2.50%	-12.50%	12.00%		
Date (Teal 1)	3	\$100.00	0.00%	0.00%				
Call Valuation	1	\$90.00	-10.00%	-5.00%				
Call Valuation Date (Year 2)	2	\$100.00	0.00%	0.00%	-7.50%	24.00%		
Date (Teal 2)	3	\$90.00	-10.00%	-2.50%				
Final Valuation	1	\$110.00	10.00%	5.00%				
Date (Year 3)	2	\$100.00	0.00%	0.00%	5.00%	36.00%		
	3	\$100.00	0.00%	0.00%				
Threshold on a	at least one C e	Call Valuati	al to or above the	e Final	No			
			al Valuation Da		5.00%			
Valuation Date		the given C	all Valuation Da	ate or Final	N/A	A		
Reference Por Threshold	tfolio Returi	ı is greater	than the Varia	ble Return	N/A			
Variable Retu	rn	N/.	A					
Reference Por		ı is below th	e Call Thresho	ld but is	Ye	s		
Barrier breac Period (Yes/N		N/.	A					
Maturity Rede		\$100						
Note Securitie					0.00			
Annualized Co	ompounded R	Annualized Compounded Return						



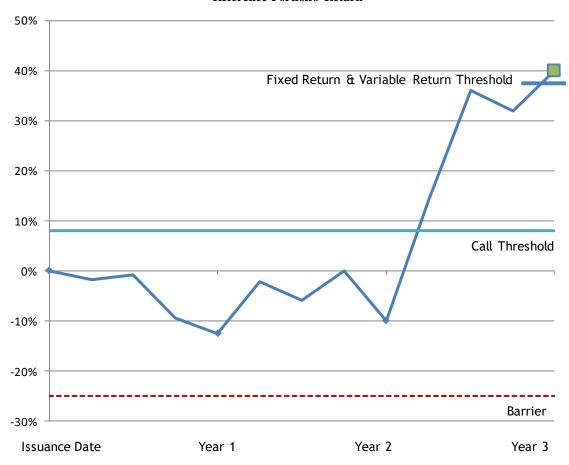
**Example 5:** The Note Securities are not automatically called and on the Final Valuation Date (Year 3), the Reference Portfolio Return is higher than the Call Threshold but lower than the Variable Return Threshold. The Maturity Redemption Payment will not be impacted by whether the Reference Portfolio Return falls below the Barrier on any day during the Barrier Measurement Period.

Date	Reference Asset	Closing Level	Reference Asset Return	Weighted Reference Asset Return	Reference Portfolio Return	Fixed Return
CHV1 C	1	\$80.00	-20.00%	-10.00%		
Call Valuation Date (Year 1)	2	\$90.00	-10.00%	-2.50%	-12.50%	12.00%
Date (Teal 1)	3	\$100.00	0.00%	0.00%		
Call Valuation	1	\$100.00	0.00%	0.00%		
Date (Year 2)	2	\$70.00	-30.00%	-7.50%	-10.00%	24.00%
	3	\$90.00	-10.00%	-2.50%		
Final Valuation	1	\$130.00	30.00%	15.00%		
Date (Year 3)	2	\$90.00	-10.00%	-2.50%	15.00%	36.00%
	3	\$110.00	10.00%	2.50%		
	at least one C		al to or above the on Date or on th		Yes, on the Final Valuation Date (Year 3).	
Reference Por	tfolio Returi	on the Fin	al Valuation Da	te (Year 3)	15.00%	
Fixed Return a Valuation Date	* *	the given Ca	all Valuation Da	ate or Final	36.00%	
Reference Por Threshold	tfolio Returi	ı is greater	than the Varia	ble Return	No	
Variable Retu	rn	0%				
Reference Por positive (Yes/N		n is below th	e Call Thresho	ld but is	N/A	A
Barrier breach Period (Yes/No		surement	N/A	Λ		
Maria B.		\$100 x [1 + Fixed R Retu				
Maturity Rede	mpuon Payn	ient			\$100 x [1 + 36.0	0% + 0.00%]
					\$136.	00
Note Securitie	es Return				36.00	)%
Annualized Co	ompounded R	eturn			10.79	9%



Example 6: The Note Securities are not automatically called and on the Final Valuation Date (Year 3), the Reference Portfolio Return is higher than the Call Threshold and the Variable Return Threshold. The Maturity Redemption Payment will not be impacted by whether the Reference Portfolio Return falls below the Barrier on any day during the Barrier Measurement Period.

Date	Reference Asset	Closing Level	Reference Asset Return	Weighted Reference Asset Return	Reference Portfolio Return	Fixed Return	
C-11 V-1ti	1	\$80.00	-20.00%	-10.00%			
Call Valuation Date (Year 1)	2	\$90.00	-10.00%	-2.50%	-12.50%	12.00%	
	3	\$100.00	0.00%	0.00%			
Call Valuation	1	\$100.00	0.00%	0.00%			
Date (Year 2)	2	\$70.00	-30.00%	-7.50%	-10.00%	24.00%	
	3	\$90.00	-10.00%	-2.50%			
Final Valuation	1	\$160.00	60.00%	30.00%			
Date (Year 3)	2	\$130.00	30.00%	7.50%	40.00%	36.00%	
	3	\$110.00	10.00%	2.50%			
	at least one C		al to or above the on Date or on th		Yes, on the Final Valuation Date (Year 3).		
Reference Por	tfolio Returi	on the Fin	al Valuation Da	te (Year 3)	40.00	)%	
Fixed Return a		the given Ca	all Valuation Da	ate or Final	36.00%		
Reference Por Threshold	tfolio Returi	ı is greater	than the Varia	ole Return	Yes		
Variable Retu	rn				Participation Fact Portfolio Return - Thresh	Variable Return	
					10% x [40.00% - 36.00%]		
					0.40	%	
Reference Por positive (Yes/N		ı is below th	e Call Thresho	ld but is	N/A	Α	
Barrier breach Period (Yes/No		surement	N/A	A			
					\$100 x [1 + Fixed R Retu		
Maturity Rede	mpuon Payn 	ient			\$100 x [1 + 36.0	0% + 0.40%]	
					\$136.	.40	
Note Securitie	es Return				36.40	)%	
Annualized Co	ompounded R	eturn			10.90	9%	



**Example 7:** The Reference Portfolio Return is higher than the Call Threshold on the Call Valuation Date (Year 2) and the Note Securities are automatically called but the Reference Portfolio Return is lower than the Variable Return Threshold. The Maturity Redemption Payment will not be impacted by the fact that the Reference Portfolio Return falls below the Barrier on any day during the Barrier Measurement Period.

Date	Reference Asset	Closing Level	Reference Asset Return	Weighted Reference Asset Return	Reference Portfolio Return	Fixed Return
G 11.1.1	1	\$90.00	-10.00%	-5.00%		
Call Valuation Date (Year 1)	2	\$90.00	-10.00%	-2.50%	-10.00%	12.00%
Date (Teal 1)	3	\$90.00	-10.00%	-2.50%		
Call Valuation Date (Year 2)	1	\$120.00	20.00%	10.00%		
	2	\$110.00	10.00%	2.50%	10.00%	24.00%
	3	\$90.00	-10.00%	-2.50%		
Final Valuation						

Final Valuation Date (Year 3)

**Note Securities Return** 

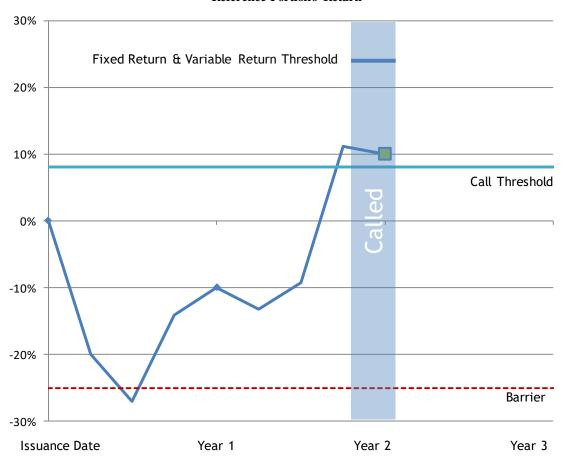
Annualized Compounded Return

The Reference Portfolio Return is equal to or above the Call	Yes, on Call Valuation Date (Year 2).
Threshold on at least one Call Valuation Date or on the Final	The Note Securities are called
Valuation Date	automatically.
Reference Portfolio Return on Call Valuation Date (Year 2)	10.00%
Fixed Return applicable to the given Call Valuation Date or Final	24.00%
Valuation Date	
Reference Portfolio Return is greater than the Variable Return	
Threshold	No
Variable Return	0%
Reference Portfolio Return is below the Call Threshold but is positive (Yes/No)	N/A
Barrier breached on any day during the Barrier Measurement Period (Yes/No)	N/A
	\$100 x [1 + Fixed Return + Variable
M. d'd. D. Jd' Dd	Return]
Maturity Redemption Payment	\$100 x [1 + 24 00% + 0 00%]

\$100 x [1 + 24.00% + 0.00%] \$124.00

24.00%

11.36%



**Example 8:** The Reference Portfolio Return is higher than the Call Threshold on the Call Valuation Date (Year 2), the Note Securities are automatically called and the Reference Portfolio Return is higher than the Variable Return Threshold. The Maturity Redemption Payment will not be impacted by whether the Reference Portfolio Return falls below the Barrier on any day during the Barrier Measurement Period.

				Weighted		
	Reference	Closing	Reference	Reference	Reference	
Date	Asset	Level	Asset Return	Asset Return	Portfolio Return	Fixed Return
Call Valuation Date (Year 1)	1	\$110.00	10.00%	5.00%		
	2	\$110.00	10.00%	2.50%	5.00%	12.00%
	3	\$90.00	-10.00%	-2.50%		
Call Valuation Date (Year 2)	1	\$140.00	40.00%	20.00%		
	2	\$130.00	30.00%	7.50%	30.00%	24.00%
	3	\$110.00	10.00%	2.50%		

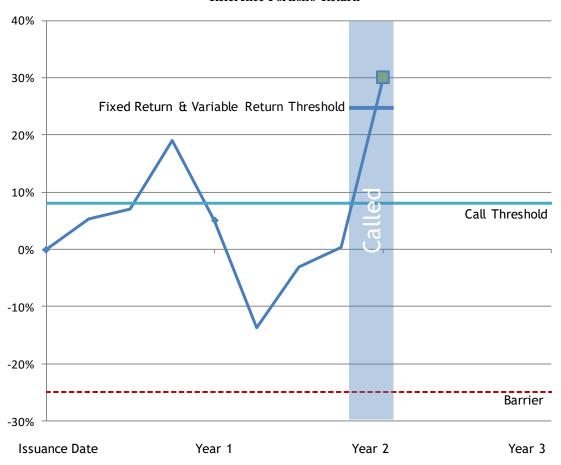
Final Valuation
Date (Year 3)

The Reference Portfolio Return is equal to or above the Call	Yes, on Call Valuation Date (Year 2).	
Threshold on at least one Call Valuation Date or on the Final	The Note Securities are called	
Valuation Date	automatically.	
Reference Portfolio Return on Call Valuation Date (Year 2)	30.00%	
Fixed Return applicable to the given Call Valuation Date or Final Valuation Date	24.00%	

Reference Portfolio Return is greater than the Variable Return Threshold	Yes
	Participation Factor x [Reference
	Portfolio Return - Variable Return
Variable Return	Threshold]
	10% x [30.00% - 24.00%]
	0.60%

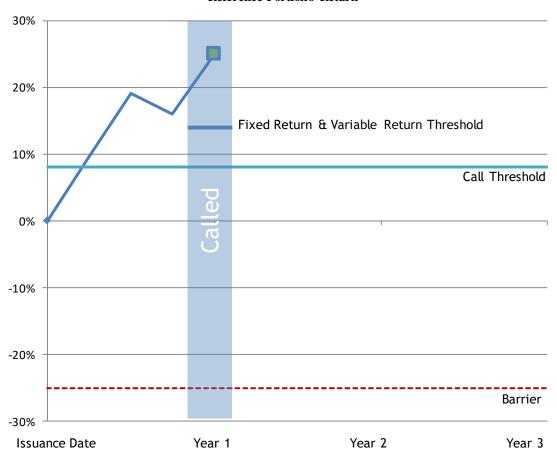
Reference Portfolio Return is below the Call Threshold but is positive (Yes/No)	N/A
Barrier breached on any day during the Barrier Measurement Period (Yes/No)	N/A

Mataurita Dalamatian Darmont	\$100 x [1 + Fixed Return + Variable Return]	
Maturity Redemption Payment	\$100 x [1 + 24.00% + 0.60%]	
	\$124.60	
Note Securities Return	24.60%	
Annualized Compounded Return	11.62%	



**Example 9:** The Reference Portfolio Return is higher than the Call Threshold on the Call Valuation Date (Year 1), the Note Securities are automatically called and the Reference Portfolio Return is higher than the Variable Return Threshold. The Maturity Redemption Payment will not be impacted by whether the Reference Portfolio Return falls below the Barrier on any day during the Barrier Measurement Period.

Date	Reference Asset	Closing Level	Reference Asset Return	Weighted Reference Asset Return	Reference Portfolio Return	Fixed Return
	1	\$115.00	15.00%	7.50%		
Call Valuation Date (Year 1)	2	\$130.00	30.00%	7.50%	25.00%	12.00%
Date (Teal 1)	3	\$140.00	40.00%	10.00%		
Call Valuation Date (Year 2)						
Final Valuation Date (Year 3)						
The Reference Threshold on Valuation Dat	at least one C	Yes, on Call Valuation Date (Year 1). The Note Securities are called automatically.				
Reference Por	rtfolio Returr	on Call Va	luation Date (Y	ear 1)	25.0	00%
Fixed Return Valuation Dat		he given Ca	all Valuation Da	ate or Final	12.00%	
Reference Por	rtfolio Returr	is greater	than the Varial	ble Return	Ye	es
Variable Retu					Participation Face Portfolio Return Thres	- Variable Return
variable Retu	11 11					)% - 12.00%]
					1.3	
Reference Por positive (Yes/I		is below th	e Call Thresho	ld but is	N/	'A
Barrier bread Period (Yes/N		y during th	e Barrier Meas	surement	N	'A
Maturity Red	omntion Poss	ont			\$100 x [1 + Fixed ] Retu	
Maturity Red	emption Payir	ent			\$100 x [1 + 12.	00% + 1.30%]
					\$113	3.30
Note Securitie	es Return				13.3	30%
Annualized C	ompounded R	eturn			13.3	30%

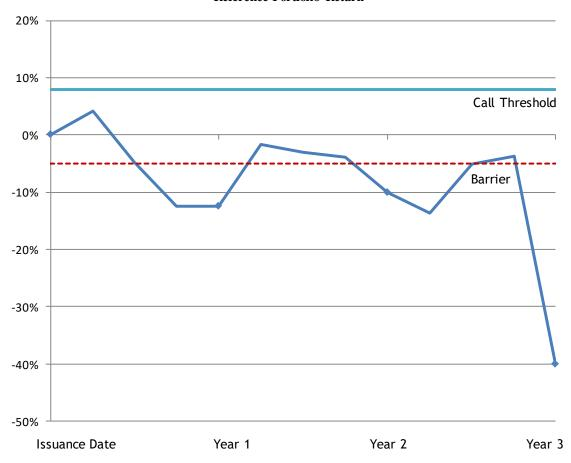


### NBC Auto Callable Note Securities (Buffered)

Each of the following hypothetical examples illustrates how the Maturity Redemption Payment is calculated using a Call Threshold of 8%, a Fixed Return of 12% on the Call Valuation Date (Year 1), a Fixed Return of 24% on the Call Valuation Date (Year 2), a Fixed Return of 36% on the Final Valuation Date (Year 3), a Variable Return Threshold equal to the applicable Fixed Return, a Participation Factor of 10%, a Barrier of -5% and a Buffer of 5%. These features are solely hypothetical.

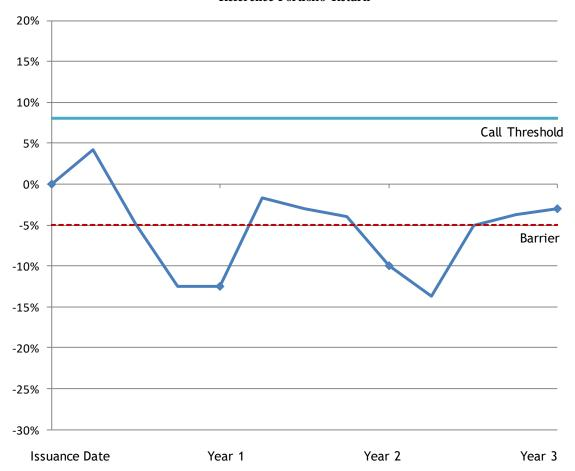
**Example 1:** The Note Securities are not automatically called and on the Final Valuation Date (Year 3), the Reference Portfolio Return is lower than the Call Threshold and the Barrier.

Date	Reference Asset	Closing Level	Reference Asset Return	Weighted Reference Asset Return	Reference Portfolio Return	Fixed Return	
C-11 V-1ti	1	\$80.00	-20.00%	-10.00%			
Call Valuation Date (Year 1)	2	\$90.00	-10.00%	-2.50%	-12.50%	12.00%	
Bute (Teur 1)	3	\$100.00	0.00%	0.00%			
Call Valuation	1	\$100.00	0.00%	0.00%			
Date (Year 2)	2	\$70.00	-30.00%	-7.50%	-10.00%	24.00%	
Date (Tear 2)	3	\$90.00	-10.00%	-2.50%			
Ein -1 37-1	1	\$65.00	-35.00%	-17.50%			
Final Valuation Date (Year 3)	2	\$60.00	-40.00%	-10.00%	-40.00%	36.00%	
Date (Tear 3)	3	\$50.00	-50.00%	-12.50%			
Thres hold on a Valuation Date Reference Por Fixed Return a Valuation Date Reference Por Thres hold  Variable Return	e tfolio Returi applicable to e e tfolio Returi	No -40.00 N/A N/A	)% A				
Barrier breach	hed (Yes/No)	Yes	3				
					\$100 x [1 + Reference Portfolio Return + Buffer]		
Maturity Rede	mption Payn	ient			\$100 x [1 - 40.0	0% + 5.00% ]	
			\$65.	00			
Note Securitie	es Return				-35.0	0%	
Annualized Co	ompounded R	-13.38	3%				



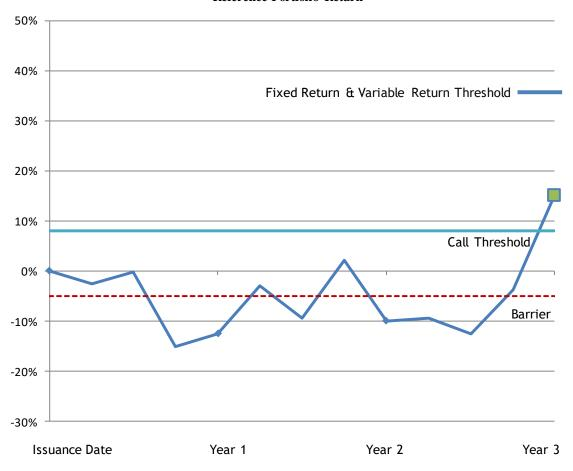
 $\underline{\textbf{Example 2}}$ : The Note Securities are not automatically called and on the Final Valuation Date (Year 3), the Reference Portfolio Return is lower than the Call Threshold but equal to or higher than the Barrier.

Date	Reference Asset	Closing Level	Reference Asset Return	Weighted Reference Asset Return	Reference Portfolio Return	Fixed Return
C II V I	1	\$80.00	-20.00%	-10.00%		
Call Valuation Date (Year 1)	2	\$90.00	-10.00%	-2.50%	-12.50%	12.00%
Date (Teal 1)	3	\$100.00	0.00%	0.00%		
C II V 1	1	\$100.00	0.00%	0.00%		
Call Valuation Date (Year 2)	2	\$70.00	-30.00%	-7.50%	-10.00%	24.00%
Date (Teal 2)	3	\$90.00	-10.00%	-2.50%		
Ein al Walantin	1	\$107.00	7.00%	3.50%		
Final Valuation Date (Year 3)	2	\$84.00	-16.00%	-4.00%	-3.00%	36.00%
Date (Teal 3)	3	\$90.00	-10.00%	-2.50%		
The Reference Threshold on a Valuation Date Reference Por Fixed Return a Valuation Date Reference Por Threshold  Variable Return	at least one C e etfolio Return applicable to s e e	No -3.00 N/A N/A	9% A			
Barrier breach	hed (Yes/No)	No	)			
Maturity Rede	mption Payn	ent			\$100	.00.
Note Securitie	es Return				0.00	%
Annualized Compounded Return					0.00	%



<u>Example 3</u>: The Note Securities are not automatically called and on the Final Valuation Date (Year 3), the Reference Portfolio Return is higher than the Call Threshold but lower than the Variable Return Threshold.

<b>D</b> .	Reference	Closing	Reference	Weighted Reference	Reference	E' ID	
Date	Asset	Level	Asset Return	Asset Return	Portfolio Return	Fixed Return	
Call Valuation	1	\$80.00	-20.00%	-10.00%	10.500/	12 000/	
Date (Year 1)	2	\$90.00	-10.00%	-2.50%	-12.50%	12.00%	
	3	\$100.00	0.00%	0.00%			
Call Valuation	1	\$100.00	0.00%	0.00%	10.000/	24.000/	
Date (Year 2)	2	\$70.00	-30.00%	-7.50%	-10.00%	24.00%	
	3	\$90.00	-10.00%	-2.50%			
Final Valuation	1	\$130.00	30.00%	15.00%			
Date (Year 3)	2	\$90.00	-10.00%	-2.50%	15.00%	36.00%	
	3	\$110.00	10.00%	2.50%			
The Reference Threshold on a Valuation Date Reference Por	at least one (	Yes, on the Final (Year	3).				
			all Valuation Da	, ,			
Valuation Date					36.00	<u>)</u> %	
Reference Por	tfolio Returi	n is greater	than the Varia	ble Return	N.		
Threshold					No		
Variable Retu	rn	0%					
Barrier breach	hed (Yes/No)	N/A	1				
Maturity Redemption Payment					\$100 x [1 + Fixed Return + Variable Return] \$100 x [1 + 36.00% + 0.00%]		
					\$136.	00	
Note Securitie	s Return				36.00	0%	
Annualized Co	ompounded R	leturn			10.79	%	

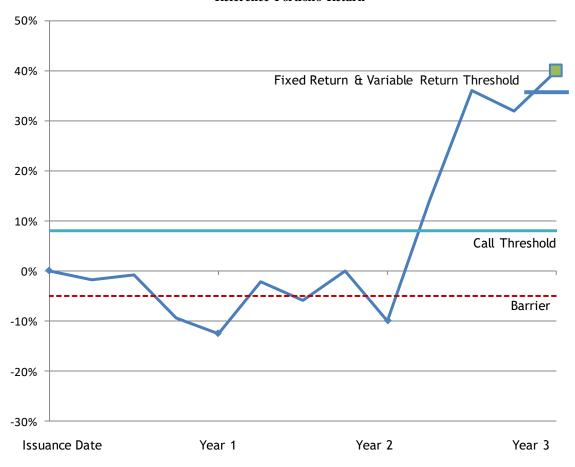


**Example 4:** The Note Securities are not automatically called and on the Final Valuation Date (Year 3), the Reference Portfolio Return is higher than the Call Threshold and the Variable Return Threshold.

Date	Reference Asset	Closing Level	Reference Asset Return	Weighted Reference Asset Return	Reference Portfolio Return	Fixed Return	
G 1177.1	1	\$80.00	-20.00%	-10.00%			
Call Valuation Date (Year 1)	2	\$90.00	-10.00%	-2.50%	-12.50%	12.00%	
Date (Teal 1)	3	\$100.00	0.00%	0.00%			
C-11 V-1	1	\$100.00	0.00%	0.00%			
Call Valuation Date (Year 2)	2	\$70.00	-30.00%	-7.50%	-10.00%	24.00%	
Date (Teal 2)	3	\$90.00	-10.00%	-2.50%			
E. 1271 '.	1	\$160.00	60.00%	30.00%			
Final Valuation Date (Year 3)	2	\$130.00	30.00%	7.50%	40.00%	36.00%	
Date (Teal 3)	3	\$110.00	10.00%	2.50%			
Threshold on a Valuation Date Reference Por Fixed Return a Valuation Date Reference Por Reference Por	e tfolio Returi applicable to e	(Year 3). 40.00% 36.00%					
Threshold		Yes Participation Factor x [Reference Portfolio Return - Variable Return					
Variable Retu	rn				Threshold]		
					10% x [40.00% - 36.00%]		
		0.40	%				
Barrier breac	hed (Yes/No)	N/A	Λ				
					Φ100 F1 F1 1D		
					\$100 x [1 + Fixed R Retu:		
Maturity Rede	emption Payn	nent			\$100 x [1 + 36.0	-	
					\$136.		
Note Securitie	es Return				36.40		
		20.10					

10.90%

Annualized Compounded Return



**Example 5**: The Reference Portfolio Return is higher than the Call Threshold on the Call Valuation Date (Year 2) and the Note Securities are automatically called but the Reference Portfolio Return is lower than the Variable Return Threshold.

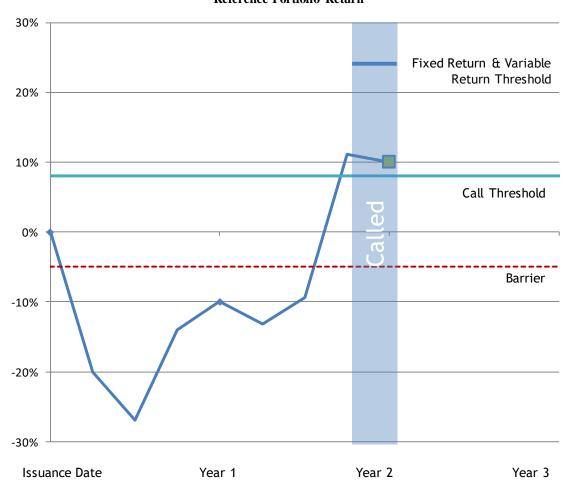
Date	Reference Asset	Closing Level	Reference Asset Return	Weighted Reference Asset Return	Reference Portfolio Return	Fixed Return	
C 11 17 1	1	\$90.00	-10.00%	-5.00%			
Call Valuation Date (Year 1)	2	\$90.00	-10.00%	-2.50%	-10.00%	12.00%	
Date (Teal 1)	3	\$90.00	-10.00%	-2.50%			
Call Valuation	1	\$120.00	20.00%	10.00%			
Date (Year 2)	2	\$110.00	10.00%	2.50%	10.00%	24.00%	
Date (Tear 2)	3	\$90.00	-10.00%	-2.50%			
Final Valuation Date (Year 3)							
	at least one C		al to or above the on Date or on th		Yes, on Call Valuation Date (Year 2). The Note Securities are called automatically.		
Reference Por	rtfolio Returi	n on Call Va	luation Date (Y	ear 2)	10.00%		
Fixed Return : Valuation Dat		the given Ca	all Valuation Da	ate or Final	24.00%		
Reference Por Threshold	rtfolio Returi	n is greater	than the Varia	ole Return	No	1	
Variable Retu	rn	0%					
Barrier breac	hed (Yes/No)	N/A	A				
Maturity Red	emption Payn	nent			\$100 x [1 + Fixed R Retu \$100 x [1 + 24.0	rn]	
					\$100 x [1 + 24.00% + 0.00%] \$124.00		

24.00%

11.36%

**Note Securities Return** 

**Annualized Compounded Return** 



**Example 6**: The Reference Portfolio Return is higher than the Call Threshold on the Call Valuation Date (Year 2), the Note Securities are automatically called and the Reference Portfolio Return is higher than the Variable Return Threshold.

				Weighted		
	Reference	Closing	Reference	Reference	Reference	
Date	Asset	Level	Asset Return	Asset Return	Portfolio Return	Fixed Return
C-11 V-1	1	\$110.00	10.00%	5.00%		
Call Valuation Date (Year 1)	2	\$110.00	10.00%	2.50%	5.00%	12.00%
Date (Tear 1)	3	\$90.00	-10.00%	-2.50%		
C-11 V-1	1	\$140.00	40.00%	20.00%		
Call Valuation Date (Year 2)	2	\$130.00	30.00%	7.50%	30.00%	24.00%
Date (Teal 2)	3	\$110.00	10.00%	2.50%		

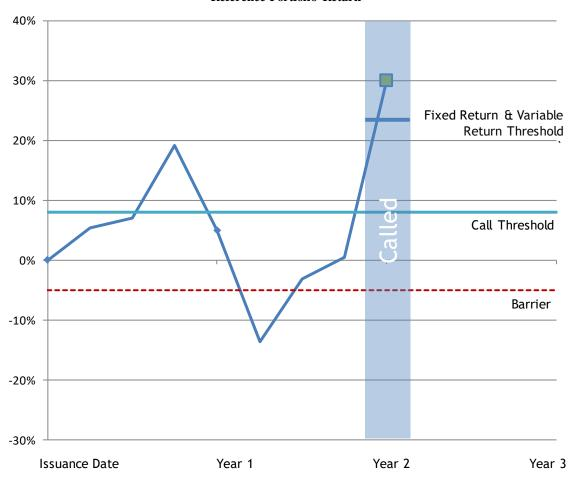
Final Valuation Date (Year 3)

The Reference Portfolio Return is equal to or above the Call Threshold on at least one Call Valuation Date or on the Final Valuation Date	Yes, on Call Valuation Date (Year 2). The Note Securities are called automatically.
Reference Portfolio Return on Call Valuation Date (Year 2)	30.00%
Fixed Return applicable to the given Call Valuation Date or Final Valuation Date	24.00%

Reference Portfolio Return is greater than the Variable Return Threshold	Yes
	Participation Factor x [Reference
	Portfolio Return - Variable Return
Variable Return	Threshold]
	10% x [30.00% - 24.00%]
	0.60%

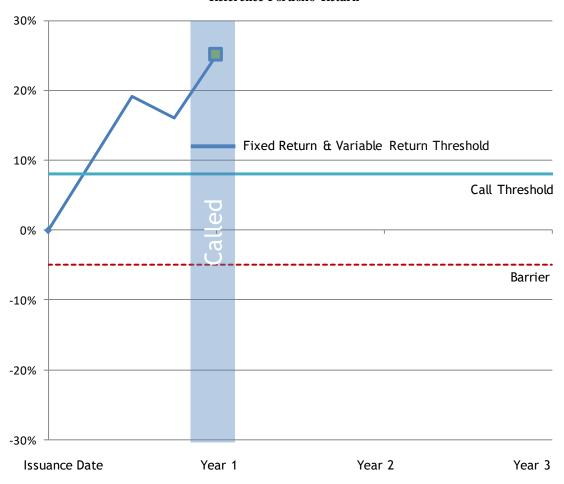
|--|

	\$100 x [1 + Fixed Return + Variable
Mar to Delever De mark	Return]
Maturity Redemption Payment	$100 \times [1 + 24.00\% + 0.60\%]$
	\$124.60
Note Securities Return	24.60%
Annualized Compounded Return	11.62%



<u>Example 7</u>: The Reference Portfolio Return is higher than the Call Threshold on the Call Valuation Date (Year 1), the Note Securities are automatically called and the Reference Portfolio Return is higher than the Variable Return Threshold.

Date	Reference Asset	Closing Level	Reference Asset Return	Weighted Reference Asset Return	Reference Portfolio Return	Fixed Return	
Call Valuation	1	\$115.00	15.00%	7.50%			
Date (Year 1)	2	\$130.00	30.00%	7.50%	25.00%	12.00%	
	3	\$140.00	40.00%	10.00%			
Call Valuation Date (Year 2)							
Final Valuation Date (Year 3)							
The Reference Threshold on a Valuation Date	at least one C		The Note Secu	tion Date (Year 1). rities are called atically.			
			luation Date (Y		25.0	00%	
Fixed Return a Valuation Date		the given Ca	all Valuation Da	ate or Final	12.00%		
Reference Por Threshold	rtfolio Returi	ı is greater	than the Varia	ble Return	Yes		
						ctor x [Reference	
Variable Detr					Portfolio Return	- Variable Return	
Variable Retu	rn					0% - 12.00%]	
					_	0%	
Barrier breac	hed (Yes/No)	N	/A				
						Return + Variable	
Maturity Rede	emption Pa <u>yn</u>	nent				urn]	
					\$100 x [1 + 12.	_	
Note Securitie	oc <b>D</b> otum					3.30	
		oturn					
Annualized Co	ompounaea K	eturn			13.3	30%	

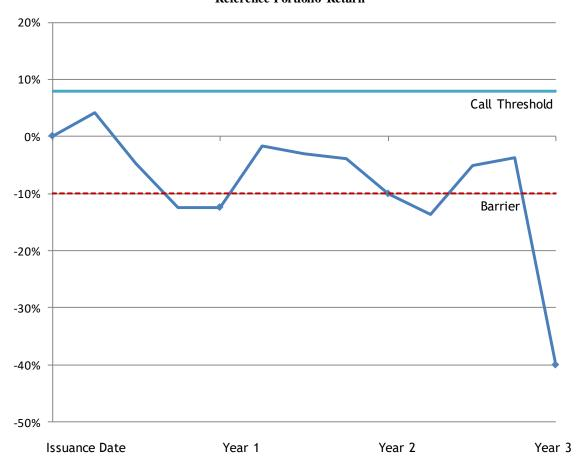


### NBC Auto Callable Note Securities (Geared Buffer)

Each of the following hypothetical examples illustrates how the Maturity Redemption Payment is calculated using a Call Threshold of 8%, a Fixed Return of 12% on the Call Valuation Date (Year 1), a Fixed Return of 24% on the Call Valuation Date (Year 2), a Fixed Return of 36% on the Final Valuation Date (Year 3), a Variable Return Threshold equal to the applicable Fixed Return, a Participation Factor of 10%, a Barrier of -10%, a Buffer of 10% and a Downside Participation Factor of 111.11%. These features are solely hypothetical.

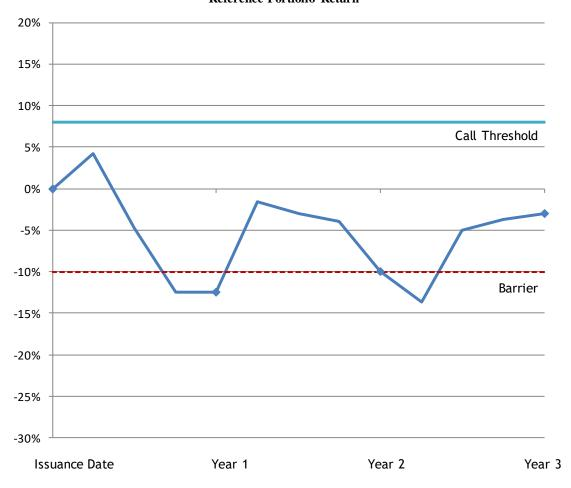
**Example 1:** The Note Securities are not automatically called and on the Final Valuation Date (Year 3), the Reference Portfolio Return is lower than the Call Threshold and the Barrier.

	Reference	Closing	Reference	Weighted Reference	Reference		
Date	Asset	Level		Asset Return	Portfolio Return	Fixed Return	
	1	\$80.00	-20.00%	-10.00%			
Call Valuation	2	\$90.00	-10.00%	-2.50%	-12.50%	12.00%	
Date (Year 1)	3	\$100.00	0.00%	0.00%			
G TIVI	1	\$100.00	0.00%	0.00%			
Call Valuation Date (Year 2)	2	\$70.00	-30.00%	-7.50%	-10.00%	24.00%	
Date (Teal 2)	3	\$90.00	-10.00%	-2.50%			
T. 1771	1	\$65.00	-35.00%	-17.50%			
Final Valuation Date (Year 3)	2	\$60.00	-40.00%	-10.00%	-40.00%	36.00%	
Date (Teal 3)	3	\$50.00	-50.00%	-12.50%			
The Reference	Portfolio Ro	eturn is equ	al to or above th	ne Call			
		Call Valuati	on Date or on th	e Final	No		
Valuation Date							
			al Valuation Da		-40.00%		
Fixed Return a Valuation Date		the given C	all Valuation Da	ate or Final	N/A	Λ	
v aruation Date	;						
Reference Por Threshold	tfolio Returi	ı is greater	than the Varia	ble Return	N/A		
Threshold  Variable Return					N/A		
Barrier breach	ned (Yes/No)				Yes	3	
	<u> </u>						
					\$100 x [1 + (Refer		
		Return + Buffer	•				
Maturity Rede	mption Payn	Participation (40.00					
		\$100 x [1 + (-40.00	,				
					111.11%] \$66.67		
Note Securities	s Return				-33.33%		
Annualized Co		-12.64					



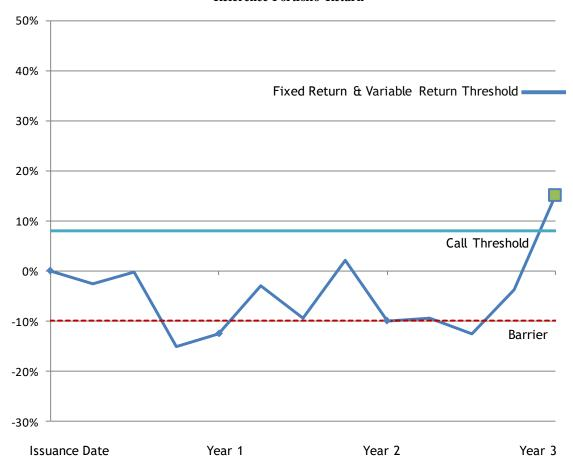
<u>Example 2</u>: The Note Securities are not automatically called and on the Final Valuation Date (Year 3), the Reference Portfolio Return is lower than the Call Threshold but equal to or higher than the Barrier.

				Weighted			
D 4	Reference	Closing	Reference	Reference	Reference	E' ID	
Date	Asset	Level	Asset Return		Portfolio Return	Fixed Return	
Call Valuation	1	\$80.00	-20.00%	-10.00%	10 70-1	10.0004	
Date (Year 1)	2	\$90.00	-10.00%	-2.50%	-12.50%	12.00%	
	3	\$100.00	0.00%	0.00%			
Call Valuation	1	\$100.00	0.00%	0.00%			
Date (Year 2)	2	\$70.00	-30.00%	-7.50%	-10.00%	24.00%	
	3	\$90.00	-10.00%	-2.50%			
E:1 X/-14:	1	\$107.00	7.00%	3.50%			
Final Valuation Date (Year 3)	2	\$84.00	-16.00%	-4.00%	-3.00%	36.00%	
Date (Teal 3)	3	\$90.00	-10.00%	-2.50%			
The Reference	e Portfolio R	eturn is equ	al to or above th	ne Call			
Threshold on a	at least one C	Call Valuati	on Date or on th	e Final	No	ı	
Valuation Date	e						
Reference Por	tfolio Returi	n on the Fin	al Valuation Da	te (Year 3)	-3.00%		
Fixed Return a	applicable to	the given C	all Valuation Da	ate or Final	N/A		
Valuation Date	e				1471		
D ()	(0.11 D.)	• .					
Reference Por Threshold	tfolio Returi	n is greater	than the Varia	ble Return	N/A	A	
Threshold							
Variable Retu	rn				N/A		
variable Retu	1.11						
Barrier breac	hed (Ves/No)				No		
Darrier breac.	licu (1cs/110)				110		
				_			
Maturity Rede	emption Payn	\$100.	.00				
Note Securitie	es Return				0.00	%	
Annualized Compounded Return					0.00	%	



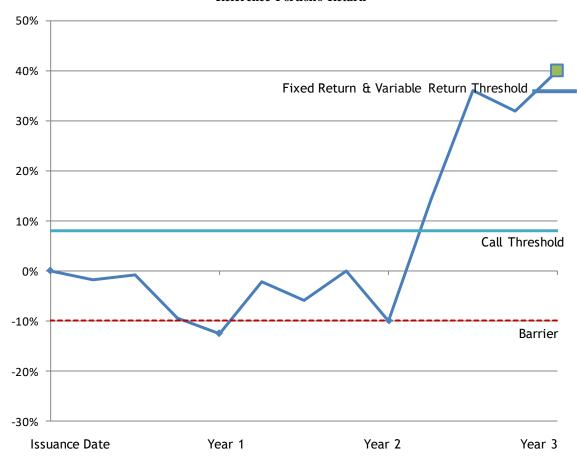
**Example 3**: The Note Securities are not automatically called and on the Final Valuation Date (Year 3), the Reference Portfolio Return is higher than the Call Threshold but lower than the Variable Return Threshold.

Date	Reference Asset	Closing Level	Reference Asset Return	Weighted Reference Asset Return	Reference Portfolio Return	Fixed Return
	1	\$80.00	-20.00%	-10.00%		
Call Valuation	2	\$90.00	-10.00%	-2.50%	-12.50%	12.00%
Date (Year 1)	3	\$100.00	0.00%	0.00%		
C II V 1	1	\$100.00	0.00%	0.00%		
Call Valuation Date (Year 2)	2	\$70.00	-30.00%	-7.50%	-10.00%	24.00%
Date (Tear 2)	3	\$90.00	-10.00%	-2.50%		
Ein -1 W-1	1	\$130.00	30.00%	15.00%		
Final Valuation Date (Year 3)	2	\$90.00	-10.00%	-2.50%	15.00%	36.00%
Date (Teal 3)	3	\$110.00	10.00%	2.50%		
	at least one C		aal to or above th on Date or on th		Yes, on the Final Valuation Date (Year 3).	
Reference Por	tfolio Returi	n on the Fin	al Valuation Da	te (Year 3)	15.00%	
Fixed Return a Valuation Date		the given C	all Valuation Da	ate or Final	36.00%	
Reference Por Threshold	tfolio Returi	n is greater	than the Varia	ble Return	No	
Variable Return					0%	
Barrier breac	hed (Yes/No)				N/A	A
Maturity Redemption Payment					\$100 x [1 + Fixed Return + Variable Return]  \$100 x [1 + 36.00% + 0.00%]	
					\$136.	.00
Note Securitie	es Return				36.00	)%
Annualized Compounded Return					10.79	9%



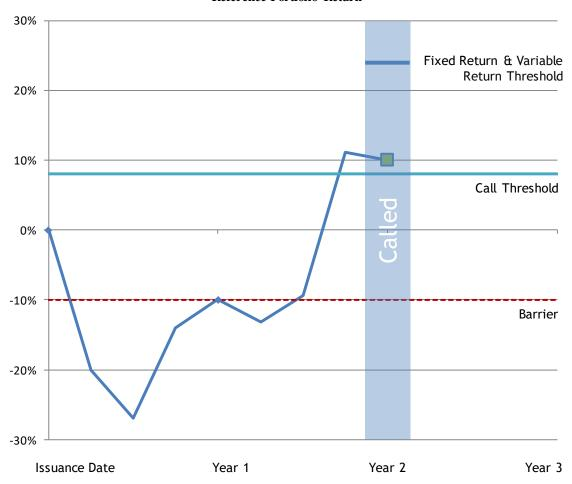
**Example 4:** The Note Securities are not automatically called and on the Final Valuation Date (Year 3), the Reference Portfolio Return is higher than the Call Threshold and the Variable Return Threshold.

Date	Reference Asset	Closing Level	Reference Asset Return	Weighted Reference Asset Return	Reference Portfolio Return	Fixed Return	
C 11 W 1 - 1'	1	\$80.00	-20.00%	-10.00%			
Call Valuation Date (Year 1)	2	\$90.00	-10.00%	-2.50%	-12.50%	12.00%	
	3	\$100.00	0.00%	0.00%			
Call Valuation	1	\$100.00	0.00%	0.00%			
Date (Year 2)	2	\$70.00	-30.00%	-7.50%	-10.00%	24.00%	
	3	\$90.00	-10.00%	-2.50%			
Final Valuation	1	\$160.00	60.00%	30.00%			
Date (Year 3)	2	\$130.00	30.00%	7.50%	40.00%	36.00%	
	3	\$110.00	10.00%	2.50%			
Threshold on a Valuation Date	at least one C	Call Valuatio	al to or above the	e Final	Yes, on the Final Valuation Date (Year 3).		
			al Valuation Da		40.00%		
Fixed Return a Valuation Date		the given Ca	all Valuation Da	ite or Final	36.00%		
varaaron Dav							
Reference Por Threshold	tfolio Returi	ı is greater	than the Varial	ole Return	Yes		
Variable Retu	rn				Participation Factor x [Reference Portfolio Return - Variable Return Threshold]		
					10% x [40.00% - 36.00%]		
					0.40	%	
Barrier breac	had (Vac/Na)				N/A	<u> </u>	
— Darrier breach	neu (Tes/140)				IN/F	1	
Maturity Redemption Payment					\$100 x [1 + Fixed R Retu		
- Watti Ity Kede	mpuon 1 ayn		\$100 x [1 + 36.00% + 0.40%]				
					\$136.		
	Note Securities Return					)%	
Annualized Co	ompounded R	10.90	)%				



**Example 5**: The Reference Portfolio Return is higher than the Call Threshold on the Call Valuation Date (Year 2) and the Note Securities are automatically called but the Reference Portfolio Return is lower than the Variable Return Threshold.

Date	Reference Asset	Closing Level	Reference Asset Return	Weighted Reference Asset Return	Reference Portfolio Return	Fixed Return
C-11 V-1	1	\$90.00	-10.00%	-5.00%		
Call Valuation Date (Year 1)	2	\$90.00	-10.00%	-2.50%	-10.00%	12.00%
Date (Teal 1)	3	\$90.00	-10.00%	-2.50%		
Call Valuation	1	\$120.00	20.00%	10.00%		
Date (Year 2)	2	\$110.00	10.00%	2.50%	10.00%	24.00%
	3	\$90.00	-10.00%	-2.50%		
Final Valuation Date (Year 3)						
The Reference	e Portfolio Ro	eturn is eau	al to or above th	ne Call	Yes, on Call Valuati	on Date (Year 2).
			on Date or on th		The Note Securi	
Valuation Date	e				automatically.	
			aluation Date (Y	· ·	10.00%	
Fixed Return a Valuation Date		the given C	all Valuation Da	ate or Final	24.00%	
Reference Por Threshold	rtfolio Returi	ı is greater	than the Varia	ble Return	No	
Variable Retu	rn	0%				
Barrier breac	had (Vas/Na)				N/A	
— Dairier breac	neu (Tes/No)				IN/ F	1
					\$100 x [1 + Fixed Return + Varial Return]	
Maturity Rede	empuon Payn	mption Payment				0% + 0.00%]
					\$124.	
Note Securitie					24.00	
Annualized Co	ompounded R	11.36%				



<u>Example 6</u>: The Reference Portfolio Return is higher than the Call Threshold on the Call Valuation Date (Year 2), the Note Securities are automatically called and the Reference Portfolio Return is higher than the Variable Return Threshold.

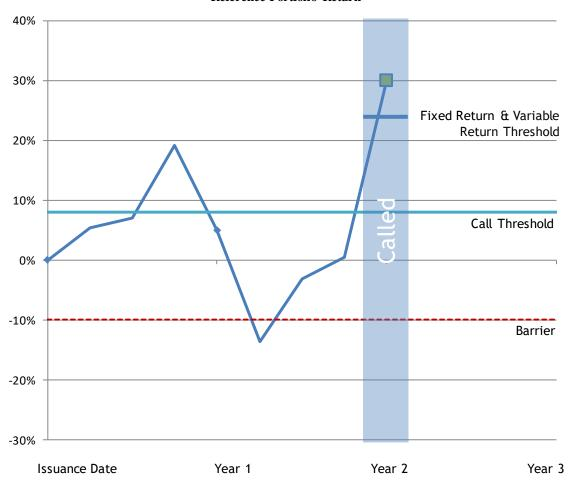
Date	Reference Asset	Closing Level	Reference Asset Return	Weighted Reference Asset Return	Reference Portfolio Return	Fixed Return
Call Valuation	1	\$110.00	10.00%	5.00%		
Date (Year 1)	2	\$110.00	10.00%	2.50%	5.00%	12.00%
Date (Teal 1)	3	\$90.00	-10.00%	-2.50%		
~ " * * * * *	1	\$140.00	40.00%	20.00%		
Call Valuation Date (Year 2)	2	\$130.00	30.00%	7.50%	30.00%	24.00%
Date (Teal 2)	3	\$110.00	10.00%	2.50%		
Final Valuation Date (Year 3)						

The Reference Portfolio Return is equal to or above the Call Threshold on at least one Call Valuation Date or on the Final	Yes, on Call Valuation Date (Year 2). The Note Securities are called
Valuation Date	automatically.
Reference Portfolio Return on Call Valuation Date (Year 2)	30.00%
Fixed Return applicable to the given Call Valuation Date or Final Valuation Date	24.00%

Reference Portfolio Return is greater than the Variable Return Threshold	Yes
Variable Return	Participation Factor x [Reference Portfolio Return - Variable Return Threshold]
	10% x [30.00% - 24.00%]
	0.60%

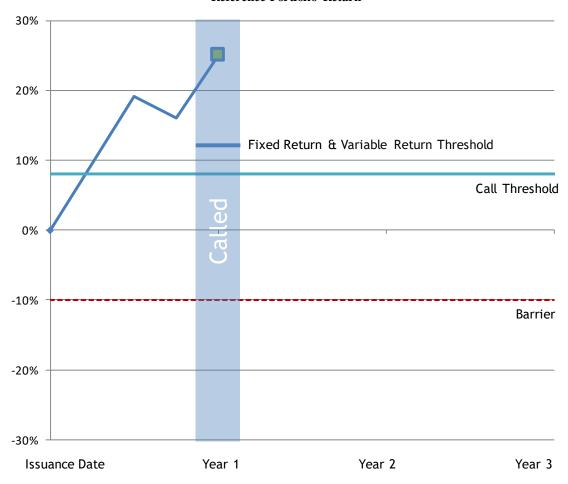
Barrier breached (Yes/No)	N/A

	\$100 x [1 + Fixed Return + Variable Return]
Maturity Redemption Payment	\$100 x [1 + 24.00% + 0.60%]
	\$124.60
Note Securities Return	24.60%
Annualized Compounded Return	11.62%



<u>Example 7</u>: The Reference Portfolio Return is higher than the Call Threshold on the Call Valuation Date (Year 1), the Note Securities are automatically called and the Reference Portfolio Return is higher than the Variable Return Threshold.

Date	Reference Asset	Closing Level	Reference Asset Return	Weighted Reference Asset Return	Reference Portfolio Return	Fixed Return	
C-II V-1ti	1	\$115.00	15.00%	7.50%			
Call Valuation Date (Year 1)	2	\$130.00	30.00%	7.50%	25.00%	12.00%	
Date (Tear 1)	3	\$140.00	40.00%	10.00%			
Call Valuation Date (Year 2)							
Final Valuation Date (Year 3)							
The Reference Threshold on a Valuation Date	at least one C		Yes, on Call Valuation Date (Year 1).  The Note Securities are called automatically.				
Reference Por	tfolio Returi	n on Call Va	luation Date (Y	ear 1)	25.00%		
Fixed Return a Valuation Date		the given Ca	all Valuation Da	ate or Final	12.00%		
Reference Por Threshold	tfolio Returi	ı is greater	than the Varia	ble Return	Ye	es	
Variable Retu	rn				Participation Factor x [Reference Portfolio Return - Variable Return Threshold]		
					10% x [25.00% - 12.00%]		
					1.3	0%	
				_			
Barrier breach	hed (Yes/No)				N/	A	
					\$100 x [1 + Fixed Return + Varial Return]		
- Maturity Rede	mption Payn	mption Payment			\$100 x [1 + 12.		
					\$113		
Note Securitie					13.3		
Annualized Co	ompounded R	eturn			13.3	80%	

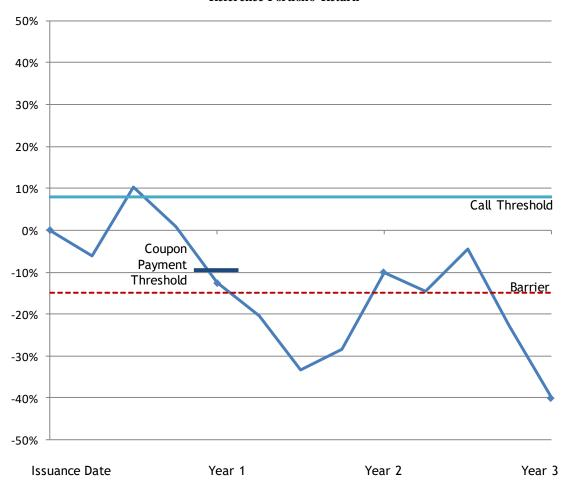


#### NBC Auto Callable Note Securities (Maturity-Monitored Barrier Plus)

The following hypothetical examples assume a single Coupon Payment Valuation Date that falls on the Call Valuation Date (Year 1). Each of the following hypothetical examples illustrates how the Coupon Payment and Maturity Redemption Payment are calculated using a Coupon Payment Threshold of -10%, a Coupon Payment of \$4.00, a Call Threshold of 8%, a Fixed Return of 6% on the Call Valuation Date (Year 1), a Fixed Return of 24% on the Call Valuation Date (Year 2), a Fixed Return of 36% on the Final Valuation Date (Year 3), a Variable Return Threshold equal to the applicable Fixed Return, a Participation Factor of 10% and a Barrier of -15%. These features are solely hypothetical.

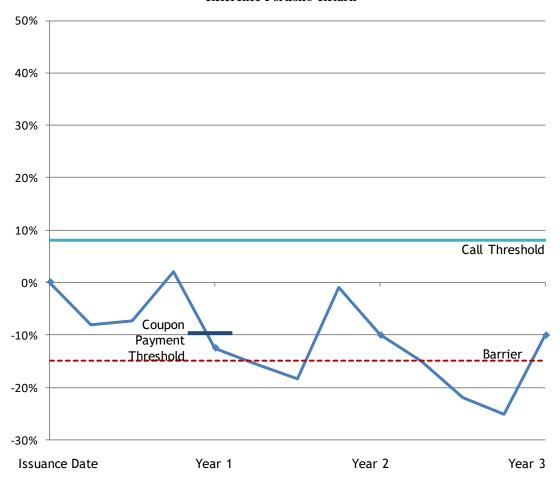
**Example 1:** The Note Securities are not automatically called and on the Final Valuation Date (Year 3), the Reference Portfolio Return is lower than the Call Threshold and the Barrier. The Reference Portfolio Return is lower than the Coupon Payment Threshold on the Coupon Payment Valuation Date.

				Weighted			
	Reference	Closing	Reference	Reference	Reference		
Date	Asset	Level	Asset Return	Asset Return	Portfolio Return	Fixed Return	
Call Valuation	1	\$80.00	-20.00%	-10.00%			
Date (Year 1)	2	\$90.00	-10.00%	-2.50%	-12.50%	6.00%	
Date (Teal 1)	3	\$100.00	0.00%	0.00%			
Call Walance	1	\$100.00	0.00%	0.00%			
Call Valuation Date (Year 2)	2	\$70.00	-30.00%	-7.50%	-10.00%	24.00%	
Date (Tear 2)	3	\$90.00	-10.00%	-2.50%			
	1	\$65.00	-35.00%	-17.50%			
Final Valuation Date (Year 3)	2	\$60.00	-40.00%	-10.00%	-40.00%	36.00%	
Date (Tear 5)	3	\$50.00	-50.00%	-12.50%			
The Reference	e Portfolio Re	eturn is equ	al to or above th	e Call			
Threshold on a	at least one C	Call Valuati	on Date or on th	e Final	No	,	
Valuation Date	e						
Reference Por	tfolio Returi	on the Fin	al Valuation Da	te (Year 3)	-40.0	0%	
Fixed Return a	applicable to	the given C	all Valuation Da	te or Final	N/A	\	
Valuation Date	e				11/7	1	
Dofononao Dor	rtfolio Dotum	sia agual ta	or above the Co	unon Dormont			
			or above the Co luation Date (Ye		No		
Till Callold off	ine Coupon i	ayıncın va	dation Date (10	ai 1)			
Coupon Payme	ent				\$0.0	00	
Dofomonoo Don	etfolio Dotum	. ia anastan	than the Vaniel	do Dotum			
Threshold	uono keturi	i is greater	than the Varial	oie Keturn	N/A	A	
Till Csiloiu							
Variable Retu	rn				N/A	Α	
Barrier breac	hed (Yes/No)	Yes	3				
					\$100 x [1 + Refer	ence Portfolio	
		Retu					
Maturity Rede	mption Payn	\$100 x [1 -					
		\$60.	-				
					\$00.		
T-4-1 D	- C	100:			0.00	00 1	
Total Payments for every \$100 invested					\$60.	UU	



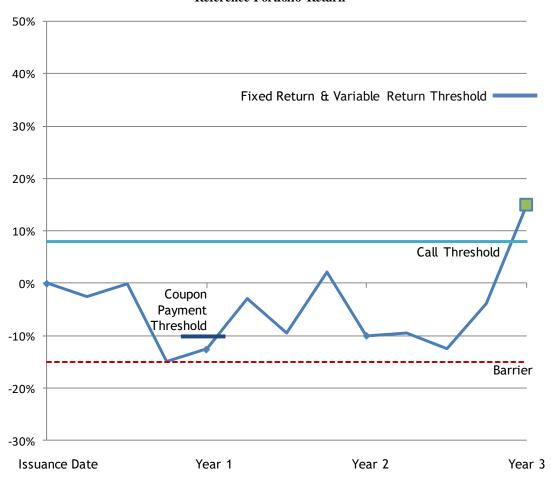
**Example 2:** The Note Securities are not automatically called and on the Final Valuation Date (Year 3), the Reference Portfolio Return is lower than the Call Threshold but equal to or higher than the Barrier. The Reference Portfolio Return is lower than the Coupon Payment Threshold on the Coupon Payment Valuation Date.

Date	Reference Asset	Closing Level	Reference Asset Return	Weighted Reference Asset Return	Reference Portfolio Return	Fixed Return
Call Valuation	1	\$80.00	-20.00%	-10.00%		
Date (Year 1)	2	\$90.00	-10.00%	-2.50%	-12.50%	6.00%
	3	\$100.00	0.00%	0.00%		
Call Valuation Date (Year 2)	1	\$100.00	0.00%	0.00%	-10.00%	24.00%
	2	\$70.00	-30.00%	-7.50%		
	3	\$90.00	-10.00%	-2.50%		
Final Valuation	1	\$90.00	-10.00%	-5.00%		
Date (Year 3)	2	\$90.00	-10.00%	-2.50%	-10.00%	36.00%
	3	\$90.00	-10.00%	-2.50%		
The Reference Threshold on a Valuation Date	t least one C	No				
Reference Por	tfolio Returi	-10.00%				
Fixed Return a Valuation Date		N/A				
varuation Date	,					
Reference Por		No				
Coupon Payme	nt	\$0.00				
Reference Por Threshold	tfolio Returi	N/A				
Variable Retur	'n	N/A				
Barrier breach	ned (Yes/No)	No				
Maturity Rede	mption Payn	\$100.00				
Total Payments	s for every \$	\$0.00				



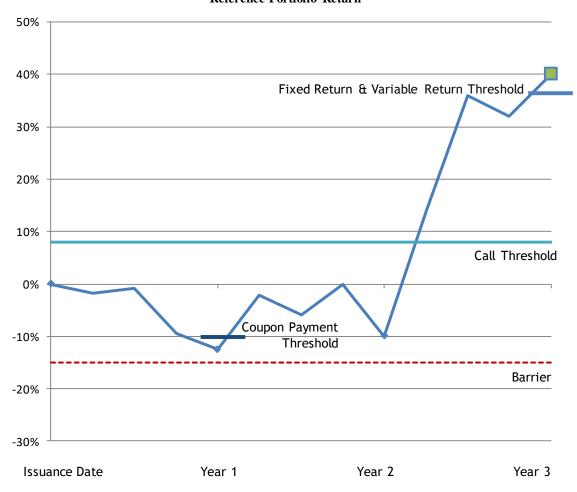
**Example 3**: The Note Securities are not automatically called and on the Final Valuation Date (Year 3), the Reference Portfolio Return is higher than the Call Threshold but lower than the Variable Return Threshold. The Reference Portfolio Return is lower than the Coupon Payment Threshold on the Coupon Payment Valuation Date.

	Reference	Closing	Reference	Weighted Reference	Reference			
Date	Asset	Level	Asset Return	Asset Return	Portfolio Return	Fixed Return		
Call Valuation	1	\$80.00	-20.00%	-10.00%				
Date (Year 1)	2	\$90.00	-10.00%	-2.50%	-12.50%	6.00%		
Date (Teal 1)	3	\$100.00	0.00%	0.00%				
Call Valuation	1	\$100.00	0.00%	0.00%				
Date (Year 2)	2	\$70.00	-30.00%	-7.50%	-10.00%	24.00%		
	3	\$90.00	-10.00%	-2.50%				
Ein -137.1	1	\$130.00	30.00%	15.00%	15.00%	36.00%		
Final Valuation Date (Year 3)	2	\$90.00	-10.00%	-2.50%				
	3	\$110.00	10.00%	2.50%				
TI D-6	D46-1: - D	·4	-1 4h 4b-	- C-II				
The Reference Threshold on a Valuation Date	t least one C	Yes, on the Final Valuation Date (Year 3).						
Reference Port	tfolio Returr	15.00%						
Fixed Return ap Valuation Date	9.4	36.00%						
Reference Port Threshold on th		No						
Coupon Paymen	nt	\$0.00						
Reference Port	tfolio Returi	ı is greater	than the Variab	de Return				
Threshold	mono Acturi	No						
Variable Retur	n	0%						
Barrier breach	ned (Yes/No)	N/A						
Maturity Reder	nntion Payn	\$100 x [1 + Fixed Return + Variable Return]						
		$100 \times [1 + 36.00\% + 0.00\%]$						
					\$136.	.00		
Total Payments	for every \$	\$136.00						



**Example 4:** The Note Securities are not automatically called and on the Final Valuation Date (Year 3), the Reference Portfolio Return is higher than the Call Threshold and the Variable Return Threshold. The Reference Portfolio Return is lower than the Coupon Payment Threshold on the Coupon Payment Valuation Date.

Date	Reference Asset	Closing Level		Weighted Reference Asset Return	Reference Portfolio Return	Fixed Return
Call Valuation	1	\$80.00	-20.00%	-10.00%	10 700/	5.0004
Date (Year 1)	2	\$90.00	-10.00%	-2.50%	-12.50%	6.00%
, ,	3	\$100.00	0.00%	0.00%		
Call Valuation	1	\$100.00	0.00%	0.00%		
Date (Year 2)	2	\$70.00	-30.00%	-7.50%	-10.00%	24.00%
	3	\$90.00	-10.00%	-2.50%		
Final Valuation	1	\$160.00	60.00%	30.00%		
Date (Year 3)	2	\$130.00	30.00%	7.50%	40.00%	36.00%
Date (Tear 3)	3	\$110.00	10.00%	2.50%		
The Reference Portfolio Return is equal to or above the Call Threshold on at least one Call Valuation Date or on the Final Valuation Date					Yes, on the Final Valuation Date (Year 3).	
Reference Por	tfolio Returi	on the Fin	al Valuation Da	te (Year 3)	40.00%	
Fixed Return applicable to the given Call Valuation Date or Final Valuation Date					36.00%	
Reference Portfolio Return is equal to or above the Coupon Payment Threshold on the Coupon Payment Valuation Date (Year 1)				No		
Coupon Payment					\$0.0	00
Reference Portfolio Return is greater than the Variable Return Threshold					Yes	
Variable Return					Participation Factor x [Reference Portfolio Return - Variable Return Threshold]	
					10% x [40.00% - 36.00%]	
					0.40	%
Barrier breach	hed (Yes/No)				N/A	A
Maturity Dadametian Dayment			\$100 x [1 + Fixed Return + Variable Return]			
Maturity Redemption Payment				$100 \times [1 + 36.00\% + 0.40\%]$		
				\$136.40		
Total Payments for every \$100 invested				\$136.	40	



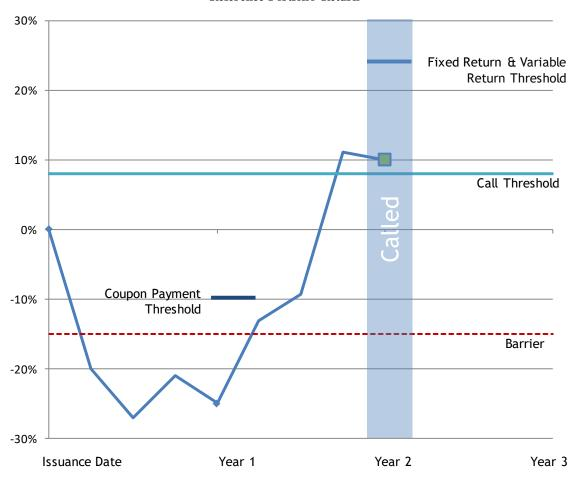
**Example 5**: The Reference Portfolio Return is higher than the Call Threshold on the Call Valuation Date (Year 2) and the Note Securities are automatically called but the Reference Portfolio Return is lower than the Variable Return Threshold. The Reference Portfolio Return is lower than the Coupon Payment Threshold on the Coupon Payment Valuation Date.

Weighted

Date	Reference Asset	Closing Level	Reference Asset Return	Reference Asset Return	Reference Portfolio Return	Fixed Return
C II W 1 · · ·	1	\$80.00	-20.00%	-10.00%		
Call Valuation Date (Year 1)	2	\$70.00	-30.00%	-7.50%	-25.00%	6.00%
Date (Teal 1)	3	\$70.00	-30.00%	-7.50%		
Call Valuation	1	\$120.00	20.00%	10.00%		
Date (Year 2)	2	\$110.00	10.00%	2.50%	10.00%	24.00%
- Date (16ar 2)	3	\$90.00	-10.00%	-2.50%		
Final Valuation Date (Year 3)						
The Reference	e Portfolio Ro	eturn is eau	al to or above th	e Call	Yes, on Call Valuati	on Date (Year 2).
	at least one C		on Date or on th		The Note Securities are called automatically.	
Reference Por	rtfolio Returi	n on Call Va	luation Date (Y	ear 2)	10.00%	
Fixed Return applicable to the given Call Valuation Date or Final Valuation Date					24.00%	
Reference Portfolio Return is equal to or above the Coupon Payment Threshold on the Coupon Payment Valuation Date (Year 1)					No	
Coupon Payment					\$0.00	
Reference Portfolio Return is greater than the Variable Return Threshold					No	
Variable Return					0%	
Barrier breached (Yes/No)					N/A	
					\$100 x [1 + Fixed R Retu	
Maturity Redemption Payment				\$100 x [1 + 24.00% + 0.00%]		
					\$124.	
					<u> </u>	

\$124.00

Total Payments for every \$100 invested

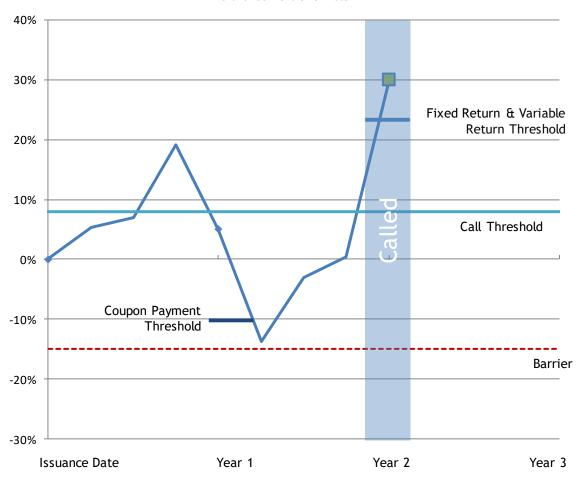


**Example 6**: The Reference Portfolio Return is higher than the Call Threshold on the Call Valuation Date (Year 2), the Note Securities are automatically called and the Reference Portfolio Return is higher than the Variable Return Threshold. The Reference Portfolio Return is higher than the Coupon Payment Threshold on the Coupon Payment Valuation Date.

				Weighted		
_	Reference	Closing	Reference	Reference	Reference	
Date	Asset	Level	Asset Return		Portfolio Return	Fixed Return
Call Valuation	1	\$110.00	10.00%	5.00%	<b>5</b> 000/	C 000/
Date (Year 1)	2 3	\$110.00	10.00%	2.50%	5.00%	6.00%
		\$90.00	-10.00%	-2.50%		
Call Valuation	1	\$140.00	40.00%	20.00%	20.000/	24.000/
Date (Year 2)	2	\$130.00	30.00%	7.50%	30.00%	24.00%
	3	\$110.00	10.00%	2.50%		
Final Valuation Date (Year 3)						
The Reference	Portfolio Re	eturn is em	al to or above th	a Call	Yes, on Call Valuati	on Date (Vear 2)
			on Date or on th		The Note Securi	
Valuation Date		an varaan	on Date of on the	C I IIIdi	automatically.	
Reference Por	tfolio Returi	n on Call Va	luation Date (Y	ear 2)	30.00%	
Fixed Return applicable to the given Call Valuation Date or Final Valuation Date					24.00%	
				-		
Reference Portfolio Return is equal to or above the Coupon Payment Threshold on the Coupon Payment Valuation Date (Year 1)					Yes	
Coupon Payment					\$4.00	
	tfolio Returi	ı is greater	than the Varial	ole Return	Yes	
Threshold						
					Participation Factor x [Reference Portfolio Return - Variable Return	
					Threshold	
Variable Return					10% x [30.00% - 24.00%]	
					0.60%	
					3.00	· <del>-</del>
Barrier breach	hed (Yes/No)				N/A	A
Maturity Redemption Payment			\$100 x [1 + Fixed Return + Variable Return]			
			\$100 x [1 + 24.00% + 0.60%]			
				\$124.60		
					Ψ121	
T ( I D	C A	100:	1 -		¢120	<u></u>

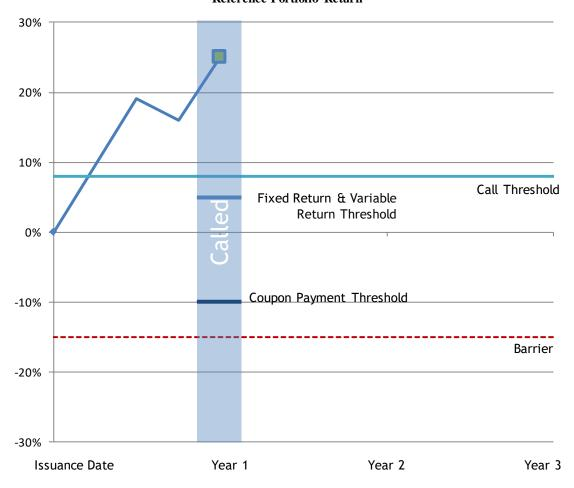
\$128.60

Total Payments for every \$100 invested



**Example 7:** The Reference Portfolio Return is higher than the Call Threshold on the Call Valuation Date (Year 1), the Note Securities are automatically called and the Reference Portfolio Return is higher than the Variable Return Threshold. The Reference Portfolio Return is higher than the Coupon Payment Threshold on the Coupon Payment Valuation Date.

Date	Reference Asset	Closing Level	Reference Asset Return	Weighted Reference Asset Return	Reference Portfolio Return	Fixed Return
Call Valuation	1	\$115.00	15.00%	7.50%		
Date (Year 1)	2	\$130.00	30.00%	7.50%	25.00%	6.00%
	3	\$140.00	40.00%	10.00%		
Call Valuation Date (Year 2)						
Final Valuation Date (Year 3)						
The Reference Threshold on a Valuation Date	at least one (	Yes, on Call Valuation Date (Year 1). The Note Securities are called automatically.				
Reference Por	rtfolio Returi	n on Call Va	aluation Date (Y	ear 1)	25.00%	
Fixed Return applicable to the given Call Valuation Date or Final Valuation Date					6.00%	
Reference Portfolio Return is equal to or above the Coupon Payment Threshold on the Coupon Payment Valuation Date (Year 1)				Yes		
Coupon Payment					\$4.00	
Reference Portfolio Return is greater than the Variable Return Threshold					Yes	
Variable Return					Participation Factor x [Reference Portfolio Return - Variable Return Threshold] 10% x [25.00% - 6.00%]	
				1.90%		
Barrier breac	hed (Yes/No)				N/A	A
					\$100 x [1 + Fixed R	Return + Variable
Maturity Rode	Maturity Redemption Payment			Return]		
waturny Recemption Fayment			$100 \times [1 + 6.00\% + 1.90\%]$			
					\$107	.90
Total Payment	ts for every \$	100 investe	d	_	\$111	.90



## **Extraordinary Events and Reimbursement Under Special Circumstances**

The Initial Level may be adjusted, the determination of the Closing Level on a Coupon Payment Valuation Date and the Final Level may be postponed, the Reference Asset may be changed and the Note Securities may be redeemed prior to the Maturity Date or a Call Date in certain circumstances. See "Description of the Note Securities – Extraordinary Events affecting Equity Linked Note Securities", "Description of the Note Securities – Extraordinary Events affecting Index Linked Note Securities", "Description of the Note Securities – Extraordinary Events affecting Index Linked Note Securities", "Description of the Note Securities – Extraordinary Events affecting Commodity Linked Note Securities" or "Description of the Note Securities – Reimbursement Under Special Circumstances and Payment", as applicable, in the Prospectus. The term "Valuation Date" contained in those sections of the Prospectus shall include a Call Valuation Date, a Coupon Payment Valuation Date and the Final Valuation Date, as applicable.

## **Payment of the Maturity Redemption Payment**

Subject to certain exceptions and unless otherwise provided in the applicable Pricing Supplement, the Bank will be required to make available to the Holders of record no later than 10:00 a.m. (Montreal time) on the Maturity Payment Date, funds in an amount sufficient to pay the Maturity Redemption Payment. Unless otherwise provided in the applicable Pricing Supplement, the Maturity Payment Date will be the Call Date or the Maturity Date, as the case may be. To the extent that the Call Valuation Date or the Final Valuation Date, as the case may be, is postponed as provided herein if such date is not a Trading Day for all Reference Assets in the Reference Portfolio and/or there is a Market Disruption Event on such date, up to a maximum of five Business Days in each case, the payment of the Maturity Redemption Payment will be postponed by an equivalent number of Business Days.

The Maturity Redemption Payment, or, as the case may be, the amount payable under a Reimbursement under Special Circumstances, will be paid either through CDS for Global Note Securities or through the Fundserv network for Uncertificated Note Securities as set forth under "Description of the Note Securities – Payments" in the Prospectus.

## **Payment of the Coupon Payments**

The Bank will be required to make available to the Holders of record of NBC Auto Callable Note Securities (Maturity-Monitored Barrier Plus) on the applicable Coupon Payment Dates, funds in an amount sufficient to pay the applicable Coupon Payment. Coupon Payment Dates and Coupon Payments will be specified in the applicable Pricing Supplement. To the extent that the Coupon Payment Valuation Date is postponed as provided herein if it is not a Trading Day for all Reference Assets in the Reference Portfolio and/or due to a Market Disruption Event, the payment of the applicable Coupon Payment will be postponed by an equivalent number of Business Days.

## **Early Redemption**

The Note Securities are not retractable at the option of the Holders prior to maturity.

The Note Securities are not redeemable by the Bank prior to the Maturity Date except on a Call Date and except for a Reimbursement Under Special Circumstances. See "Description of Note Securities – Reimbursement Under Special Circumstances and Payment" in the Prospectus.

#### Form of Note Securities

The Note Securities, as specified in the Pricing Supplement, shall be issued by the Bank either as (i) Global Note Securities or (ii) Uncertificated Note Securities.

In the case of Global Note Securities, a Global Note for the full amount of the issue of Note Securities will be issued by the Bank in registered form to CDS. Subject to limited exceptions, certificates evidencing the Note Securities will not be available to Holders and registration of ownership of the Note Securities will be made only through the book-

entry system of CDS. See "Description of the Note Securities – Form, Registration and Transfer of Note Securities" in the Prospectus.

In the case of Uncertificated Note Securities, the issue of Note Securities will not be represented by any certificates, global or otherwise. Instead, Uncertificated Note Securities will be registered in records maintained by or on behalf of the Bank in the names of registered holders. The terms and conditions of Uncertificated Note Securities will be set out in a document entitled "Terms and Conditions of Uncertificated Non Principal Protected Note Securities" a copy of which will be available on request from the Bank. See "Description of the Note Securities – Form, Registration and Transfer of Note Securities" in the Prospectus.

## **Credit Rating**

The Note Securities have not been rated by any rating agencies. The long-term senior debt obligations of the Bank that are not subject to Bail-In Conversion under the Bail-In Regulations (the "Long-Term Non Bail-inable Senior Debt") are, at the date of this Prospectus Supplement, rated AA (low) by DBRS, A by S&P, Aa3 by Moody's and AA- by Fitch. There can be no assurance that, if the Note Securities were specifically rated by these agencies, they would have the same ratings as the Long-Term Non Bail-inable Senior Debt of the Bank. A credit rating is not a recommendation to buy, sell or hold investments, and may be subject to revision or withdrawal at any time by the relevant rating agency.

## **Timely Information on the Note Securities**

The Bank will seek to make available at www.nbcstructuredsolutions.ca, certain information regarding the Note Securities, including the daily Reference Portfolio Return, the Call Threshold, the Variable Return Threshold, the Barrier (if any), the Buffer (if any), the Call Dates, the applicable early trading charge (if any), the total Coupon Payments made (if any) and the remaining Coupon Payments that may be payable during the term of the Note Securities and, if applicable, whether or not the Reference Portfolio Return has fallen below the Barrier. Moreover, the Bank will also endeavour to post the last available bid price on the preceding Business Day with adequate caution on the reliability and use of this information. The information made available at www.nbcstructuredsolutions.ca as aforementioned is provided for information purposes only and will not be incorporated by reference into this Prospectus Supplement or the Prospectus.

#### **FUNDSERV**

If specified in the applicable Pricing Supplement, Note Securities may be purchased using the order entry system of the Fundserv network. See "Fundserv" in the Prospectus. If applicable, the Fundserv network order code for the Note Securities will be specified in the applicable Pricing Supplement. Subscriptions will be received subject to rejection or allotment in whole or in part and the right is reserved to close the subscription books at any time without notice.

A purchaser of Note Securities using the Fundserv network, who delivers the purchase price for the Note Securities prior to the Issuance Date, will receive from the Bank interest on the funds so delivered in the form of additional Note Securities (or fractions thereof). The number of additional Note Security(ies) for a purchaser will be equal to the dollar amount of interest that would accrue on the funds delivered at a rate of 0.25% per annum from and including the first Business Day after such funds are received by National Bank Financial Inc. to but excluding the Issuance Date, divided by the purchase price of a Note Security (that is, the Principal Amount as specified in the applicable Pricing Supplement). For the avoidance of doubt, such interest will not be payable in cash. No interest will be paid on account of funds deposited through the use of the Fundserv network if subscriptions are rejected or not fully allotted. See the Prospectus for a description of the mechanics and restrictions involved in the use of the Fundserv network to facilitate order flow and payments for the Note Securities.

#### FEES AND EXPENSES

A selling commission may be payable from the gross proceeds of any offering of Note Securities to the Dealers for further payment to representatives, including representatives employed by the Dealers, whose clients purchase Note Securities. The amount of the selling commission will be specified in the applicable Pricing Supplement.

For greater certainty, the pricing of the Note Securities will factor in any selling commission paid to the Dealers and the Bank's cost of hedging its obligations under the Note Securities.

The Bank will pay to the Independent Dealers, out of its own funds, a one-time fee of a percentage of the Principal Amount of an offering of Note Securities for acting as independent dealers. The amount of such fee will be specified in the applicable Pricing Supplement.

Holders wishing to sell their Note Securities on the secondary market may be subject to an early trading charge as specified in the applicable Pricing Supplement. See "Secondary Market for the Note Securities" in this Prospectus Supplement and "Use of Proceeds and Hedging" in the Prospectus.

#### SECONDARY MARKET FOR THE NOTE SECURITIES

The Note Securities will not be listed on any securities exchange or quotation system. National Bank Financial Inc. intends to maintain until the Final Valuation Date (or until a Call Valuation Date, if the Note Securities are automatically called (i.e., redeemed) prior to the Maturity Date), under normal market conditions, a daily secondary market for the Note Securities. If the price or the level of a Reference Asset is not reported or published or, in an applicable case, if trading in a Reference Asset is disrupted or suspended, or if any other Market Disruption Event occurs, National Bank Financial Inc. will generally deem that normal market conditions do not exist.

National Bank Financial Inc. may, in its sole discretion, stop maintaining a market for the Note Securities at any time without any prior notice to Holders. There can be no assurance that a secondary market will develop or, if one develops, that it will be liquid.

In addition, any sale of Note Securities facilitated by National Bank Financial Inc. may be subject to an early trading charge, deductible from the sale proceeds of the Note Securities. Any such charge will be specified in the applicable Pricing Supplement. Holders should be aware that any valuation price for the Note Securities appearing in a Holder's periodic investment account statement, as well as any bid price quoted to the Holder to sell Note Securities, will be before the application of the applicable early trading charge. The early trading charges will apply even in respect of the sale of Note Securities purchased by Holders on the secondary market. For greater certainty, the Note Securities sold other than through the secondary market maintained by National Bank Financial Inc. will not be subject to such early trading charge. Global Note Securities may in certain circumstances be transferable through CDS participants. This will be the case in particular for Global Note Securities held by clients of the same brokerage firm.

The pricing of the Note Securities will factor in any selling commission described under "Fees and Expenses" and the Bank's cost of hedging its obligations under the Note Securities. As a result, assuming no change in market conditions and any other relevant factors highlighted herein that may affect the price of the Note Securities on the secondary market, the price on the secondary market will likely be lower than the original issue price when taking such fees and costs into consideration. This effect is expected to be greater if the Note Securities are sold earlier in the term of the Note Securities. It is expected that the early trading charge, if any, will correspond to such discount from the original issue price.

There will not be any secondary market for the Note Securities other than the market described above. Investors who cannot accept that the secondary market is limited in this way or who must have access to a secondary market at all times should not invest in the Note Securities. See "Secondary Market for the Note Securities" in the Prospectus and "Risk Factors – There is no assurance of a secondary market and any developing secondary market may be illiquid or offer prices which may be at discount from the Maturity Redemption Payment that would be payable if the Note Securities were maturing on such day".

Similar factors to those which may impact the value of zero coupon bonds and options will have an impact on the price of the Note Securities. Such factors include (i) the price or level of each of the Reference Assets; (ii) the volatility of each of the underlying interests (i.e. the Reference Assets); (iii) interest rates; (iv) the time remaining to the next Call Valuation Dates and the Final Valuation Date; (v) the dividends or distributions paid (on the Reference Assets or the constituents of the Reference Assets); and (vi) the Bank's credit rating. The effect of any one factor may be offset or magnified by the effect of another factor. See "Risk Factors – Investors must be comfortable with

the risk of loss assumed relative to the maturity payout and confident about the performance of the Reference Assets comprising the Reference Portfolio".

The table below serves to illustrate the impact of each factor generally on the Note Securities on the Issuance Date. Investors are cautioned that the information in the table is provided as of the Issuance Date and in respect of each factor taken separately, as with the passage of time, the effect of any one factor may be offset or magnified by the effect of another. Moreover, it is possible that under certain limited circumstances a particular factor may have the opposite effect with the passage of time.

Factors affecting the price of the Note Securities					
Change in Factor	Note Securities				
Increase in Reference Portfolio Return	1				
Increase in Reference Portfolio volatility	<b>↓</b>				
Increase in interest rates	<b>↓</b>				
Decrease in time remaining to Call Valuation Dates / Final Valuation Date	1				
Increase in Reference Portfolio dividend yield	<b>↓</b>				
Increase in Bank's credit rating	1				

#### PLAN OF DISTRIBUTION

The applicable Pricing Supplement will identify which Dealers will be involved in the distribution of the Note Securities and whether they are acting as agents, underwriters or principals.

If the applicable Pricing Supplement identifies the Dealers as agents, then such Dealers will be conditionally offering the Note Securities subject to prior sale on a best efforts basis, if, as and when issued by the Bank and accepted by the Dealers in accordance with the terms and conditions contained in the Dealer Agreement and subject to the approval of certain legal matters by Fasken Martineau DuMoulin LLP, on behalf of the Bank, and Torys LLP, on behalf of the Dealers. If the applicable Pricing Supplement identifies the Dealers as underwriters, then such Dealers will be purchasing the Note Securities as principals for resale to investors, and, as principals, will be conditionally offering the Note Securities, subject to prior sale if, as and when issued by the Bank and accepted by the Dealers in accordance with the conditions contained in the Dealer Agreement and subject to the approval of certain legal matters by Fasken Martineau DuMoulin LLP, on behalf of the Bank, and Torys LLP, on behalf of the Dealers.

National Bank Financial Inc. will perform due diligence in connection with the offering of the Note Securities and will participate in the structuring and pricing of such offering. In connection with such offering, no benefit will be received by National Bank Financial Inc. other than its portion of the selling commission, if any. The Independent Dealers will perform due diligence in connection with the offering of Note Securities but will not participate in the structuring or the pricing of such offering. The Bank will pay to the Independent Dealers out of its own funds a one-time fee for acting as independent dealers under the offering. See "Fees and Expenses".

#### RISK FACTORS

In addition to the risks described under "Risk Factors" in the Prospectus, including, without limitation, the sections therein entitled "Certain Risk Factors related to the Equity Linked Note Securities", "Certain Risk Factors related to the Fund Linked Note Securities", "Certain Risk Factors related to the Index Linked Note Securities" and "Certain Risk Factors related to the Commodity Linked Note Securities", as applicable, below are additional risks relating to an investment in the Note Securities. Purchasers are urged to read the following information about these risks, together with the other information in this Prospectus Supplement and the Prospectus, before investing in the Note

Securities. Holders who are not prepared to accept the risks described below and the risks described in the Prospectus should not invest in the Note Securities.

## The Note Securities are not suitable for all investors

An investor should reach a decision to invest in the Note Securities after carefully considering, in conjunction with his or her advisors, the suitability of the Note Securities in light of his or her investment objectives and the other information set out in the applicable Pricing Supplement, this Prospectus Supplement and in the Prospectus.

The Note Securities differ from conventional debt and fixed income investments in that they do not provide Holders with a guaranteed return or income stream prior to maturity and the repayment of their Principal Amount at maturity is not guaranteed (other than a minimum of 1% and, with respect to the NBC Auto Callable Note Securities (Buffered), the applicable Buffer amount if the Buffer is greater than 1%). The return on the Note Securities cannot be determined prior to maturity. The Note Securities will be called for redemption prior to the Maturity Date if the Reference Portfolio Return is equal to or higher than the Call Threshold on any of the pre-determined Call Valuation Dates. The Note Securities are not principal protected. Holders may suffer a loss on their investment as the Note Securities may return less than and possibly substantially less than the principal amount invested. There can be no assurance that the Note Securities will yield any positive return. Accordingly, the Note Securities are suitable for investors who can withstand a loss of substantially all of their investment. Moreover, the value of an investment in the Note Securities may diminish over time owing to inflation and other factors that adversely affect the present value of future payments. Accordingly, an investment in the Note Securities may result in a lower return when compared to other investment alternatives. The Note Securities are designed for investors who are prepared to hold the Note Securities until the Maturity Date and are prepared to assume risks with respect to a return tied to the Reference Portfolio Return (which is a price return). Prospective purchasers should take into account certain risks associated with an investment in the Note Securities which are described under "Risk Factors" in this Prospectus Supplement and under "Risk Factors" in the Prospectus, as well as any additional risks described in the applicable Pricing Supplement.

## The Note Securities are subject to an automatic call feature

The Note Securities are subject to an automatic call feature and will be automatically redeemed by the Bank prior to the Maturity Date if the Reference Portfolio Return is equal to or higher than the Call Threshold on any given Call Valuation Date. If called by the Bank, the difference between the Reference Portfolio Return on the Call Valuation Date and the Reference Portfolio Return on the Final Valuation Date (and, in the case of NBC Auto Callable Note Securities (Daily-Monitored Barrier), during the Barrier Measurement Period) may be significant. If the Note Securities are called by the Bank, Holders will not be entitled to receive any further consideration or payment than they would have otherwise been entitled to receive if the Note Securities had not been called by the Bank.

## An investment in the Note Securities may result in a loss

The Note Securities do not guarantee any return of your Principal Amount, as a result, you could lose up to 99% of your investment in the Note Securities, subject to the Buffer amount with respect to the NBC Auto Callable Note Securities (Buffered).

For NBC Auto Callable Note Securities (No Barrier), if the Note Securities are not automatically called on a Call Date and the Reference Portfolio Return is lower than the Call Threshold and negative on the Final Valuation Date, you will be entitled to a Maturity Redemption Payment that is less than the Principal Amount of the Note Securities. Accordingly, you may lose up to 99% of your investment in the Note Securities.

For NBC Auto Callable Note Securities (Maturity-Monitored Barrier), if the Note Securities are not automatically called on a Call Date and the Reference Portfolio Return is below the Barrier on the Final Valuation Date, you will be entitled to a Maturity Redemption Payment that is less than the Principal Amount of the Note Securities. Accordingly, you may lose up to 99% of your investment in the Note Securities.

For NBC Auto Callable Note Securities (Daily-Monitored Barrier), if the Note Securities are not automatically called on a Call Date and the Reference Portfolio Return is lower than the Call Threshold and negative on the Final Valuation Date and the Reference Portfolio Return falls below the Barrier on any day during the Barrier Measurement Period, you will be entitled to a Maturity Redemption Payment that is less than the Principal Amount of the Note Securities. Accordingly, you may lose up to 99% of your investment in the Note Securities.

For NBC Auto Callable Note Securities (Buffered), if the Note Securities are not automatically called on a Call Date and the Reference Portfolio Return is below the Barrier on the Final Valuation Date, you will be entitled to a Maturity Redemption Payment that is less than the Principal Amount of the Note Securities. Accordingly, you may lose up to 99% of your investment in the Note Securities, subject to the Buffer amount.

For NBC Auto Callable Note Securities (Geared Buffer), if the Note Securities are not automatically called on a Call Date and the Reference Portfolio Return is below the Barrier on the Final Valuation Date, you will be entitled to a Maturity Redemption Payment that is less than the Principal Amount of the Note Securities. Accordingly, you may lose up to 99% of your investment in the Note Securities.

For NBC Auto Callable Note Securities (Maturity-Monitored Barrier Plus), if the Note Securities are not automatically called on a Call Date and the Reference Portfolio Return is below the Barrier on the Final Valuation Date, you may be entitled to an amount which is less than your original principal investment over the term of the Note Securities. In addition, there is no assurance of receiving any Coupon Payments. Accordingly, you may lose up to 99% of your investment in the Note Securities.

# Coupon Payments may not be payable

For NBC Auto Callable Note Securities (Maturity-Monitored Barrier Plus), Coupon Payments, if any, are linked to the Reference Portfolio Return. No Coupon Payments will be paid on any Coupon Payment Date unless the Reference Portfolio Return is equal to or higher than the Coupon Payment Threshold on the applicable Coupon Payment Valuation Date.

Investors must be comfortable with the risk of loss assumed relative to the maturity payout and confident about the performance of the Reference Assets comprising the Reference Portfolio

By investing in the Note Securities, investors are assuming the risk of losing their investment in the Note Securities. Investors must be comfortable with the risk/reward offered by the Note Securities. Investors in the Note Securities will need to be confident about the prospects of the Reference Assets comprising the Reference Portfolio. Investors will need to carefully review and assess all relevant information about the Reference Assets comprising the Reference Portfolio and, as the case may be, the issuers of the Reference Assets, to determine the likelihood of the Reference Portfolio Return reaching or falling below the levels that will trigger a loss under the terms of the Note Securities. In this regard, factors impacting the price of the Reference Assets comprising the Reference Portfolio will be relevant, and investors should carefully review the risks and uncertainties identified by the issuers of the Reference Assets comprising the Reference Portfolio (and/or the issuers of assets comprising an index or fund constituting the Reference Assets) in their public disclosure. For example, where an issuer of an equity security that constitutes a Reference Asset of the Reference Portfolio faces the imminent resolution of a pending material but undetermined event (for example a material acquisition, material litigation or a material regulatory approval), the unfavourable resolution of such event may trigger an immediate and substantial decrease in the price of such security. Moreover, volatility (including market expectations of future volatility) in the price or level of the Reference Assets will be of utmost importance. Generally, the greater the volatility, the greater the chances that the Reference Portfolio Return will reach a level that may trigger a loss under the Note Securities. Volatility may be impacted by a number of factors, including actual or anticipated interrelated political, economic, financial and other factors that can affect the capital and financial markets generally and the markets on which the Reference Asset is (or the constituents thereof are) traded, and by various circumstances that can influence the value of a particular security or asset, including actual or anticipated issuer-specific events. Volatility may change unpredictably and in unforeseeable ways. Historical levels of volatility are not a guarantee of future levels.

An investor will not be entitled to the benefit of any changes in the Closing Level for any Reference Asset included in the Reference Portfolio prior to the Call Valuation Date or the Final Valuation Date

The Maturity Redemption Payment is linked to the value of the Reference Portfolio as of the applicable Call Valuation Date and Final Valuation Date. Except with respect to the NBC Auto Callable (Maturity-Monitored Barrier Plus), an investor will not be entitled to the benefit of any change in the Closing Level of any Reference Asset included in the Reference Portfolio during the term of the Note Securities prior to the applicable Call Valuation Date or the Final Valuation Date.

# The return on the Note Securities will not reflect the full performance of the Reference Portfolio that could be realized if investors held the Reference Assets directly

The return on the Note Securities will not reflect the return that could be realized if a Holder actually owned the Reference Assets included in the Reference Portfolio and held such investment for a similar period, since (i) any positive Reference Portfolio Return in excess of the Variable Return Threshold as calculated on either a Call Valuation Date or the Final Valuation Date will be multiplied by a Participation Factor which will result in a Holder receiving less than 100% of that excess amount, as the case may be and (ii) provided the Call Threshold is above 0%, the Maturity Redemption Payment will be equal to \$100 where the positive Reference Portfolio Return is lower than the Call Threshold, which will result in a Holder not receiving any return despite a positive Reference Portfolio Return. Therefore, the Maturity Redemption Payment payable on either the Call Date or on the Maturity Date may be less than the corresponding Reference Portfolio Return on the applicable Call Valuation Date or Final Valuation Date and the difference between such corresponding Reference Portfolio Return and such Maturity Redemption Payment may be significant.

Investors should understand that the Maturity Redemption Payment is calculated using the Reference Portfolio Return and that the Reference Portfolio Return is based on the price return of the Reference Assets and will not take into account dividends and/or distributions paid by the issuers or constituents of the Reference Assets.

In addition, if there is more than one Reference Asset in the Reference Portfolio, the Reference Asset Return of one or more Reference Assets could increase over the term of the Note Securities, but be offset by decreases in the Reference Asset Return of other Reference Assets. Moreover, if the Reference Asset Weight for each Reference Asset is not equal, the Reference Assets having greater Reference Asset Weights will have a greater impact on the Reference Portfolio Return, and therefore the Maturity Redemption Payment, than the Reference Assets having lower Reference Asset Weights.

# The market value of the Note Securities may decrease at an accelerated rate if and when the Reference Portfolio Return approaches and falls below the Barrier, if applicable

For NBC Auto Callable Note Securities (Maturity-Monitored Barrier) and NBC Auto Callable Note Securities (Maturity-Monitored Barrier Plus), when the Reference Portfolio Return on any day decreases to a return near the Barrier, the market value of the Note Securities may decrease at a greater rate than the market value of the Reference Portfolio to reflect the fact that you may receive a value that is less than the Principal Amount of each of your Note Securities on the Final Valuation Date. All other factors remaining constant, the longer the term of your Note Securities, the more likely it will be that the Reference Portfolio Return may fall to a level that is less than the Barrier on the Final Valuation Date.

For NBC Auto Callable Note Securities (Daily-Monitored Barrier), when the Reference Portfolio Return on any day decreases to a return near the Barrier, without having previously breached it (regardless of the fact of whether the Reference Portfolio Return is positive or negative on the Final Valuation Date), the market value of the Note Securities may decrease at a greater rate than the market value of the Reference Portfolio. If the Reference Portfolio Return falls to a level that is below the Barrier, the market value of the Note Securities will likely decrease, to reflect the fact that you may receive a value that is less than the Principal Amount of each of your Note Securities on the Final Valuation Date. All other factors remaining constant, the longer the term of your Note Securities, the more likely it will be that the Reference Portfolio Return may fall, on any day, to a level that is less than the Barrier.

The market value of the Note Securities may decrease at an accelerated rate if and when the Reference Portfolio Return approaches and falls below the Call Threshold

When the Reference Portfolio Return on any day decreases to a return near or below the Call Threshold, the market value of the Note Securities may decrease at a greater rate than the market value of the Reference Portfolio especially if near a Call Valuation Date or the Final Valuation Date. If the Reference Portfolio Return falls to a level that is near or below the Call Threshold, especially near a Call Valuation Date or the Final Valuation Date, the market value of the Note Securities will likely decrease to reflect the fact that the Note Securities may not be called, or mature, at a positive return.

There is no assurance of the existence of a secondary market and any developing secondary market may be illiquid or offer prices which may be at a discount from the Maturity Redemption Payment that would be payable if the Note Securities were maturing on such day

Investors should be willing to hold their Note Securities until the Maturity Date. There may be little or no secondary market for the Note Securities. The Note Securities will not be listed on any stock exchange. There is no assurance that a secondary market will develop.

Despite the fact that National Bank Financial Inc. intends to maintain a daily secondary market for the Note Securities, there can be no assurance that a secondary market will develop, and if one develops, it is not possible to predict how the Note Securities will trade in the secondary market or whether such market will be liquid. If the secondary market for the Note Securities is limited, there may be fewer buyers when an investor decides to sell his or her Note Securities prior to the Maturity Date, affecting the bid price that such a Holder will receive. Moreover, National Bank Financial Inc. reserves the right not to maintain such a secondary market in the future in its sole discretion, without providing prior notice to Holders. National Bank Financial Inc. is a wholly-owned subsidiary of the Bank. Under the Note Securities, the interests of the Holders and the Bank may be different. National Bank Financial Inc. will carry out its market making activities in good faith and in accordance with applicable regulations governing its business. Furthermore, the use of the Fundserv network to facilitate order flow and payments for Note Securities is not like standard over-the-counter markets for debt instruments maintained by registered dealers and carries certain restrictions, including selling procedures that require the initiation of an irrevocable sale order at a bid price that will not be known prior to placing such sale order. See "Fundserv – Sale of Note Securities using the Fundserv network" in the Prospectus.

The price at which a Holder will be able to sell the Note Securities prior to a Call Valuation Date or the Final Valuation Date may be at a discount, which could be substantial, from the Maturity Redemption Payment that would be payable if the Note Securities were callable or maturing on such day, based upon one or more factors. The value of the Note Securities in the secondary market will be affected by a number of complex and inter related factors, including supply and demand for the Note Securities; inventory positions with National Bank Financial Inc.; interest rates in the market; the time remaining to the maturity of the Note Securities; the creditworthiness of the Bank; economic, financial, political, regulatory, judicial or other events that affect the price or the level of the Reference Assets or factors that affect financial markets generally. The effect of any one factor may be offset or magnified by the effect of another factor.

Similar factors to those which may impact the value of zero coupon bonds and options will have an impact on the price of the Note Securities. Such factors include (i) the price or the level of each of the Reference Assets; (ii) the volatility of each of the underlying interests (i.e. the Reference Assets); (iii) interest rates; (iv) the time remaining to the Call Valuation Date and the Final Valuation Date; (v) the dividends paid (on the Reference Assets or the constituents of the Reference Assets); and (vi) the Bank's credit rating. The effect of any one factor may be offset or magnified by the effect of another factor.

While the Maturity Redemption Payment is based on the full Principal Amount of the Note Securities, the pricing of the Note Securities will factor in any selling commission described under "Fees and Expenses" and the Bank's cost of hedging its obligations under the Note Securities. As a result, assuming no change in market conditions and any other relevant factors highlighted herein that may affect the price on the secondary market, the price on the secondary market will likely be lower than the original issue price to take such fees and costs into consideration. This effect is expected to be greater if the Note Securities are sold earlier in the term of the Note Securities. It is expected that the early trading charge, if any, will correspond to such discount from the original issue price.

There will not be any secondary market for the Note Securities other than the market described above. Investors who cannot accept that the secondary market is limited in this way or who must have access to a secondary market at all times should not invest in the Note Securities.

#### CERTAIN CANADIAN FEDERAL INCOME TAX CONSIDERATIONS

In the opinion of Fasken Martineau DuMoulin LLP, counsel to the Bank, the following is a fair summary as of the date hereof of the principal Canadian federal income tax consequences generally applicable to an initial purchaser of the Note Securities offered pursuant to this Prospectus Supplement who is an individual (other than a trust), who acquires the Note Securities on the Issuance Date and who, at all applicable times, for purposes of the Act, is, or is deemed to be, a resident of Canada, deals at arm's length and is not affiliated with the Bank, and acquires and holds the Note Securities as capital property (a "Noteholder"). For greater certainty, this summary does not apply to a holder who acquires the Note Securities on the secondary market. Such holders should consult and rely on their own tax advisors as to the overall consequences of their acquisition, ownership and disposition of Note Securities having regard to their particular circumstances.

The Note Securities will generally be regarded as capital property of a Noteholder who acquires and holds the Note Securities as investments unless the Noteholder holds the Note Securities in the course of carrying on a business or has acquired the Note Securities in a transaction or series of transactions considered to be an adventure in the nature of trade. The determination of whether the Note Securities are held as capital property for the purposes of the Act will take into account, among other factors, whether the Note Securities are acquired with the intention or secondary intention of selling them prior to the Maturity Date. Certain Noteholders whose Note Securities might not otherwise qualify as capital property may, in certain circumstances, treat such Note Securities and all of the Noteholder's other Canadian securities as capital property by making an irrevocable election pursuant to subsection 39(4) of the Act.

This summary is based upon the current provisions of the Act and the regulations thereunder in force on the date hereof, all specific proposals to amend the Act or the regulations publicly announced by or on behalf of the federal Minister of Finance prior to the date hereof (the "Proposals") and counsel's understanding of certain published administrative policies and assessing practices of the Canada Revenue Agency ("CRA"). Except for the Proposals, this summary does not take into account or anticipate any changes (including retroactive changes) in the law or the administrative policies and assessing practices of the CRA, whether by judicial, regulatory, administrative or legislative action, nor does it take into account tax laws of any province or territory of Canada, or of any jurisdiction outside Canada. Provisions of provincial income tax legislation vary from province to province in Canada and may differ from federal income tax legislation.

This summary is of a general nature only and is not intended to constitute, nor should it be relied upon or construed as, tax advice to any particular Noteholder nor is it exhaustive of all possible Canadian federal income tax considerations. Noteholders should consult and rely on their own tax advisors as to the overall consequences of their acquisition, ownership and disposition of Note Securities having regard to their particular circumstances.

#### **Interest Prior to Issuance Date**

A Noteholder will be required to include in computing income for a taxation year any interest on the funds delivered prior to the Issuance Date received or receivable by such Noteholder in that taxation year (depending upon the method regularly followed by the Noteholder in computing income) except to the extent that such amount was included in the Noteholder's income for a preceding taxation year.

## **Coupon Payments**

A Noteholder will be required to include in computing his or her income for a taxation year the aggregate amount of any Coupon Payments received or that became receivable by a Noteholder in that taxation year, depending on the method regularly followed by the Noteholder in computing income under the Act, except to the extent that such amount has already been included in the Noteholder's income for that or a preceding taxation year.

#### **Accrual of Interest**

In certain circumstances, provisions of the Act can deem interest to accrue on a "prescribed debt obligation" (as defined for purposes of the Act), and counsels' understanding is that the CRA takes the administrative position that instruments similar to the Note Securities constitute "prescribed debt obligations". Nevertheless, based in part on an understanding of the CRA's current administrative policies and assessing practices, and except with respect to the transfer of Note Securities (discussed below under "Disposition of Note Securities Prior to Maturity"), no amount of interest should be deemed to accrue under these provisions and as a consequence, there should be no deemed accrual of interest on the Note Securities prior to the Maturity Redemption Payment or Actualized NAV becoming calculable.

## Payment at the Maturity Payment Date or Special Reimbursement Date

The amount of the excess of the Maturity Redemption Payment or the Actualized NAV, as the case may be, over the Principal Amount of a Note Security that is payable to a Noteholder, will generally be included in the Noteholder's income in the taxation year in which the Call Valuation Date, the Final Valuation Date or the Special Reimbursement Date of the Note Securities occurs except to the extent otherwise included in income for the taxation year or a preceding taxation year. On a disposition of a Note Security resulting from the payment by the Bank at maturity or on a redemption of the Note Security by or on behalf of the Bank at another date, as the case may be, a Noteholder will realize a capital loss to the extent that a payment received at such time is less than the Noteholder's adjusted cost base of the Note Security. The income tax considerations associated with the realization of a capital loss are described below.

## **Disposition of Note Securities Prior to Maturity**

Amounts received or deemed to be received by a Noteholder on an assignment or transfer of a Note Security (converted into Canadian dollars using the exchange rate prevailing at the time of the transfer, in the case of Note Securities denominated in a foreign currency) that exceed the outstanding principal amount of the Note Security (converted into Canadian dollars using the exchange rate prevailing at the time of the transfer, in the case of Note Securities denominated in a foreign currency), will be deemed to give rise to interest income to the extent of such excess and included in the income of the Noteholder except to the extent otherwise included in income for the taxation year or a preceding taxation year.

Such assignment or transfer of a Note Security may give rise to a capital loss or, because of foreign currency fluctuations (for Note Securities denominated in a foreign currency), a capital gain, to the extent that the price for which the Note Security was assigned or transferred is less than (or exceeds) the Noteholder's adjusted cost base of the Note Security. A Noteholder who disposes of a Note Security prior to maturity should consult the Noteholder's tax advisor with respect to his or her particular circumstances.

#### **Capital Gains and Losses**

One half of any capital gain realized will constitute a taxable capital gain that must be included in the calculations of the Noteholder's income. One half of any capital loss incurred will constitute an allowable capital loss that is deductible against taxable capital gains of the Noteholder, subject to and in accordance with the provisions of the Act.

Capital gains realized by an individual or certain trusts may give rise to alternative minimum tax under the Act.

# **Foreign Currency**

If the Note Securities are denominated in a currency other than Canadian dollars, except as set out under "Disposition of Note Securities Prior to Maturity" above, all amounts relating to the acquisition, holding or disposition of the Note Securities must be converted into Canadian dollars, for purposes of the Act, based on the relevant exchange rate determined in accordance with the detailed rules in the Act in that regard. A Noteholder may realize a capital gain or capital loss by virtue of exchange rate fluctuations if the Note Securities are denominated in

a currency other than Canadian dollars and any amounts required to be included in computing the Noteholder's income for a taxation year may also be affected by fluctuations in the relevant exchange rate.